Inland Waters & Catchment Ecology



Resistance and Resilience of Murray-Darling Basin Fishes to Drought Disturbance



Dale McNeil¹, Susan Gehrig¹ and Clayton Sharpe²

SARDI Publication No. F2009/000406-1 SARDI Research Report Series No. 602

> SARDI Aquatic Sciences PO Box 120 Henley Beach SA 5022

April 2013

Final Report to the Murray-Darling Basin Authority - Native Fish Strategy Project MD/1086 "Ecosystem Resilience and the Role of Refugia for Native Fish Communities & Populations"



Government of South Australia





Australian Government



Resistance and Resilience of Murray-Darling Basin Fishes to Drought Disturbance

Final Report to the Murray-Darling Basin Authority - Native Fish Strategy Project MD/1086 "Ecosystem Resilience and the Role of Refugia for Native Fish Communities & Populations"

Dale McNeil¹, Susan Gehrig¹ and Clayton Sharpe²

SARDI Publication No. F2009/000406-1 SARDI Research Report Series No. 602

April 2013

This Publication may be cited as:

McNeil, D. G., Gehrig, S. L. and Sharpe, C. P. (2013). Resistance and Resilience of Murray-Darling Basin Fishes to Drought Disturbance. Final Report to the Murray-Darling Basin Authority - Native Fish Strategy Project MD/1086 "Ecosystem Resilience and the Role of Refugia for Native Fish Communities & Populations". South Australian Research and Development Institute (Aquatic Sciences), Adelaide. SARDI Publication No. F2009/000406-1. SARDI Research Report Series No. 602. 143pp.

Front Cover Images – Lake Brewster in the Lower Lachlan River catchment, Murray-Darling Basin during extended period of zero inflows, 2007. Murray cod (*Maccullochella peelii peelii*), olive perchlet (*Ambassis agassizii*) and golden perch (*Macquaria ambigua*) from the, lower Lachlan River near Lake Brewster, 2007 (all images - Dale McNeil).

¹South Australian Research and Development Institute (Aquatic Sciences) 2 Hamra Ave, West Beach, SA 5024. ²Murray-Darling Freshwater Research Centre, Lower Basin Laboratory, Mildura, VIC.

South Australian Research and Development Institute

SARDI Aquatic Sciences 2 Hamra Avenue West Beach SA 5024

Telephone: (08) 8207 2400 Facsimile: (08) 8207 5406 http://www.sardi.sa.gov.au

DISCLAIMER

The authors warrant that they have taken all reasonable care in producing this report. The report has been through the SARDI internal review process, and has been formally approved for release by the Research Chief, Aquatic Sciences. Although all reasonable efforts have been made to ensure quality, SARDI does not warrant that the information in this report is free from errors or omissions. SARDI does not accept any liability for the contents of this report or for any consequences arising from its use or any reliance placed upon it. The SARDI Report Series is an Administrative Report Series which has not been reviewed outside the department and is not considered peer-reviewed literature. Material presented in these Administrative Reports may later be published in formal peer-reviewed scientific literature.

© 2013 SARDI & Murray-Darling Freshwater Research Centre

This work is copyright. Apart from any use as permitted under the *Copyright Act* 1968 (Cth), no part may be reproduced by any process, electronic or otherwise, without the specific written permission of the copyright owner. Neither may information be stored electronically in any form whatsoever without such permission.

Printed in Adelaide: April 2013

SARDI Publication No. F2009/000406-1 SARDI Research Report Series No. 602

Author(s):	Dale McNeil ¹ , Susan Gehrig ¹ and Clayton Sharpe ²
Reviewer(s):	Katherine Cheshire, Jason Nicol, John Koehn, Angela Arthington, Sam Lake and Peter Jackson and Rod Ward
Approved by:	Dr Jason Nicol Sub Program Leader – Plant Ecology
Signed:	Jum Minl
Date:	21 October 2011
Distribution:	Murray Darling Basin Authority, Murray-Darling Freshwater Research Centre, SAASC Library, University of Adelaide Library, Parliamentary Library, State Library and National Library
Circulation:	Public Domain

Table of Contents

List of Figuresv
List of Tablesvi
Acknowledgementsvii
Executive Summaryviii
1.0 Introduction and Background1
1.1 Drought and the Murray-Darling Basin1
1.2 Climate and the Murray-Darling Basin2
1.3 Report Aims and Scope2
2.0 The Impact of Drought on freshwater ecosystems in the MDB4
2.1 What is Drought?4
2.2 How does drought impact aquatic habitats?5
3.0 How are Aquatic Biota Impacted by Drought?11
3.1 Resistance Factors11
3.2 The Role of Drought Refugia24
3.3 Deteriorating refugia condition under drought30
4.0 Resilience of fishes under drought disturbance
4.1 Pre drought condition and anthropogenic impacts
4.2 Within-drought resilience factors34
4.3 Post drought resilience factors36
5.0 Conceptualising resilience to drought disturbance
6.0 Qualifying drought responses in MDB fishes45
6.1 Functional Response Groups and Guilds45
6.2 Drought response groups for fishes of the MDB47
7.0 Assessing Drought Factors and Response Groups54
7.1 Analytical Methodology54
7.2 Results and Discussion55
8.0 General Conclusions61
9.0 Species Information Tables64
10.0 Appendices
11.0 References

List of Figures

Figure 1. Seasonal drought disturbance increases throughout each dry season under the normal range of climatic variability, alleviated to varying degrees by intermittent wet seasons. Under supraseasonal drought (red line), seasonal drought impacts become cumulative, with increasing impacts over time......7 Figure 2. Conceptual framework outlining resistance and resilience factors through a seasonal drought period. A supra seasonal drought would string a series of these seasonal drought periods together with new starting points and accumulating impacts (greatly reducing potential) by the second wet season......41 Figure 3. Conceptual diagram outlining the responses of fish assemblages through consecutive dry and wet seasons, including drought and non-drought sequences. Conn. = hydrological connectivity Figure 4. Preliminary plot analysis of total resistance versus total resilience for each of the 30 Murray-Darling Basin fish species. Scores were determined (where sufficient data existed) based on the sum total of individual resistance and resilience traits. Species identification follows: BG=barred galaxias, 2BF= two spined blackfish, RT=rainbow trout, RBF=river blackfish, MP=Macquarie perch, MG=Mountain galaxias, TC=trout cod, OP=olive perchlet, MHH=Murray hardyhead, SPP=southern pygmy perch, YPP= Yarra pygmy perch, CJ=Common galaxias (or common jollytail), PSG = purple-spotted gudgeon, Co = congolli, DFG = dwarf flathead gudgeon, Cat = freshwater catfish, SP=silver perch, RF=redfin perch, WL=oriental weatherloach, MC=Murray cod, Sm=Australian smelt, GP=golden perch, CG=carp gudgeon complex, BB=bony bream, Crp=common carp, FG=flat-headed gudgeon, SpP=spangled perch, GF=goldfish and Gam= gambusia (or mosquitofish)......53

Figure 6. Principal Components Analysis plot showing the distribution of fish species' drought factor scores (total scores for resistance/resilience traits and ecological characteristics) along axes

List of Tables

Table 1. Summary of the characterised refuge types based on Robson et al. 2008 (and references Table 2. Common fish species of the Murray-Darling Basin (from Lintermans 2007). Conservation listings are: C = common; L = listed as state or federal conservation concern (vulnerable and higher), prior to 2006; R = recently identified as a conservation concern at IUCN workshop Table 3. Scores for resistance and resilience factors (based on species traits and ecological Table 4. PERMANOVA results for drought response groups (DRGs). Statistically significant effects (α =0.05) in bold type. Pair-wise comparisons for significant interaction effect F^{\pm} permutational F Table 5. Species' life history traits, tolerance thresholds and threats information for native and exotic species common to the Murray-Darling Basin (MDB). Tolerance data is relevant to adult fish only (i.e. excludes: eggs, larvae and juvenile data). Unless otherwise stated, blank spaces represent information either not known or not applicable. All relevant reference number and details

Acknowledgements

This report was funded under the Murray Darling Basin Native Fish Strategy Project MD/1086 "Ecosystem Resilience and the Role of Refugia for Native Fish Communities and Populations". The authors would like to thank the greater project team and steering committee for input into various aspects of developing the conceptual framework and general approach to assessing resilience potential. This includes Angela Arthington, Sam Lake, John Koehn, Peter Jackson, Nick Bond, Paul Reich, Stephen Balcombe, John Marshall, Jaye Lobegieger, Charles Todd, and Changhao Jin.

We would like to thank Janet Pritchard from the MDBA for managing the project for the Native Fish Strategy and A/Prof. Amanda Rosenberger, from the University of Alaska provided comments on earlier drafts and conceptual models. Many thanks to Dr Katherine Cheshire, Professor Angela Arthington, Dr Jason Nicol, Professor Sam Lake, Dr John Koehn, Dr. Peter Jackson, Dr Janet Pritchard and Rod Ward (SARDI) for providing comments on various drafts. Qifeng Ye from SARDI (Aquatic Sciences) provided project management. Thanks to Annie Sterns for assistance with the final report formatting and production. No fish were harmed during the course of this study.

Executive Summary

This report summarises a review of published and government literature relating to the impacts of drought on freshwater ecosystems, and specifically upon fish species and assemblages in Australia's Murray-Darling Basin (MDB). The responses of aquatic ecosystems and native fishes to drought impacts are addressed and utilised for the development of conceptual frameworks to enhance understanding of *resistance* and *resilience* of fish population in the MDB. The framework uses a seasonal string approach to conceptualise how drought disturbances of varying intensity, and protracted climate change, impinge on native fish populations and assemblages over successive seasons. Empirical data may then be applied to this framework to identify: drought resistance/resilience attributes and thresholds of native fishes, potential species losses, changes to fish assemblages and populations susceptibilities under a range of climate change and/or drought scenarios.

The fundamental aim of the conceptual model was to evaluate the transition (possible success and/or failure) of a species in response to various drought scenarios. Success (or failure) was found to be dependent upon a number of species-specific life history traits, environmental tolerances and ecological characteristics that related to a species' resistance or resilience. Thus, a number of resistance and resilience factors were identified that notably influenced the transition of a particular species through drought. Resistance and resilience factors were then scored for 30 native and exotic MDB fish species; for which sufficient data and expert knowledge was available regarding life history traits and ecological characteristics.

Drought resistance and resilience factors were further analysed to determine whether specific guilds (or groups) of fishes exist that possess similarities in their responses and tolerances to drought impacts. A positive linear relationship between drought resistance and resilience factors was found; where particular species were distributed along a gradient of strongly resistant/strongly resilient to poorly resistant/poorly resilient. A small group of species were of particular interest, showing moderate resistance, but relatively low resilience scores. Further analysis showed that this group contained the majority of conservation dependent species and species that have presently become of conservation concern, following the recent drought.

Multivariate analysis identified three separate Drought Response Groups (DRGs). Fish species were grouped as a result of shared resistance and resilience traits; thus each DRG was stastically differentiated from the other. In lieu of existing literature and expert opinion, and based upon the resistance and resilience traits and ecological characteristics identified, these three DRGs were differentiated into: DRG 1, which consisted of all of the conservation dependent species and species of recent conservation concern (except for the long-lived Murray cod and silver perch); DRG2, which contained either large-bodied or long-lived species and DRG3, which consisted of a group of common and widespread native and exotic species.

In particular, three key resistance/resilience factors characterised DRG1; namely poor dispersal ability, limited distribution and high patchiness within the natural range. These traits were significant in differentiating the threatened DRG 1 group from the other DRGs, which suggests that large spatial scale population structure, associated with an inability to rapidly recolonise following drought (or other disturbances) are likely to be key factors threatening the resilience of this vulnerable group to drought within the MDB. As such, this report recommends that management attention be focused upon the restoration of large spatial scale population processes for native fish within DGR1, in order to mitigate the impacts of drought disturbances upon the long term viability of populations. Importantly, it is highlighted that management investment during non-drought periods is likely to be the most effective approach to ensure the survival of threatened native fish populations during future drought disturbances in the MDB.

1.0 Introduction and Background

1.1 Drought and the Murray-Darling Basin

In the recent decade, spanning 1996 to 2010, the Murray-Darling Basin (MDB) experienced drought conditions (Murphy and Timbal 2008; Ummenhofer *et al.* 2009) of such duration and intensity it was referred to as a 'mega-drought' (Lake *et al.* 2008). Within this decade, mean annual rainfall and run-off were approximately 16 and 39% lower respectively, than the long-term average from 1895 to 2006 (Murphy and Timbal 2008; Potter *et al.* 2008). The unprecedented reductions in run-off appeared to be a combination of factors relating to low annual rainfall, increased temperatures, increased potential evaporation, decreased autumn and winter rainfall (in a region with largely winter-dominated runoff) and decreased inter-annual variability of rainfall (Potter *et al.* 2008).

While detectable in the north-east region, lower rainfall and runoff averages were mainly concentrated in the southern most regions of the MDB. In particular, parts of South Australia and Victoria that usually experience a winter rainfall peak (May to October) (Timbal and Jones 2007) experienced extended drought conditions. While such a 'big dry' has been recorded once before in the 20th century (i.e. 1936–1945; see Potter and Chiew 2009), drought conditions of the recent decade were exacerbated by elevated average daily temperatures (Murphy and Timbal 2008).

Recent drought conditions noticeably impacted MDB water resources. In general, inflows to the River Murray system over the 1996-2007 decade were approximately 42% below average; an amount approximate to inflows recorded during earlier extended droughts in the 1900's and 1940's (CSIRO 2010). Due to the combination of ongoing drought and current anthropogenic demands for water resources, it is predicted that it will take a number of years before inflows and water storages return to pre drought levels, even with a return to average rainfall (Lintermans and Cottingham 2007).

The impacts of drought have been further exacerbated by the high level of water resource use in the MDB and associated impacts of river regulation. Since European settlement, modifications of the natural hydrological regime have become dominated by very low flows (< 5000 GL per annum), and occasional high flows (>25000 GL per annum) and mid-range flows have noticeably decreased with a near elimination of natural spring floods (Maheshwari *et al.* 1995). The result is unnatural water regimes that lead to un-seasonal inundation of floodplains and a reduction in flooding (Norris *et al.* 2001, McMahon and Finlayson 2003), all of which have been linked to a decline in the abundance and distribution of many native fishes (Gehrke *et al.* 1995; Humphries *et al.* 2002). The large number and close proximity of regulating structures throughout the Basin, (especially along the lower Murray River, downstream of the Darling junction) leads to a series of

weir pools with relatively constant water levels that never dry out (Maheshwari et al. 1995).

1.2 Climate and the Murray-Darling Basin

In considering the impacts of drought, it is important to note that climatic conditions vary substantially across the MDB; the western plains are semi-arid to arid, while the southeast is temperate. Indeed, 86% of the Basin's land area is situated in semi-arid to arid landscapes, where rainfall is low (~240 mm per annum) and highly variable (Walker *et al.* 1995). Nearly 50% of the annual average inflow of the river system is contributed by merely 11% of the catchment area; the upland regions of NSW and Victoria for the Murray River and the monsoon-influenced headwater tributaries for the Darling River (Walker *et al.* 1995; Crabb 1997). The allogenic nature of inflows and the predominance of arid and semi-arid conditions suit classification of both the Murray and Darling as dryland rivers (Walker *et al.* 1995; Kingsford 2006).

The long term average annual rainfall across the MDB is ~440 mm, and is conspicuously variable on a year-to-year basis. This inter-annual variability is largely thought to be due to the Pacific Ocean and the impact of the El Nino Southern oscillation (ENSO) on southeastern Australia (see Bureau of Meteorology). Yet the periodic extended dry spells across the MDB may be primarily driven by Indian Ocean Dipole (IOD), especially in the southeastern regions (Ummenhofer *et al.* 2009). As a result of these marked differences in temperature, rainfall and evaporation across the basin, flow in the MDB river system is noticeably more variable than most of the world's major river systems (Puckridge *et al.* 1998). Furthermore, area-averaged total rainfall in some regions has decreased since pre-European times, with a 5.2% drop in rainfall in Queensland and a 2.5% drop in New South Wales and Victoria (Syktus *et al.* 2007).

Thus, large differences in temperature, rainfall and evaporation occur on a seasonal, annual and/or year-to-year basis. At local scales, these climatic differences may be even more distinct and may become more variable under changing climatic conditions.

1.3 Report Aims and Scope

In response to the increasing desiccation of aquatic habitat (through the combined impacts of water resource management, drought and climate change) the Murray-Darling Basin Commission (MDBC) under the Native Fish Strategy (NFS) convened a "Drought Expert Panel" to consider in detail the management of native fishes during drought. Water and natural resource managers were asked to begin the process of identifying, categorising, and protecting drought refugia for fishes, particularly those refugia with substantial depth and volume (including weir pools), high fish diversity, or those containing populations of threatened species (Lintermans and Cottingham 2007). A key objective of the Native Fish Strategy (MDBC 2003) in response to the recent drought is to ensure an adequate network of drought refugia to maintain native fish populations and provide

a fighting chance for survival, if not recovery.

The ability for native fishes to deal with drought disturbance is critical in determining the eventual impacts that drought will have on native fish populations in the MDB. It is acknowledged that not only are fish physically required to tolerate the impacts associated with drought (termed *resistance*) but that fishes must also be able to respond and recover following drought and maintain *resilient* populations that are able to recover once the pressures of drought have eased. Maintaining resilience is a complex issue and one which has not been closely investigated regarding drought and Australian freshwater fish species. A key focus of the current report is therefore to explore the mechanisms through which native fish are able to tolerate drought conditions and build resilient populations that can allow viable fish populations to persist in the face of regular drought disturbances. As an excellent surrogate of overall river health, this study of drought and native fish can infer broader ecological impacts across aquatic systems and biota in the MDB.

To address these issues, the MDBC (now the Murray Darling Basin Authority - MDBA) have commissioned two separate projects. The first of these, MD1087: 'The Protection of Drought Refugia for Native Fish in the Murray-Darling Basin' aims to establish clear criteria for characterising drought refugia, including their spatial distribution and key threats to their long-term viability, complemented by a framework for protecting and managing critical refugia during recent and future drought conditions. The second, MD1086: 'Ecosystem Resilience and Importance of Refugia for Native Fish Communities and Populations' aims to improve our understanding of how fish populations and species respond to and recover from drought. Hence, this review is the first phase of the ecosystem resilience project, providing an analysis of current literature surrounding the concept of ecosystem resilience and the importance of refugia for native fish communities and/or populations, with particular emphasis on the MDB, Australia.

This review addresses 6 primary themes:

- 1) review the impacts of drought on freshwater systems and, in particular, fish assemblages in the MDB
- 2) summarise the environmental conditions and processes operating within drought refugia,
- 3) the synthesis of current life history and tolerance threshold data of MDB fish species,
- the development of Conceptual frameworks for modelling drought impacts and responses of native fish,
- 5) the determination of possible response guilds (i.e. functional groups) of MDB fish species to within drought refugia conditions and/or processes.
- 6) the identification of key factors important to drought susceptibility in MDB fishes.

2.0 The Impact of Drought on freshwater ecosystems in the MDB

2.1 What is Drought?

Drought is generally viewed as a disturbance causing primary resource limitation (i.e. decreased water availability), which in turn disrupts key ecological processes; with the potential to affect aquatic biota in a number of direct and indirect, complex ways (Lake 2003). Response to drought by aquatic biota will vary, as it depends on individual resistances and/or life stages (Geissler and Gzik 2008; Magoulick and Kobza 2003; Marques *et al.* 2007; Matthews and Marsh-Matthews 2003) and the influence of drought components such as timing, frequency, duration and magnitude (Wood and Pfitzer 1960).

In freshwater systems where seasonal drought is a predictable occurrence, the associated biota are often well-adapted; however if these systems are subjected to extended periods of drought (i.e. spanning decades to centuries) there may be losses, if not local extinctions (Boulton 2003; Magalhaes *et al.* 2007). This may be particularly so for species already approaching their resistance threshold limits because of other compounding impacts such as habitat loss, water abstraction, river regulation, damming, pollution and the spread of exotic species (Collares-Pereira *et al.* 2000; Cowx and de Jong 2004). Thus there is potential for ongoing droughts to reduce and simplify fish assemblages, which could have serious implications for fish conservation (Magalhaes *et al.* 2002; Magalhaes *et al.* 2007).

Nevertheless it is possible for ecosystems to recover once a drought has lifted (Caruso 2002), but at present there is a paucity of data relating to the resilience of ecosystems during drought, and in particular whether an adequate network of drought refugia (e.g. flowing perennial river reaches, deep waterholes) remain to preserve native fish species/populations in the MDB (Magalhaes *et al.* 2007). Additionally, there is limited data on the responses of fish assemblages to drought and the use of drought refugia (Arthington *et al.* 2003; Closs and Lake 1995; Humphries and Baldwin 2003; King *et al.* 2003).

Drought needs to be understood within the bounds of the natural climatic variability in a region, and therefore presents a challenge to biologists. Like all disturbances, drought can vary in intensity, magnitude, duration and extent (Boulton 2003; Lake 2003; Poff 1997; Sparks *et al.* 1990). The American meteorological Society defines '*meteorological drought*' as the occurrence of 'low' rainfall that lasts 'months to years' (Gawne and Gigney 2008); whereas the Encyclopaedia of Climate and Weather (1996) defines meteorological drought as "...*an extended period – a season, a year or several years – of deficient rainfall relative to the statistical multi-year mean for a region*" (cited in Lake *et al.* 2008). These definitions are temporally vague, occurring over months to years and relative to 'normal or mean' conditions over some undetermined timeframe.

Other definitions relate to the impact of meteorological drought on human society such as 'agricultural drought' or 'socio-economic drought' or impacts on aquatic systems – i.e., 'hydrological drought' (Gawne and Gigney 2008). In particular, hydrological droughts are characterised by the reduction in lake storage, lowering of groundwater levels and decrease of streamflow discharge, which may occur over one year or over several consecutive years, and often affect large areas (Smakhtin 2001). Definitions relating to meteorological and hydrological drought are the most useful for applying to ecological systems, since they acknowledge periods of exceptionally low rainfall, and subsequent reductions in volumes of freshwater available to aquatic systems.

The distinction between 'seasonal' and 'supra seasonal' drought has been used to distinguish between two key aspects of climatic drying (Lake 2003; Lake *et al.* 2008; McNeil 2004). Seasonal drought describes the extended periods of low rainfall and water resource scarcity that occur seasonally as part of annual climatic cycles. Supra seasonal drought describes longer-term expressions of climatic dryness that may last many years or decades, resulting in consecutive seasons of reduced rainfall and water resource availability (Gawne and Gigney 2008; Lake 2003). These supra seasonal droughts are driven by large scale global weather events (Timbal and Jones 2008) and are relatively unpredictable in terms of duration, spatial extent, severity or intensity (Boulton 2003; Humphries and Baldwin 2003; Sparks *et al.* 1990).

Supra seasonal drought can extend over large time-frames - the current 'millennium' drought in south eastern Australia has persisted, so far, for twelve years, prompting the additional classification of '*megadrought*' to capture the most severe and extended drought periods (Lake *et al.* 2008b). While this distinction is useful, the two are intrinsically linked. Supra seasonal drought operates through the lens of seasonal drought; with longer term climatic dryness resulting in extended and more severe periods of seasonal drought. This reduces the effectiveness of intermittent wet seasons to normally 'break' seasonal drought periods through the provision of increased flows and floods (Gawne and Gigney 2008; Timbal and Jones 2008). In this way, supra seasonal drought can be viewed as a period where the magnitude, extent and severity of dry seasons are increased, while the magnitude and extent of wet seasons are greatly reduced.

2.2 How does drought impact aquatic habitats?

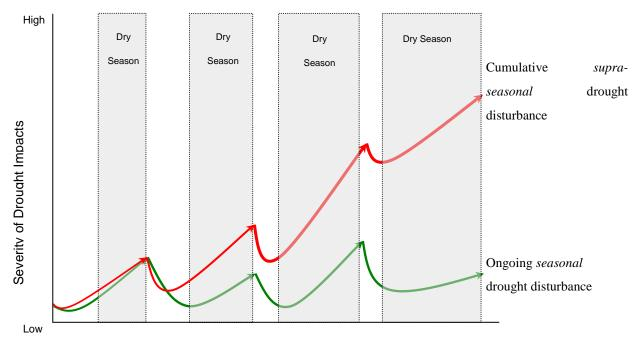
Just as hydrological drought is essentially an expression of meteorological drought; reduced river flows and groundwater recharge are expressions of reduced rainfall. By their nature, the function of most freshwater ecosystems in the MDB is dependent on precipitation, which, in turn, can feed ground and surface water systems (Gawne and Gigney 2008). In the early phases of drought, the associated lack of rainfall will reduce soil moisture, surface-water inputs and run-off. Furthermore, groundwater recharge will influence both groundwater and rainfall driven aquatic systems across a number of spatial and temporal scales (Bond *et al.* 2008; Dahm *et al.* 2003; Jones *et al.* 2002;

Lake 2003; Matthews and Marsh-Matthews 2003).

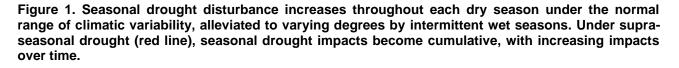
Australia's inland river systems are among the most hydrologically variable in the world, with large extremes of flood and drought regular features of riverine hydrographs (Walker *et al.* 1995; Puckridge *et al.* 1998; Puckridge *et al.* 2000). Under normal climatic regimes, intermittent streams and isolated floodplain habitats and wetlands are frequently subject to seasonal droughts during the dry season (Arthington *et al.* 2005; McNeil 2004; Perry and Bond 2009). When aquatic habitats begin to desiccate, those that are shallow or have porous substrate will dry, leaving only deeper, retentive or spring-fed pools, which themselves will begin to contract and desiccate under evaporation. The result is that habitats in these systems exist across a gradient of environmental severity, with the most impacted habitats desiccating completely and the least impacted maintaining intact aquatic communities, even after long hot summers (Closs *et al.* 2006; McNeil 2004; Ostrand and Wilde 2001; Sparks *et al.* 1990; Wiens 1977). Although seasonal drought disturbance is often viewed as somewhat predictable, it is rarely consistent on an inter-annual basis, because of the overriding and somewhat chaotic influence of large-scale climatic variability (Thoms *et al.* 1999).

Under supra-seasonal drought, the influence of the drying season gains ascendancy over that of the intermittent ("wet") season, resulting in an increased scarcity of fresh water in the landscape, particularly at the end of the dry season. While seasonal drought is seen as a *press* type disturbance, supra seasonal drought creates a *ramp* type disturbance; gradually increasing in severity over an extended period (Lake 2003) (Figure 1). Under these conditions, even perennial and regulated permanent systems suffer reduced flows that can lead to the formation of isolated pools within normally very hydrological stable waterways (Metzling *et al.* 1995), and stranded water bodies may disappear completely (Boulton 2003; Lake 2003).

Under the recent millennium mega-drought (Lake *et al.* 2008), even the largest wetland systems in the MDB (e.g. Lake Alexandrina and Lake Albert), are under significant threat of drying beyond habitability (Bice 2008; Bice and Ye 2009). Similarly, groundwater levels may deplete to such an extent that base-flows to groundwater dependent systems cease altogether. These impacts potentially threaten normally dependable upland waterways and exacerbate low inflows to downstream reaches (Van Lanen and Peters 2000).



Time



Under these conditions, a key process of increasing drought is the progressive disconnection between remnant waterbodies, both longitudinally within river channels, tributaries and distributaries, and laterally across riverine, floodplain and wetland habitats (Bond *et al.* 2008; Gawne and Gigney 2008). This process of spatial disconnection is incredibly important, especially following drought when pathways must be re-instated to reconnect fish populations. In a highly fragmented landscape such as the MDB, reconnection may be extremely complicated.

As isolated waterbodies continue to dry, *in situ* physical changes take place. These include a reduction in a) water depth and surface area, and b) the availability, complexity and variety of structural habitat (i.e. as water levels recedes below littoral vegetation, woody structures and shallow benches) (Arthington *et al.* 2005; Balcombe and Closs 2004; Closs *et al.* 2006; McNeil 2004). Depending on the type of water body affected, the nature and magnitude of drought impacts on water quality is expected to vary (Wood and Pfitzer 1960).

Reduced water inputs and increased evaporation under drought conditions lead to a number of changes in the physicochemical nature of those habitats, including water quality (Closs *et al.* 2006; Kodric-Brown and Brown 1993; McMaster and Bond 2008; McNeil and Closs 2007; Ostrand and Wilde 2001; Wallace *et al.* 2008; Winemiller *et al.* 2000). Drying is often linked with dramatic increases in water temperatures and increased incidence of thermal stratification in systems that

are otherwise well-mixed (e.g. isolated pools in lotic systems (Bormans and Webster 1997)). Changes in the thermal environment are often accompanied by dramatic decreases in dissolved oxygen (DO) (McNeil and Closs 2007; Wallace *et al.* 2008), combined with increased salinity (Lake 2003), organic load (McMaster and Bond 2008), and concentrations of the chemical by-products associated with algal activity and organic matter decomposition. Dissolved oxygen and salts can also stratify, further reducing the volume of aquatic habitat for all but the most exceptionally tolerant biota, within already shrinking waterbodies (Bormans and Webster 1997; Maier *et al.* 2001; Wallace *et al.* 2008).

Organic inputs to streams are typically seasonal and benign in nature (Barlocher and Graca 2002; Boulton 1991; Gasith and Resh 1999) and may be crucial components of overall ecosystem productivity (Vannote *et al.* 1980). However, during severe drought conditions, organic loads can increase dramatically as a result of leaf abscission from stressed and/or dying vegetation (Escudero *et al.* 2008; Williams and Ehleringer 2000), a problem exacerbated by a lack of flushing flows to export this material.

Decomposition of this material not only further reduces oxygen levels to the point of hypoxia (Towns 1985), but also results in the leaching of toxic compounds to the water (e.g. polyphenolic compounds found in *Eucalyptus* spp. leaves). These toxins are associated with 'blackwater' episodes which may cause fish kills (Boulton and Lake 1992; McMaster and Bond 2008, Gehrke *et al.* 1993; Townsend and Edwards 2003). By-products from anaerobic respiration (e.g. ammonium and sulphide), which may become increasingly concentrated as the water volume in remnant waterbodies shrinks, may also exacerbate these kills (Rodrigues *et al.* 2007).

With the majority of the MDB under heavy flow regulation and/or subject to the impacts of agriculture and/or urban development, the natural relationship between drought impacts and the response of aquatic systems are further complicated by anthropogenic changes to the pattern of flow, the nature of connectivity and the position of permanent water across the landscape.

Unregulated reaches, such as smaller or upper altitude streams/tributaries of major rivers, are still subject to more natural patterns of precipitation driven flow. However, the construction of instream barriers, changes to land use and abstraction of flows for agricultural and other human uses, mean that flow rates are generally lower than historically, with flashier catchment runoff patterns, (sharper hydrographs, shorter flow duration) and large volumes of flow captured in upper catchment dams, especially during lower flows (Teoh 2002, Heneker 2003).

Collectively, anthropogenic impacts on unregulated streams reduce flow duration and remove large volumes of flow from medium to low flow events, leading to longer cease to flow periods. The presence of dams and instream-weirs leads to habitat fragmentation and can impact on the ability of biota to move between reaches and recolonise periodically dry or impacted reaches (Mackay

2007).

Flow regimes of regulated streams and rivers in the MDB now differ considerably from historical natural regimes; with an overall reduction in flow volumes and peak flows occurring in summer (to meet irrigation demands) (Gehrke and Harris 1999). Overall, regulated reaches are now far more stable through time; where for some reaches water levels are almost static across time, regardless of natural climatic patterns. In particular, the lower River Murray downstream of Mildura is often considered a series of stable weir pools that exist in a state of 'anti drought' (Norris *et al.* 2001). More specifically, high water levels are maintained for far longer periods than they would have been historically.

Regulated reaches characteristically have unseasonal flow regimes and higher levels of permanency than historically; although the habitat value of these permanent waterbodies is likely to be far lower than under previous hydrological diversity. The increased stability in these systems leads to a far lower incidence of floodplain inundation and filling of off-channel wetlands and lakes, with many off channel habitats independently regulated by individual control structures (Smith and Fleer 2007).

Under drought conditions, the importance of regulated waterbodies, including weirpools, dams and river reaches, is likely to increase significantly due to their comparatively high degree of permanence. Research has barely focused on the role, or relative habitat quality of weir pools compared to natural habitats. However, the benefit of such habitats is conveyed through those species that are well adapted to the stable, low flow conditions that prevail in these man-made systems. As drought progresses, the implementation of irrigation and water resource restrictions can lead to the reduction of inflows into these reaches, subsequent declines in water level and water quality and further reductions to flow levels.

The impact of drought on regulated reaches is therefore complex, and likely to vary considerably across sites and systems. For example, the Wimmera River has become highly desiccated despite regulation. Similarly, the River Murray (below Lock 1) and the Lower Lakes/Coorong region have also become desiccated, while upstream reaches enjoy relatively stable water levels as a result of water pooled behind weir structures (albeit without floodplain and wetland connectivity).

Alternatively, anabranch systems such as the Wakool and Edward rivers have dried as a result of diversions of available water to the Murray River main channel (following the postponement of irrigation allowances that normally drive flow management into those systems). It is anticipated that monitoring and research programs conducted through the recent drought will significantly add to our understanding of the way regulated systems respond to drought. Hence, attention should focus on project outcomes that specifically collate and describe the responses of variously managed systems to drought impacts.

In addition to the natural cyclical nature of climate in the MDB, broad scale climate changes may lead to a *phase shift* where climatic conditions are reset at some different levels to recent historical records (Murphy and Timbal 2008). Although we will not enter a detailed discussion of climate change and phase shifts here, the predictions for drier climatic conditions across the MDB require that we consider the possibility of a changing climate. Under predicted patterns (Potter *et al.* 2008) the outlined cyclical nature of climatic harshness is likely to shift further towards the drought scenario; where a "normal" seasonal regime occurs, leading to a decreased influence of wet seasons and increased impacts of seasonal drying (Figure 1). In addition, the year to year ramping nature of drought disturbance may lead to increased drought-like impacts on aquatic ecosystems in the MDB. Under these scenarios, the drought impacts outlined in this report may become increasingly prevalent and resilience will become more important in determining long term viability of native fishes in the MDB.

3.0 How are Aquatic Biota Impacted by Drought?

The central impact of drought on freshwater habitats relates to the increasing scarcity of freshwater in the landscape and the fragmentation and desiccation of a wide range of aquatic habitats. Essentially, this represents a limitation in the primary water resources essential for the survival of freshwater-dependent biota and freshwater ecosystem processes (Humphries and Baldwin 2003; Lake 2003). Most organisms possess a range of physiological and behavioural mechanisms and/or life history stages that allow resistance (the ability to persist) and resilience (the ability to recover) to impacts such as desiccation and/or habitat contraction (Lake 2000). These concepts of biotic resistance and resilience are central to understanding the impacts of drought on aquatic biota and underpin the overall resilience of ecosystems to drought disturbance.

3.1 Resistance Factors

Resistance relates to the ability of biota to survive the various direct/indirect impacts of drought and to achieve this, biota must tolerate or avoid those impacts (Lake 2003). In the MDB, many habitats are subject to the seasonal impacts of the climatic cycle and often undergo regular periods in extremely harsh environments during hot summers (Closs and Lake 1995; McNeil 2004). As a consequence, aquatic biota has evolved a range of strategies and adaptations for tolerating drought conditions. This section of our review will deal with these factors in more detail and, in particular, provide specific information regarding native and introduced fishes of the MDB.

3.1.1 Distribution, abundance and patchiness

The distribution and abundance of fishes is often highly individualistic, reflecting life history patterns, physiological tolerances and population fluctuations in terms of introductions, invasions, and local extinctions. While certain fish inhabit fast flowing, highland habitats (Pyron and Lauer 2004) and possess morphological adaptations such as excellent swimming abilities (Brazner *et al.* 2005), other species dominate lowland habitats on the valley floor or foothills displaying a tolerance to environmental variables such as turbid, silty conditions or warmer temperatures. Other species are more generalist, able to opportunistically modify their life history at local levels in order to persist in highly variable, unpredictable environments (Chapman *et al.* 2006).

For instance, in the MDB, the barred galaxias (*Galaxias fuscus*) is entirely restricted to fast flowing, cold montane reaches. Other species are restricted to the upper-mid reaches of the MDB where flows are moderately fast and temperatures are cooler (i.e. Macquarie perch (*Macquaria australasica*), mountain galaxias (*Galaxias olidus*), two-spined blackfish (*Gadopsis bispinosus*), river blackfish (*Gadopsis marmoratus*)), but whether this is due to an intolerance to thermal conditions or low flows is not clear. It is more than likely that those species that are at the northern

or southern extent of their range in the MDB are merely limited by thermal conditions, and are therefore most likely to respond to drought-related thermal shifts. Either way, under drought conditions it is highly probable that mortality as a result of thermal intolerance will also be closely linked to reduction in flow rates, which have a greater impact in higher altitude waterways (i.e. loss of two-spined blackfish from upper reaches of the Ovens Valley due to flow cessation) (Gawne and Gigney 2008).

Across the landscape, as flows continue to decrease under drought pressure, habitats begin to disconnect and fragment (Lake 2003, Matthews and Marsh-Matthews 2003). Higher floodplain habitats such as billabongs and anabranches become disconnected and begin to desiccate, followed by shallower habitats within main channels such as riffle reaches. Eventually, desiccation spreads to shallower runs and then pools, leading to widespread desiccation of a range of aquatic habitats. The extent and duration of disconnectivity is dependent on the extent and severity of drought; however, the process of reduced flows and habitat drying has a clear and direct impact on aquatic biota, and in particular native fish.

Eventually, aquatic habitats that receive direct inputs from groundwater become confined to remnant pools or 'waterholes' and fish populations become patchy. Arthington *et al.* (2005) demonstrated that while the overall abundances of fish persisting within waterholes on the Cooper Creek (Lake Eyre Basin) were low during protracted dry phases, it was the combination of flow history (area of adjacent floodplain inundated, period of inundation and time since last flood), interconnectedness of waterholes (proximity, and probability of connection) and physical habitat available during the dry phase (woody debris, boulders, scour holes, root-masses, leaf litter, aquatic vegetation) that were crucial to the persistence, or resistance of fish populations during periods of drought. Thus, the eventual resilience of fish populations to drought in dryland, lowland rivers was influenced by antecedent flood history and the quality of habitat available during the dry phase. In the case of lowland rivers, the high degree of anthropogenic disturbance in the MDB, in particular a reduction in flood frequency and magnitude may disrupt these resilience attributes when severe drought reduces regulated rivers to a series of waterholes, as occurred in many large rivers, their tributaries and anabranches during the most recent drought phase.

3.1.2 Low flows

The prevalence of low flow conditions during drought will have various impacts on aquatic dependent biota because even the development of low flows without severe drying (e.g. at the onset of drought) may impact on native fishes. For example, the loss of flowing reaches across the MDB may cease spawning and recruitment in the fluviaphyllic species, Murray cod (*Maccullochella peelii peelii*), which under current management scenarios are restricted to flowing anabranches such as Chowilla Anabranch (Zampatti *et al.* 2011). This section therefore specifically relates to the

traits of fishes that tolerate and function under conditions of low flow; that is, their ability to carry out necessary functions such as feeding, growth and under extended periods, reproduction and recruitment.

The majority of MDB fish species have evolved to persist through prolonged periods (multiple years) of low flow conditions, which as described earlier are enforced by the allogenic nature of inflows and prevailing hydrological variability (Puckridge *et al.* 1998). In general, the fish species of dryland Australian rivers tend to persist in low numbers during prolonged periods of zero flows and/or the contraction of rivers to isolated waterholes (Arthington *et al.* 2005), but respond to flooding with increased recruitment and offspring survival; leading to productivity levels comparable to some of the world's key freshwater fisheries (Bunn *et al.* 2006; Balcombe *et al.* 2007). It is generally considered that populations of most species found in dryland Australian rivers are maintained by flexible life history strategies such as the ability to tolerate and reproduce during low or zero flow conditions (Balcombe *et al.* 2006) and during floods. Furthermore, they benefit from extensive floodplain inundation and increased food resources, corresponding to flood-pulse models of fisheries function (Arthington *et al.* 2005; Balcombe *et al.* 2006; Balcombe and Arthington 2009).

In order to maintain populations of fish species native to dryland rivers, the low-flow-recruitment (LFR) hypothesis (Humphries et al. 1999; King et al. 2003) outlined a model that identifies that while rivers are highly variable (where flooding is unpredictable, or prolonged periods of drought are common), fishes will time reproduction to coincide with more predictable low flow periods (i.e. when temperatures are elevated), rather than align reproductive output to unpredictable floods. Indeed, these low flow conditions naturally occur throughout the MDB and even dominate the MDB lowland rivers (Humphries et al. 1999). Research from Humphries and Lake (2000) and later King et al. (2003, 2009) supports the LFR model; demonstrating that many MDB fish species will spawn in the absence of flooding. Favourable habitats that are abundant with prey, such as those found in the littoral areas and backwaters of river main channels, are often conducive to the survival of larvae during both low flow and high flow conditions. Although the ability for fishes to persist throughout protracted periods of low to zero flows (as often occurs during droughts), has only received limited attention in the MDB (Balcombe et al. 2006), it is believed that the ability to reproduce during drought conditions may be viewed as a critical resistance trait. Especially as low flows may, and often do, persist for periods far greater than the known longevity of many species native to the MDB (e.g. Australian smelt (*Retropinna semoni*), carp gudgeons (*Hypseleotris* spp.)). Hence, providing resistance to water quality conditions are met, it is the quality and availability of the physical habitats for fish to forage and avoid predation that effect resistance during drought periods when aquatic habitats are isolated to remnant pools (Arthington et al. 2005).

Declining water levels in regulated reaches can stimulate management concern and drive

interventions to provide managed flows to restore waterhole depth and water quality (Gilligan *et al.* 2009). These interventions are largely focused on iconic, angling species such as Murray cod and golden perch (*Macquaria ambigua*), and do not always consider broader ecosystem benefits or the impacts of delivering water to alleviate low flow issues, which can occasionally lead to ecological impacts such as hypoxic blackwater events and increased stress for remnant biota leading to fish kills (Pritchard *et al.* 2010). Alternatively, enforced periods of summer low flows that result from a drought related loss of irrigation supplies may in fact be beneficial in providing low flow summer spawning habitats for native fish adapted to reproducing in low flow periods. For instance, the highly threatened olive perchlet (*Ambassis agassizii*) in the lower Lachlan River, for which drought provided an opportunity to rebuild populations formerly decimated through river regulation impacts (McNeil *et al.* 2008a).

3.1.3 Desiccation

The complete desiccation of habitats represents the most extreme and obvious impact of drought on water-dependent organisms; however, many aquatic organisms have adaptations that allow them to persist through periods of desiccation. These include desiccation-resistant life stages such as eggs (Brock *et al.* 2003; Jenkins and Boulton 2007; Lake 2003; McNeil 2004; Paltridge *et al.* 1997; Snellen and Stewart 1979), seeds (Welling *et al.* 1988) or spores (Dodds *et al.* 1996) that can lie dormant without water for decades and rapidly recover upon re-inundation. Similarly, some aquatic organisms are able to aestivate in torpor of metabolic arrest as adults and tolerate desiccation within substrates; often utilising constructed burrows that minimise water loss (Brainwood *et al.* 2006; Christian *et al.* 1996; Fordham *et al.* 2008; Roe and Georges 2007).

While some fish species also produce desiccation resistant life stages and undergo aestivation in response to the loss of surface water, only one Australian fish species (from outside of the MDB), the salamanderfish (*Lepidogalaxias salamandroides*) is capable of aestivation (Berra and Allen 1989; Pusey 1990). In the MDB, no native fishes are currently known to be capable of aestivation or possess desiccation resistant life-stages, even though this has been suggested (i.e. spangled perch). The recently introduced oriental weatherloach (*Misgurndus anguillicaudatus*), however, regularly aestivates within soil substrates during periods of desiccation (Koster *et al.* 2001; McDowall 1996; McNeil and Closs 2007). As a result, the ability for MDB fish species to survive drought impacts relies largely on resistance mechanisms within aquatic habitats where they are subject to changes in water quality, habitat and biotic parameters without the option of avoidance.

3.1.3 Water Quality

As obligate aquatic organisms, fish in the MDB are dependent on the quality of the aquatic medium for individual-based, physiological processes, such as respiration, osmoregulation, excretion, thermoregulation, and reproduction; all of which are strongly impacted by water quality. However,

our understanding of the impact of water quality on the biology and ecology of MDB fishes is limited (Closs *et al.* 2006; Gehrke 1988; Gehrke 1991; Thompson and Withers 1999) and understanding of the tolerance of native fish species to key water quality impacts has been highlighted as a priority knowledge gap relating to our understanding of fish habitat use in the MDB (SKM 2003).

Not only is fish survival directly dependent upon being able to tolerate ambient water quality conditions, but also their ability to tolerate increasingly adverse impacts of drought on water quality (e.g. decreased dissolved oxygen, increased water temperature and increased salinity). As a result of drought, water quality parameters may reach potentially lethal levels, long before the threat of desiccation becomes likely (McNeil 2004). A range of pollutants and toxins may build up in aquatic ecosystems and threaten native fish. The predominant water quality parameters that are most likely to be associated with drought and to impact upon native fish and habitat are dissolved oxygen (DO), salinity, water temperature and pH (SKM 2003)

Oxygen

Oxygen is an essential component of the basic metabolic function of almost all living organisms (Hochachka 1980). The occurrence of oxygen levels below that which are required for normal activity is termed hypoxia (McNeil 2004). Within the aquatic medium, oxygen is far less soluble than it is in air, and is far more likely to limit the distribution of aquatic organisms than terrestrial ones (Kramer 1987). Under normal conditions, warm water temperatures limit the saturation of dissolved oxygen in water, thereby reducing the amount and volume available for respiration, while increasing the biological demand for oxygen (Beamish and Mookherjii 1964; Cech Jr *et al.* 1994; Davis 1975; Jackson *et al.* 2001; Smale and Rabeni 1995).

During drought, low or cease-to-flow episodes reduce the turbulent mixing of water bodies; thus limiting the mixing of oxygen at the air-surface interface. This can lead to severe stratification of dissolved oxygen throughout a waterbody and restrict the amount of available oxygen in the surface layers (Rahel and Nutzman 1994; Wallace *et al.* 2008). Under drought conditions, lentic waterbodies often undergo frequent diel fluctuations in dissolved oxygen as increased autotrophic respiration (particularly at warmer temperatures) during the night contributes to the oxygen demands from aquatic organisms (Gehrke 1988; McNeil and Closs 2007; Saint-Paul and Soares 1987; Smale and Rabeni 1995). The nature of hypoxia in aquatic habitats and its subsequent impact on fish assemblages during drought varies widely across habitats. The spatial extent and severity of hypoxia is highly dependent on the physical structure (i.e. depth, surface area), the hydrological regime and the isolation period of each waterbody (Closs *et al.* 2006; McNeil 2004).

Fish have evolved a number of behavioural strategies and physiological mechanisms for tolerating hypoxic episodes. Air breathers (facultative or obligate) have an obvious advantage in avoiding

hypoxia through use of atmospheric oxygen, often by means of a highly vascularised swim bladder or intestinal lining (Burggen and Johansen 1986). For water breathers, a common adaptation is aquatic surface respiration (ASR), whereby fish respire at the fine water surface layer that is maintained near to saturation by diffusion of oxygen from the atmosphere. The ability to utilise the surface layer effectively is maximised by possessing a small body size and morphological features such as an upturned mouth, flat head and neutral or positive buoyancy (Dean and Richardson 1999; Gee 1986; Gee and Gee 1991; Kramer 1987; McNeil and Closs 2007; Rosenberger and Chapman 2000).

Other physiological and morphological adaptations for surviving hypoxia include a) increased gill surface area (Galis and Barel 1980), b) capacity for anaerobic metabolism (Blazka 1958; Burton and Sephar 1972; Hochachka 1980) and c) the ability to regulate gill ventilation rate, aerobic respiration and oxygen consumption. These adaptations in response to hypoxic conditions all help to maximise oxygen uptake by the blood (McNeil 2004; McNeil and Closs 2007; Rosenberger and Chapman 2000; Verheyen *et al.* 1994). In lentic freshwater systems, oxygen is arguably the most influential of all abiotic factors that influence fish community structure (Jackson *et al.* 2001; Magoulick and Kobza 2003; Robinson and Tonn 1989; Suthers and Gee 1986).

Our understanding of the impact of hypoxia on fish in the MDB is largely based on a few recent studies (i.e. Gee 1986; Gee and Gee 1991; Gehrke 1988; Gehrke 1991; Gehrke and Fielder 1988; McNeil 2004; McNeil and Closs 2007). These studies are primarily based around the northern MDB, lowland or floodplain fish/communities, with almost no detailed assessment of fish from fast-flowing or upland habitats, even though species adapted to these systems are more likely to be intolerant of hypoxic conditions (McNeil 2004). The pioneering work of Gehrke (1988) and Gehrke and Fielder (1988) provide the most rigorous assessment of the physiological respirometry of the spangled perch (*Leiopotherapon unicolour*).

In these studies, spangled perch were found to tolerate oxygen levels down to 5% saturation, enabling them to persist in isolated pools during drought; under oxygen saturation levels of less than 20% (Gehrke 1988). Although the studies were limited to only one species, this work serves as a useful template for understanding the resistance limitations of native MDB fishes to drought conditions. In particular, Gehrke (1991) observed experimentally that juvenile golden perch avoided habitats that were low in oxygen (<15% saturation) and high in polyphenols (e.g. tannin and lignin; $4.5 \pm 0.12 \text{ mg L}^{-1}$) despite abundant food resources. However, tolerance values for these parameters were not obtained.

Gee (1986) and Gee and Gee (1991) assessed the thresholds for aquatic surface respiration and the use of buccal bubbles in a range of eleotrids including the flathead gudgeon (*Philypnodon grandiceps*), common to the MDB. McNeil (2004) established behavioural and physiological

laboratory methods for assessing hypoxia tolerance in MDB fish and provided comprehensive tolerance values for an entire community of floodplain fishes from the Ovens River (McNeil and Closs 2007). Under seasonal drought conditions, hypoxia combined with physical factors, such as waterhole depth and surface area, interact upon unstructured fish assemblages to create distinct assemblage groups over the course of seasonal drought (Closs *et al.* 2006). Furthermore, the impact of drought related hypoxia was implicated in a range of important biotic processes such as predation and competition (McNeil 2004).

Invasive species such as common carp (*Cyprinus carpio*), goldfish (*Carassius auratus*), oriental weatherloach, mosquitofish (*Gambusia holbrooki*), common in the MDB, were among the most hypoxia tolerant and may gain a competitive advantage over native species due to their ability to withstand drought impacts (McNeil 2004; McNeil and Closs 2007). Other information on the impact of hypoxia on MDB fishes is primarily derived from field observations. It is clear, however, that hypoxia is likely to be a key factor in the impact of drought on freshwater fish communities in the MDB. Tolerance to hypoxic conditions represents a significant resistance mechanism for surviving drought periods and therefore deserves further and more complete investigation.

The volume of dissolved oxygen is closely linked to water temperature (Coutant 1987; McNeil and Closs 2007; Secor and Niklitschek 2001), dissolved organic compounds (Gehrke 1991; McMaster and Bond 2008), and salinity. Under drought conditions the combined impact of these factors is likely cumulative and interactive (McNeil 2004). To understand their applicability to drought conditions the knowledge of the temperature and salinity at which various hypoxia tolerance data are collected is essential. For instance, in order to maximise the relevance of available tolerance data to drought conditions, it is recommended that investigations of hypoxia tolerance include measurements made in warm water conditions so that they are consistent with drought scenarios.

Alternatively these measurements are made as close to the thermal limits of test species (which also need to be further investigated) (McNeil and Closs 2007). Furthermore, under anoxic conditions (i.e. 0 mg L⁻¹), certain bacterial species may switch to use other compounds (e.g. nitrate, iron, manganese, sulphate and carbon dioxide) for respiration (Achtnich *et al.* 1995; Liu *et al.* 2009). As a result, ammonium and sulphide concentrations may reach levels that become toxic to aquatic organisms, particularly juvenile fish, and further exacerbate the impacts of hypoxic drought conditions (Rodrigues *et al.* 2007).

Finally, thresholds for dissolved oxygen levels may be used as trigger points for management responses to prevent fish mortality under drought conditions. For example, in Rodwell Creek in the Eastern Mount Lofty Ranges, hypoxic thresholds for DO, including an alarm (4.5 mg L⁻¹) and Critical (2.0 mg L⁻¹) threshold were set as part of the state's Drought Action Plan (M. Hammer, unpublished data) to sustain a threatened population of river blackfish. When thresholds were

exceeded, management responses such as trucking additional fresh water into the site and installing aerators were implemented as a means of restoring and maintaining water quality above the threshold limits (Bice *et al.* 2010).

Nevertheless, drought management interventions can also pose a threat to native fishes through depletion of dissolved oxygen and hypoxia. For example, during the recent drought, the provision of some flows (provided to alleviate drought impacts and prevent desiccation and water quality decline), caused hypoxic 'blackwater events' that added additional stress to fish already impacted by drought.

As a consequence, the delivery of water resources to address impacts of drought must take steps to minimise additional impacts. For example, flow volumes must be significant enough to flush organic materials and poor quality water from remnant habitats, particularly where the inundation of dry reaches is concerned. Furthermore, the delivery of flows need to be planned in advance, as reactive flow provisions, delivered at the height of summer, when water quality and fish condition are lowest, are more likely to result in catastrophic impacts (Gilligan *et al.* 2009).

Salinity

Salinity is a widespread and common factor across the MDB (Jolly *et al.* 2001), and is predicted to worsen as the impacts associated with drought increase under future climate scenarios (MDBC 1999). During low flow and drought episodes, salinity levels may increase due to evaporative concentration or, in some circumstances, inflows of saline groundwater (Bond *et al.* 2008; Lake 2003). The severity of these impacts often depends upon the extent of the water level recession, the timing of the episode and its duration (Wood and Pfitzer 1960).

Under drought conditions, increasing salinity levels in shrinking pools can provide a direct threat to the survival of freshwater fishes and strongly influence assemblage structure in ephemeral stream pools (Ostrand and Wilde 2001). The MDB freshwater fish species are largely tolerant of high levels of salinity due to their recent marine ancestry (Hart *et al.* 1991); however, little data is available on the occurrence of drought-related salinity impacts, even in highly saline inland systems (Chessman and Williams 1975).

While comprehensive tolerance data does not exist for many fishes of the MDB, a review by Clunie *et al.* (2002) provides an excellent summary of data available at that time, and outlines key knowledge gaps. The collection of LC_{50} values (under gradual acclimation) are the most relevant threshold values to inform predictions of field distributions and ecological scenarios (Kefford *et al.* 2004). However, for short lived life stages such as eggs and larvae, direct transfer LC_{50} values may be necessary (McNeil *et al.* 2009a; McNeil *et al.* 2009b).

One of the primary knowledge gaps regarding salinity tolerance is the almost complete lack of data

for larval and egg stages (Hart *et al.* 1991; Kefford *et al.* 2004; Nielson *et al.* 2003), with most tolerance LC_{50} data collected from adult or juvenile fish (Bacher and Garnham 1992; Hart *et al.* 1991; Jackson and Pierce 1992; Williams and Williams 1991). Recent studies have revealed that for a range of MDB species common to the Lower River Murray, larval life stages are far more susceptible to salinity than eggs, juveniles and adults of the same species (McNeil *et al.* 2009a; McNeil *et al.* 2009b; McNeil *et al.* 2009c; McNeil *et al.* 2009d). This has important implications for some fishes in the MDB where drought related salinities already approach or exceed the tolerance threshold for larval life stages. In the Lower Lakes of the River Murray, Yarra pygmy perch (*Nannoperca obscura*) failed to recruit over three years (2007-2009) since refuge salinity rose above their recently determined LC_{50} threshold of 6.3 ppt (Bice et al. 2008; McNeil *et al.* 2009a).

Chronic and ecosystem-level impacts of salinity are largely unknown for MDB fishes. "Tolerable" levels of salinity can have sub-lethal effects, including reduced growth and condition and changes in feeding behaviour and activity; this can have a cumulative impact on fish fitness and cause extensive mortality after many months (McNeil *et al.* 2009d). Finally, reduced hatching rate of diapausing zooplankton eggs under saline conditions upon rewetting (Bailey *et al.* 2004) may also lead to reductions in key food sources for small-bodied fish, particularly those with highly specialised zooplanktivorous diets such as Australian smelt (Lieschke and Closs 1999).

Low freshwater inflows into estuarine systems may also cause salt water incursion into lowland freshwater habitats and drive an assemblage shift towards marine species (McAnally and Pritchard 1997). In the MDB, however, the Lower River Murray Barrages prevent this intrusion under current drought management scenarios (Bice 2008; Bice and Ye 2009). These barriers also limit the movement of native diadromous and euryhaline fishes and hence potentially limiting natural drought-response movements. These barriers thus may be, in effect, worsening the impact of the present drought conditions upon diadromous and euryhaline species by decreasing their access to obligate freshwater habitats and their ability to compete with marine generalist species (Jennings *et al.* 2008). As the only population of coastal, diadromous and estuarine fishes in the MDB, the combined impact of barrage operations and water management under the recent drought represent a dramatic threat to the resilience of these species.

Water Temperature

Following a general increase in ambient temperatures, water temperatures generally become higher under drought conditions (Lake 2003; Welcomme 1979). Mechanisms include reduced surface water, and cooling groundwater inputs, reduced shading due to increased leaf abscission, and loss of water volume, which reduces the insulating capacity of the waterbody against atmospheric temperature. Increased ambient temperatures during drought conditions may cause thermal stratification of water bodies, where surface waters become warmer and less dense than

bottom water layers (Bormans and Webster 1997). Stratification is a common occurrence in deep standing water bodies (i.e. reservoirs, deep pools) during low flow and/or drought conditions, but is less likely to occur in flowing or large, shallow water bodies (Bormans *et al.* 1997; Maier *et al.* 2001; Westwood and Ganf 2004). Temperature stratification is almost always linked to stratification in other chemical parameters, particularly dissolved oxygen (Rahel and Nutzman 1994; Wallace *et al.* 2008). The extent of the impact on water temperature associated with drought is dependent on the physical nature of individual habitat factors such as habitat isolation, depth, groundwater and/or rainwater inputs, substrate type, wind exposure and vegetation cover (Magoulick and Kobza 2003).

It is widely accepted that, under drought conditions, increased water temperatures often approach the upper thermal maxima for fish survival (Rummer *et al.* 2009; Smale and Rabeni 1995; Tramer 1977; Wallace *et al.* 2008; Welcomme 1979) and these tolerances are directly linked to the survival and distribution of fishes in the wild (Currie *et al.* 2004). Available thermal maxima values for MDB fishes are largely based on observations made in the field, aquaria or aquaculture ponds, (see Koehn and O'Connor 1990), with few dedicated laboratory assessments of lethal upper critical temperature (i.e. upper T_{critical}). As a result, critical thresholds for minimising fish deaths are difficult to estimate with confidence, a problem experienced across a range of ecosystem types including drought susceptible marine systems (Rummer *et al.* 2009).

However, thermal tolerance data collected overseas for invasive species (now established in the MDB), may be useful in predicting native tolerances. For example, the thermal tolerance of rainbow trout (*Oncorhynchus mykiss*) and brown trout (*Salmo trutta*) is around 27°C and 29°C respectively (Beitinger *et al.* 2000), which may be similar to thermal maxima for upland natives such as galaxiids (*Galaxias* spp.) or blackfish (*Gadopsis* spp.). Compartively, the thermal tolerance of lowland invasive species, such as mosquitofish and goldfish (40°C and 36°C, respectively; Beitinger *et al.* 2000), are much greater. Hence, optimal temperature estimates for these invasive species may be useful in predicting sub-lethal temperature impacts for native species (Burchmore 1990).

Thermal intolerance affects fish behaviour (Lowe-McConnell 1987) and is linked to changes in fish assemblage structure and distribution during drought. This may occur through the mortality of less tolerant species (e.g. brown trout) benefitting species with slightly higher tolerance, or through the capability of less tolerant species seeking out cooler sections of rivers, such as springs and shallow tributary streams (e.g. mountain galaxias) (Closs and Lake 1995). It is important to note that sub- lethal temperature impacts are poorly understood in relation to MDB fishes, but are likely to have significant consequences for fish health, growth and reproduction and interactive pressures through physiological dependence on body temperature.

Thermal tolerances and/or preferences are often used to classify fish (Lappalainen and Soininen

2006), generally resulting in the division of fishes into three broad categories: cold, cool and warm water species (Magnuson *et al.* 1979). These classifications are used to predict species that may possibly gain or lose habitats due to climate warming (Lappalainen and Lehtonen 1997) and such classification may be equally applicable to the MDB. Without concise thermal tolerance data, upper thermal limits may be inferred from geographical distribution within the MDB (Lintermans 2007).

However, it can be difficult to differentiate thermal limitations from altitudinal limits and flow preferences, given the close link between flow rates, altitude and water temperature (Paller *et al.* 2006). Aquatic ecosystems are identified as some of the most high risk ecosystems in terms of susceptibility to drying climate (McNeil and Hammer 2007) and hence consideration must be given to how ecosystem processes and functions are likely to be strongly impacted by dryer climate regimes. Under broad scale ecosystem changes, factors such as productivity and food availability are likely to exacerbate any direct impacts of climatic drying on fish in the MDB.

The impact of water temperature under drought conditions is, however, not restricted to absolute thermal tolerance. Many aspects of the life history and general biology of fishes are closely linked to water temperatures and to seasonal thermal regimes (Koehn and O'Connor 1990; McNeil and Hammer 2007; SKM 2003). For example, fish migration and spawning events are often closely linked with temperature cues (e.g. Humphries *et al.* 1999; King *et al.* 2003; Koehn and Harrington 2005; Mallen-Cooper and Stuart 2003; Malmqvist 2006; McNeil and Hammer 2007; McNeil *et al.* 2008a,b); Milton and Arthington 1983; Milton and Arthington 1984; Milton and Arthington 1985; O'Connor *et al.* 2005) and are timed with optimal temperature conditions for larval development, growth and feeding (Jobling *et al.* 1995; King *et al.* 2003; Magnuson *et al.* 1979). Therefore, changes to temperature regimes under drought conditions may have cascading impacts on the general biology and reproductive potential of MDB fishes.

Water temperatures are directly linked to a wide range of physiological processes in fishes. For example, warmer water temperatures result in increased metabolic rates and metabolic demands (McNeil and Closs 2007), while simultaneously reducing the amount of dissolved oxygen available to fish (Coutant 1987; Secor and Niklitschek 2001). As a result, the impacts of water temperature are often difficult to separate from associated factors, such as physical, chemical and biological variables, that compound the impact of high temperature on the resistance capacity of freshwater fishes.

For fish species that lack physiological resistances or behavioural mechanisms for surviving extreme temperature conditions, it might be possible to exploit microhabitats which provide cooler temperatures and higher DO levels, providing respite for brief periods (e.g. small, shaded areas or areas of groundwater or hyporheic input). In contrast, for tolerant species, higher temperatures may provide a beneficial environment for growth and food availability, and in turn provide release

from predation by larger, high temperature intolerant species (Anjos *et al.* 2008; Chapman *et al.* 2002; Rosenberger and Chapman 2000). However, regardless of thermal tolerance levels, as water bodies dry out, increasing water temperatures may exacerbate fish sensitivity to toxins. For instance, exposure to sublethal concentrations of agricultural pesticides, such as endosulfan and chlorpyrifos, decreased the critical upper lethal temperature of four MDB species: silver perch, Murray rainbowfish (*Melanotaenia duboulayi*), Western carp gudgeon (*Hypseleotris klunzingeri*), and rainbow trout, by as much as 2.5 – 5.9°C (Patra *et al.* 2007).

Acidity (pH)

Extreme acid and alkaline conditions are not common across the Murray-Darling Basin, and as a result, little is known about the acid or alkaline tolerance of native fishes. It is considered, however, that most native species are intolerant of pH levels below 5, or above 10 (Bice and Ye 2009). The exposure of sediments during the recent drought has presented a perceived risk of acid-sulphate development following desiccation and re-inundation of some soil types. In particular, the marine deposited sediments within the Lower Lakes, exposed for several years under drought, present a risk of widespread acidification upon rewetting and has drawn the attention of Natural Resource Managers.

Response interceptions have included the addition of limestone which can reverse acidification of waterways with low risk of impact on threatened fishes in the Lower Murray system (Gillanders *et al.* 2010). The potential for acid-sulphate soils to contribute to drought related fish kills is not fully understood, but the broad distribution of sulfidic sediments in wetlands across the MDB (Hall *et al.* 2006) suggest that there is a risk of widespread impacts resulting from the acidification of waterbodies as a result of drought.

3.1.4 Avoiding drought impacts-retreat to refugia

Many organisms possess wide-ranging avoidance mechanisms that enable them to avoid the impacts of seasonal and extended drought. For example, migratory birds undertake transcontinental migrations to avoid the seasonal impacts of harsh winters or drought. Migration cues and pathways are also strongly influenced by varying supra-seasonal regimes of drought and global climate change (Gordo 2007). African elephants seasonally travel thousands of kilometres in response to drought and water availability, continually moving to find new waterholes as each desiccates (Western and Lindsay 2008). Some freshwater organisms such as turtles possess the ability to emigrate and find new water-bodies where they can reside until more favourable conditions return (Bishop *et al.* 1995). However, many aquatic fauna, including the fishes of the MDB, are restricted to the aquatic medium.

While some MDB species may be able to avoid drought impact through movement into more benign estuarine or marine habitats, this movement has not been documented as a response to drought. In addition, current management operations of the Lower Murray Barrages preclude the passage of refugee fish away from the drought impacted Lower Lakes. In addition, the closed Murray Mouth precludes access to near shore refugia for diadromous or euryhaline fish downstream of the Barrages (Bice and Ye 2009; Jennings *et al.* 2008). The ability for most MDB fishes to avoid drought impacts revolves largely around their ability to make potamodromous movements into relatively benign habitats within connected freshwater habitats, where their chances of surviving drought are higher (Magoulick and Kobza 2003).

At the onset of a predictable, seasonal drought, low flows and changing in-stream conditions may trigger emigration (i.e. movement out of a region) when low flows provide unsuitable habitat or limit resources for certain fishes (Love *et al.* 2008). For instance, some headwater fishes in southern North America have been reported to move downstream during extended dry periods (Ross *et al.* 1985). It is therefore likely that many fishes utilise flow and temperature cues to trigger migration at the onset of drought (Paller *et al.* 2006). However, the specific environmental cues driving fish movement to avoid adverse conditions are, as yet, unknown. One possibility is that drought related retreat to refugia habitats may be triggered by chemical induced, stress related cues, since many fishes often employ chemical communication for other purposes (Burks and Lodge 2002; van de Nieuwegiessen *et al.* 2009). Similarly, there are reported incidents of other moisture dependent organisms, like amphibians, use conspecific chemical cues to trigger moisture conserving strategies in response to drought (Rohr and Madison 2003).

Some MDB fishes are reported to undertake potamodromous 'dispersal' movements or migrations, as opposed to spawning migrations (Reynolds 1983) for the purpose of seeking refuge during drought using temperature and flow cues (Mallen-Cooper 1999). Again, it should be noted that the nature of these cues and their relationship to drought impacts has not been clearly demonstrated; although a few observations of possible drought and/or desiccation avoidance strategies exist. For instance, Wallace *et al.* (2008) observed Murray cod moving from shallow (<1.5 m) home range habitats into deep pool habitats (>3 m) when the Darling River ceased to flow and contracted to isolated deep pools during 2007/08.

While the cues to seeking drought refuge were not determined by Wallace *et al.* (2008); Sharpe *et al.* (2009a) has since determined that the distribution of Murray cod in the same study region is dictated by proximity to deep (>3m) refuge pool habitats. Sharpe *et al.* (2009a) also observed that Murray cod in the Darling River are more abundant in shallow run habitats immediately adjacent to deep pool habitats than they are in shallow run habitats of similar habitat quality, but which lack access to deep pool habitats. Similarly, Jones and Stuart (2007) observed Murray cod retreating from shallow inundated off-channel habitats as water level decreased in order to avoid desiccation, only to be isolated as a result of impassable regulatory structures. The above studies demonstrate that some fish species native to the MDB may have evolved behavioural adaptations to highly

variable flow regimes, which may in turn help them avoid desiccation during drought.

Any fish that do not possess the ability to detect cues that suggest oncoming desiccation, and then move into habitats with high persistence potential, or do not have the fortune to be located within the vicinity of a refuge habitat during the onset of drought, risk becoming stranded and dying. Equally, fish that possess the capability to select habitats with good potential to resist drought, may select habitats that eventually dry out anyway, depending upon the severity and duration of drought. On floodplains of the Ovens River (southern MDB), the majority of fish species, especially small bodied fishes, were widely and evenly distributed across most available habitats, regardless of physical habitat factors such as waterbody size or depth. Hence, following seasonal floods, many were left stranded in ephemeral pools. On the other hand, large bodied species such as golden perch, river blackfish, common carp and redfin perch (*Perca fluviatilis*) were not present in habitats that would potentially dry out following seasonal flooding, and were therefore lost from very few habitats as a result (McNeil 2004).

This pattern suggests some level of selection for deeper, more permanent habitats, where floodplain resources may offset any risk of stranding (Balcombe *et al.* 2009). The degree to which the risk of drying, or previous experience of seasonal drought (more likely in longer lived large bodied species) influences the selection of deeper habitats remains unknown. This raises the importance of refuge habitats and the role that they play in protecting fishes through periods of seasonal and supra seasonal drought.

3.2 The Role of Drought Refugia

Refugia are essentially habitats that protect organisms from the impact of disturbance, conveying resistance (a sanctuary from the impacts of the disturbance) and resilience (the capacity to sustain a supply of colonists following the disturbance) to inhabitant biota (Lake 2003; Robson *et al.* 2008; Sedell *et al.* 1990). The concept of aquatic drought refugia for freshwater fish, therefore, relates to habitats where fish can seek shelter from the impacts of drought and maintain a source population from which they can recolonise desiccated and/or impacted habitats and rebuild viable populations (Chapman and Chapman 1998; Magoulick and Kobza 2003; Rosenberger and Chapman 2000).

In general, refugia can be perceived as dispersal centres operating for the maintenance and resilience of depressed populations following a disturbance (Robson *et al.* 2008). They may be conceptualised as supporting metapopulations (Love *et al.* 2008) where physical attributes such as differences in refuge size, persistence and quality allow for the survival of resident biota and/or populations and ultimately shape immigration and emigration rates (Donovan and Thompson 2001; Hanski and Gilpin 1997; MacArthur and Wilson 2001; Taylor 1997; Taylor and Warren 2001). Within refugia, biotic predator-prey and competition dynamics (Williams *et al.* 2003) strongly shape local communities.

While the role that refuge habitats play during drought is relatively straightforward, the definition of what makes a refuge habitat is not. Predominantly, this is due to the highly complex nature of both drought disturbance and aquatic ecosystems, both of which operate across a range of temporal and spatial scales (Robson *et al.* 2008; Rohr and Madison 2003). To satisfy the above definition, a refuge habitat can only be identified once it has fulfilled its role in protecting and rebuilding populations throughout, and after, disturbance events. However, this does little to assist with the pro-active identification and management of key habitats that are likely to be important to fish populations during drought (Lintermans and Cottingham 2007). The current task is therefore to explore the nature and characteristics of aquatic drought refugia in the MDB and outline how they may operate in fulfilling their role under conditions of drought disturbance.

An important consideration in the determination of refugia is scale, as different parts of catchments may be differentially impacted by drought (Ross *et al.* 1985). Refugia operate at a number of spatial scales and function independently for various species or groups of fishes. Their role is inextricably linked with both abiotic and biotic factors that will determine whether they eventually serve their role in supporting fish populations through drought disturbance. At broad catchment scales the types of waterbodies available for fish refugia may include large reaches of the main river or stream channels, off-channel lakes, lagoons, and waterholes, wetlands, anabranches, and billabongs (Arthington *et al.* 2005; Bond *et al.* 2008).

Perennial streams, that continue to flow throughout a drought, might provide cool areas (i.e. through shading or cool groundwater inputs) that serve to protect certain biota from thermal extremes (Bond 2007). Cool flowing areas will also provide refuge for riffle-dwelling invertebrates such as mussels and hydropsychid caddisflies (Golladay *et al.* 2004), and some riffle-specialist fishes (Kennard *et al.* 2006). Floodplain billabongs may provide important refugia for wetland species such as flat-headed galaxias (*Galaxias rostratus*) or southern pygmy perch (*Nannoperca australis*) (Closs *et al.* 2006; McNeil 2004; McNeil and Closs 2007). Constructed refuges such as weir pools are likely to persist through time to a high degree, but their relative importance as habitats for native fish is likely to vary greatly compared to less stable habitats elsewhere in the catchment.

At larger spatial scales, important refuge areas often possess a greater degree of heterogeneity. Within local habitat areas or within a single river reach or floodplain, organisms may select refugia based on this heterogeneity. For instance, flowing anabranches of the Murray River such as Chowilla and Mullaroo Creeks may provide 'flowing' refugia critical for sustaining riverine species like Murray cod in anastomised reaches, even though connectivity remains with deeper, more permanent river channel habitats (Zampatti *et al.* 2008; Sharpe *et al.* 2009b). Large, deep pools (>3 m) within the main channel of large lowland rivers sustain large bodied species such as Murray cod, golden perch, and common carp during prolonged periods of cease to flow (months to years)

(Sharpe et al. 2009a; Wallace et al. 2008).

Large intermittent streams may break into a series of deep, isolated pools, some of which are far more permanent than others, that are used by species such as golden perch and freshwater catfish (*Tandanus tandanus*) (Balcombe *et al.* 2006). Large bodied fishes on floodplains utilise deeper, permanent billabong refugia within the spectrum of available habitats, while smaller bodied species may utilise smaller, environmentally harsher waterholes where predation pressure is low (McNeil 2004). Similarly in upland streams, trout may be confined to deeper downstream refugia while mountain galaxias can utilise shallower and environmentally harsher habitats in upper reaches where trout are excluded by barriers to movement (Closs and Lake 1995).

Still, these quasi-permanent refuge habitats are not always guaranteed sanctuaries for the fish that move into them because after colonisation, the impacts of drought continue to work on refuge habitats, often at even finer scales. As refuge habitats dry and shrink, over-crowding may occur, putting pressure on food and habitat resources and increasing intra- and/or inter- specific biotic interactions. Over-crowding in shrinking pools can exacerbate oxygen depletion and/or increase susceptibility to disease (Ostrand and Wilde 2001; McNeil *et al.* 2011c).

Further drying conditions may only serve to push physio-chemical parameters to extremes. Therefore, at an ever finer resolution of spatial and temporal scales, the unique physiological and behavioural attributes of organisms may force them to retreat to microhabitat "refugia-within refugia" (Anjos *et al.* 2008; Gomez and Lunt 2006; Matthews 1998). Small micro-habitat patches (cm to m's) might provide cooler temperatures and relatively high DO levels, providing respite for fish for brief periods of time. In contrast, fish with higher physio-chemical resistances may use small habitat patches with poor water quality to escape predation from less tolerant predators (Anjos *et al.* 2008; Chapman *et al.* 2002; McNeil 2004; Rosenberger and Chapman 2000). Food resources may become confined to intolerable micro-habitats such as hypoxic depths and fish may need to use these intolerable microhabitats intermittently to meet energetic requirements (Rahel and Nutzman 1994).

As yet the microhabitat characteristics of aquatic drought refugia in the MDB and their use by fish have not been studied in detail (see Stoffels and Humphries 2003). Equally, the temporal nature of drought refugia is also poorly understood. Reaches of permanent water, such as those along the lower Darling River, can break into strings of isolated pools in some years, and return to a single pool in others; with starkly differing physio-chemical properties occurring both between pools and over time (Wallace *et al.* 2008). Exactly the same process occurs in floodplain pools and anabranches where single refuge units will break into several isolated pools (McNeil 2004).

In mid catchment lowland streams, the distribution and permanence of refuge pools varies greatly from year to year (Bond and Lake 2005; Bond *et al.* 2008). In all cases the temporal variability is

associated with changes in fish assemblage structure and drives very high levels of population variability for some species over extended time frames (Perry and Bond 2009, Balcombe and Arthington 2009).

In the neighbouring, arid Lake Eyre Basin, catchment scale contraction and expansion of fish populations occur in response to drought and floods. The Neales River contracted into two widely separated refuge pools in 2007, one of which protected the entire catchment population of all but one of the local species (McNeil *et al.* 2008b). Subsequent reconnectivity has led to recolonisation of the catchment rapidly by spangled perch and bony bream (*Nematalosa erebi*), more slowly by golden perch, Murray hardyhead (*Craterocephalus stercusmuscarum*) and Murray rainbowfish and not at all for barred grunter (*Amniataba percoides*), desert goby (*Chlamydogobius eremius*) and mosquitofish (McNeil *et al.* 2011c). The arid section of the Lake Eyre Basin is useful in providing fundamental information on natural impacts of drought and responses of fish unrelated to anthropogenic impacts such as river regulation and may be used to guide management objectives and trajectories for restoration of populations following drought in the MDB.

Aquatic drought refugia are found across a range of ecosystem types and are used by a wide range of species (Table 1; Robson *et al.* 2008). For instance, some refugia will contain a variety of species that are analogous with the aquatic biodiversity of the surrounding aquatic landscape, such as *ARK* refuges. ARKs are typically found in areas where the biota is well adapted to disturbance and typically experience mild environmental conditions. ARKs tend to have high species richness, secure habitat complexity, adequate food resources, low predation-competition interactions and the potential for more diverse gene pools. On the other hand some refuges are only suitable for a subset of species that are well adapted to the within- refugia environmental conditions, such as *polo clubs*. Polo clubs tend to experience harsher environmental conditions, have lower species richness, poor habitat complexity, limited food resources, high predation-competition interactions and restricted gene pools (although competition pressure can be lower due to loss of species).

Other areas may be left untouched by disturbance, forming *casino* type refuges through chance; which may be highly variable and therefore difficult to characterise. Also, as refugia tend to vary across temporal scales, some refuge habitats may also merely act as *stepping stones* (Loehle 2007) supporting some critical phase in the organism's life history. Hence the types of habitats that are used as refugia will depend on the preferences, resistances, life stages and other traits of the organism in question (Robson *et al.* 2008).

While these definitions are extremely useful when considering the function of refugia for various organisms at relevant scales, the generalisation of fish refugia as only an ARK type does not hold up under closer scrutiny. Specifically, the polo club type plays a particularly important role in

protecting fish under the impacts of drought. In particular, environmentally harsh refugia may persist throughout drought and indeed deteriorate to the extent where many or most fishes are excluded through intolerance. However, a small suite of highly tolerant fish species can persist within these harsh habitats until drought breaks. Generally, these polo club refugee species do not fare well in larger ARKs, where predation pressure and competition for resources are high. The polo club therefore serves not only as a refuge during drought, but may also provide an essential component in the resilience of these species to the impacts of 'normal' non-drought periods where they are not afforded the isolation and freedom to build populations free from biotic constraints.

Organism Type	Refuge	Refuge Type			
Algae	 Dry biofilm on stone and wood; dry leaf packs and perennial pools; channel and floodplain pools and dry sediment. 	ARK and/or Casino			
Macrophytes	Soil seedbanks	ARK			
	Storage organs/propagule reserves	Polo Club			
Trees/shrubs	 Aerial seedbanks; soil seedbanks or propagule banks 	Polo Club			
	 Survival of adults at riparian fringes and beyond 	Casino			
Macro- invertebrates	 Backwaters and slackwaters; hyporheos; bank-side stones, stable surface stones, interstices between stable stones and other microhabitats that retain slow flows (although many of these refuges may be absent from sandy streams); 	Casino			
	• Egg banks;	ARK			
	Aestivation sites	Polo club			
Amphibians	 Logs, patches under banks, riffles, subsurface stream sediments, stream vegetation Ovipositing sites 	ARK and/or Casino Polo club			
Fish	 Perennial pools and sections of persistent flow in non-perennial rivers and streams 	ARK			
Proposed additions for MDB Fish	 Environmentally harsh perennial pools where biotic constraints (e.g. competition, predation) are removed/alleviated for tolerant species 	Polo club, Casino			
	Waterbodies where all but one species are excluded due to disturbance	Isolation Tank			
	 Non-permanent waterholes that provide refuge during seasonal drought under wetter climatic conditions. Important habitats for building resilience, may dry under supra seasonal drought. 	Disco			
Birds, Reptiles and/or Mammals	 Perennial wetlands and rivers during dry periods and/or aestivation sites 	ARK			

 Table 1. Summary of the characterised refuge types based on Robson et al. 2008 (and references therein) used by different biota including proposed additions for fish refugia.

On the Ovens River floodplain, polo clubs provided a refuge where flat-headed galaxias, southern pygmy perch and Australian smelt could persist in isolation from the pressures of redfin perch, which dominated larger ARK refugia (McNeil 2004). Equally, in the Lake Eyre Basin, polo club refugia exist during seasonal and supra seasonal drought periods in the lower ephemeral reaches of large rivers. In these habitats, Lake Eyre hardyhead (*Craterocephalus eyresii*) and desert goby are able to persist in minimal numbers in very low quality habitats where salinity approximates sea

water, sometimes joined by spangled perch or bony bream (McNeil *et al.* 2008b). Outside of drought periods, reconnectivity leads to periods where fish from upstream ARK refugia recolonise and dominate the habitats where polo club survivors become scarcer under the changed biotic conditions (McNeil and Schmarr 2010).

In Victorian ephemeral streams, diverse regional fish species are reduced to polo clubs where mountain galaxias and carp gudgeons may persist to varying degrees during drought periods (Bond and Lake 2005). Furthermore, the polo club refugia for fish can deteriorate to conditions where only a single species is able to tolerate the conditions and persist through the drought period (Bond and Lake 2005; McNeil 2004). In this instance, refugia tend to operate as isolation tanks; hence the authors propose a new refugia type for fish, namely *isolation tank* refugia (Table 1). Isolation tanks may serve to provide opportunities for populations of isolated species to rejuvenate then, upon re-inundation, provide them with the advantage to gain early access to local resources and habitats, before other species arrive from more distant refugia to recolonise the area.

An additional category of *Disco* refugia, previously proposed for the Lake Eyre Basin by McNeil and Schmarr (2010), is also proposed for fish in the MDB (Table 1). Disco refugia represent refuges from seasonal drought disturbances. Often isolated by large distances from other refuge habitats, disco refugia protect freshwater biota within a highly desiccated landscape. However, unlike ARK refugia, during extreme drought, disco refugia will dry out; sometimes regularly, or for extended periods of time. Therefore, these refuges become especially important for conveying resilience to fish populations since they provide habitats where populations can rebuild following disturbances and provide stepping stones for recolonisation of potentially contracted ranges or distributions. As such, disco refugia are important refuges during "intra-drought" periods, allowing freshwater fish to rebuild viable populations and maintain resilience over the long term. During non-drought periods, disco refugia are likely to be numerous and widespread across the landscape, but may disappear (or decline in condition) to provide polo club refugia during extreme drought.

Recent discoveries of small pockets of otherwise regionally extinct fish species have demonstrated that spatially scattered *Casino* refugia also exist within the MDB (Table 1). For example, the single small refuges that harbour newly discovered remnant populations of southern purple spotted gudgeon (*Mogurnda adspersa*) in the Lower Murray (Hammer 2007a) and olive perchlet (*Ambassis agassizii*) in the Lachlan River (McNeil *et al.* 2008a) have, for as yet unknown reasons, been spared from whatever combination of impacts has led to the disappearance of these species in other habitats. While the impacts of drought may impact upon these casino refuges, as they do elsewhere, individual casino refugia that are free from anthropogenic disturbance may shift to become ARK or polo club refugia. Similarly, casino refugia may not be drought refugia after all, and

then the impacts of drought may be disastrous. This was demonstrated by the complete desiccation, and possible loss, of a refuge population of purple spotted gudgeon (Hammer 2007a). Additionally, during early stages of drought, fish will have differing inter- and intra-specific abilities in retreating to refuge habitats and are likely to become stranded due to natural or man-made barriers before they are able to reach suitable refugia.

3.3 Deteriorating refugia condition under drought

Drought refugia are constantly changing entities, continually subject to the ongoing impacts of drought, despite their increased resistance potential compared to other habitats. As a result, the physical, chemical and biotic conditions in refugia vary significantly over time and in proportion to the severity, timing and duration of the drought. In the initial stages of isolation, overall conditions for fish within refugia are likely to be good, particularly in systems that are adapted to seasonal drought. More specifically, within refugia conditions are likely to be largely controlled by biotic factors such as predation, competition for habitat, food and spawning sites (Gasith and Resh 1999). As conditions dry there may be distinct shifts in macroinvertebrate assemblages, with drought tolerant taxa becoming dominant and a general shift towards opportunistic 'r-type' species that are tolerant of warm, low flow conditions (Boulton 2003; Gamito and Furtado 2009; McMahon 2002). These assemblage changes may in turn impact fish; particularly those with highly specialised diets (see Section 9.0).

As refuge areas further dry and contract, habitat complexity may also start to simplify as instream woody debris and undercut banks are left exposed. This resultant loss of instream habitat complexity may affect fish assemblages (Bond and Lake 2005). Over-crowding of refuge areas may also increase the intensity of intra- and/or inter-specific predation and competition (Matthews 1998). Limited movement and reduced choice of cover may lead to increased predation pressure in refuges, since decreasing volume of water within water bodies may mean aerial and terrestrial predators have potentially easier access to prey (Copp 1992).

Increasingly, the impacts of drought will begin lowering water levels, impacting on habitat and water quality conditions and increasing levels of abiotic disturbance upon resident biota (Closs *et al.* 2006; McNeil 2004) as outlined in previous sections. Extreme environmental pressures, such as hypoxia, may compound these interactions, since fish may be driven to the water's surface to use behavioural response mechanisms such as, aquatic surface respiration (Kramer 1987; McNeil 2004; McNeil and Closs 2007). Competition for resources may be further exacerbated, as a decrease in the volume of inhabitable water, following stratification, may reduce the overall area of available habitat and therefore increase the amount of overlap in microhabitat use (Copp 1992; Ingram 2009). Food resources may become difficult to obtain, with highly tolerant prey species residing in deeper hypoxic zones intolerable to fish for extended periods (Rahel and Nutzman

1994), increasing the effort required to access food resources.

Over-crowded conditions within refugia may also increase exposure and susceptibility of fishes to pathogens, parasites and diseases (Dove *et al.* 1997; Dove and Fletcher 2000) and increase the concentration of nutrients, metabolic waste and the probability of harmful cyanobacterial blooms (Gehrke *et al.* 1993). Confinement to isolated refugia habitat patches may also increase exposure to other toxic compounds, such as agricultural herbicides and pesticides such as malathion, endosulfan and chlorpyrifos and industrial pollutants that may enter the system, either accidentally or deliberately (Pablo and Hyne 2009). As water bodies dry, these poisonous compounds may become more concentrated and increasing water temperatures may exacerbate toxicity for fish (Patra *et al.* 2007).

Under advanced drying conditions, abiotic parameters take precedence over the biotic, driven by physical features such as the size and depth of the refugia, extent of the isolation, groundwater/rainwater inputs, substrate type, wind exposure and vegetation cover (Magoulick and Kobza 2003). Eventually, abiotic conditions can deteriorate to levels that remove fish species from the refuge assemblage (Arthington *et al.* 2005; Closs *et al.* 2006; McNeil 2004; McNeil and Closs 2007), creating the polo club assemblages outlined earlier (Robson *et al.* 2008).

These habitats will serve as key refugia for tolerant, mainly small bodied species, but of great concern is the ability for many introduced species such as oriental weatherloach, common carp, goldfish and mosquitofish to tolerate the most extreme conditions, and therefore polo club refugia in the MDB may act as refugia for undesirable species as well as rarer native species (McNeil 2004; McNeil and Closs 2007). Across the landscape, the majority of habitats eventually dry completely under severe drought pressure (Closs and Lake 1995). In such a scenario many refugia will disappear and by definition cease to perform the roles of refugia (if indeed, they ever were). Perhaps, under this scenario in the MDB, only the oriental weatherloach may persist; dormant and buried within substrate refugia, pending re-inundation.

However, those fishes that were able to seek out and persist within suitable refuge habitats, resisting the impacts of drought, must now rebuild viable populations and recolonise suitable habitats across their range wherever they can access the resources required for feeding, spawning and recruitment. The factors that enable species to rebuild viable populations following drought disturbance contribute to their resilience potential (Arthington *et al.* 2005). The resilience potential of fish species to recover is influenced by a wide range of factors that occur before, during and after drought disturbance.

4.0 Resilience of fishes under drought disturbance

4.1 Pre drought condition and anthropogenic impacts

Many of the factors that influence the resilience of fish populations following drought disturbance take effect long before the onset of drought. Largely, these are factors that generally support the maintenance of robust and viable populations across their geographic range. Population growth is dependent upon the number of individuals at sexual maturity, which in turn are able to successfully mate and produce larvae that are then able to disperse, settle and recruit (McGlashan and Hughes 2001). Hence, access to habitat types that facilitate the connectivity between each demographic step is essential (see Steneck *et al.* 2009 and references therein). The more widespread a species is, the greater the potential for local persistence (Taylor *et al.* 2006), whereas small populations may become highly fragmented and therefore physical and demographic connectivity is potentially severed (Knight *et al.* 2009). Low abundances could also elevate population extinctions (Boxall *et al.* 2002) and slow rates of population recovery (Hutchings 2000), especially if prior population genetic erosion or limited gene flow already occurs (Faulks *et al.* 2008; McGlashan and Hughes 2000; Vrijenjoek *et al.* 1992).

In terms of community stability with a system, each species performs a diversity of ecological functions; hence high species richness is often correlated with high functional diversity, and therefore greater ecological stability and resilience (see Tilman *et al.* 1996). Greater stability and resilience is additionally dependent on the ecological history of the region and species-specific characteristics (Holling 1994; Sankaran and McNaughton 1999; Walker *et al.* 1995). For instance, although the introduction of exotic species has increased the species richness of fish communities within the MDB; the functional capacity of the system at local scales is potentially threatened by the presence of recently introduced exotics like redfin perch, common carp and goldfish (Closs *et al.* 2006; McCarthy *et al.* 2006; McNeil 2004; Smith *et al.* 2007).

In pre drought conditions, the resilience potential of fish is influenced by their life-history traits, assemblage structure, resource availability (i.e. habitat and/or food), genetic structure and population growth patterns (Hutchings 2000; Hutchings and Reynolds 2004). These factors affect the general distribution, extent and structure of fish populations prior to drought, and following drought. They are also factors that are overwhelmingly linked to anthropogenic impacts which have also affected the ability of MDB fishes to deal with additional disturbances such as drought (Bond *et al.* 2008; Turner *et al.* 1994). For instance, river regulations across the MDB has lead to a myriad of impacts such as: *i*) habitat degradation, *ii*) loss of floodplain and wetland habitat, *iii*) loss of connectivity to the sea, *iv*) creation of migration barriers, *v*) the introduction of exotic species, *vi*) floodplain and riparian deforestation, *vii*) increased stock and agricultural land use, *viii*) increased water resource development and irrigation activities, and *ix*) increased water storage. These

factors, along with the potential impacts of climate change, all impact upon the potential for fish populations to be prepared for, resist and regenerate following drought (Collares-Pereira *et al.* 2000; Cowx and de Jong 2004; Dove and Fletcher 2000; Gehrke and Harris 2001; Lucas *et al.* 2009; Miller *et al.* 2007).

While no pre-European records of fish distribution and abundances are available (although potentially exist within aboriginal middens if excavated and analysed carefully) it is generally accepted that current numbers of native fish across the Basin exist at somewhere around 10% of their pre-European abundances (Lintermans 2007). A number of species have undergone fragmentation and/or extreme contractions in their distribution across the basin since European settlement. These include species such as: southern purple spotted gudgeon, olive perchlet, flatheaded galaxias, Murray hardyhead, trout cod (Maccullochella macquariensis), Macquarie perch, freshwater catfish and at more local scales, the southern pygmy perch and Yarra pygmy perch, river blackfish and possibly estuary perch (Macquaria colonorum), congolli (Pseudaphritis urvilii), common galaxias (Galaxias maculatus) and a range of estuarine species. For example, the southern purple spotted gudgeon has become locally extinct within the entire Murray drainage, with only a single small population persisting (pre drought) in South Australia (Hammer 2007a.). Similarly, the olive perchlet, once widespread across the entire MDB is now virtually extinct, with only a single small population remaining in the Lachlan River (McNeil et al. 2008a.). Across their ranges, many species have undergone high levels of fragmentation, with remnant populations persisting in small isolated communities (McNeil and Hammer 2007). For example Murray hardyhead persist in a very few small areas that are highly fragmented and isolated (Wedderburn et al. 2007; Wedderburn et al. 2008). Others still appear to be widely distributed, but have become far less abundant than historical records suggest, prompting leading state, territory and federal government agencies to list 26 of the 46 native MDB fishes as either rare or threatened species (Lintermans 2007).

Anthropogenic modification is already acting as a ramp disturbance on these species with the most impacted being restricted to anthropogenic-type refuge habitats (e.g. built habitats such as weirpools or artificial channels) where they can resist the impacts of this disturbance (Robson *et al.* 2008). The impacts that arise from drought are therefore likely to add a compounding pressure to habitats that have already become constricted and impoverished as a result of human-induced influences. Thus, drought has the potential to significantly diminish the quality of these critical refugia. For example, the last known population of southern purple spotted gudgeon in the Lower Murray were found restricted in a single drain as a result of human-induced modifications to their preferred habitats. However, this last refuge has now become completely desiccated during the recent drought (Hammer 2007a.).

Threatened, isolated fish populations in the Eastern Mount Lofty Ranges have little chance of

recolonisation from the wider catchment and are therefore a high conservation value community. In this region, isolated populations of river blackfish, southern pygmy perch and mountain galaxias, all significantly impacted by water resource development, have come under threat from drought (Hammer 2007b; Lintermans and Cottingham 2007; McNeil and Hammer 2007). In the Lower Lakes similarly isolated and anthropogenically impacted populations of Yarra pygmy perch and Murray hardyhead have come under the risk of local extinction through the recent drought (Lintermans and Cottingham 2007). Populations of Murray hardyhead, confined to only a few off-channel lakes through river regulation, have crashed under recent drought conditions (Lintermans and Cottingham 2007). There is a clear pattern emerging (under the recent drought) of drought impacts presenting a stronger threat to those species already heavily impacted by anthropogenic development. The impact that this will have on the recovery of these populations following the drought remains to be seen, but it is likely that the pre drought resilience potential of these populations has been greatly reduced by pre-existing anthropogenic impacts. This has been described as a 'double whammy' impact leading to the loss of innate resilience in fish populations and increasing the pressure of drought disturbance (Bond *et al.* 2008).

4.2 Within-drought resilience factors

The key factor influencing the resilience of fish during drought is their ability to resist its impacts within refugia (as previously outlined), as this determines the suite of species that are able to recover. However, a number of other within-refuge factors, influencing resilience potential, are not directly linked to resistance by traits of individuals and/or groups of fishes. These factors largely relate to the ability of fishes to maintain viable populations during drought, either within refugia, or by taking advantage of opportunities (such as small flows, or periods of local connectivity during diminished wet seasons), to relocate to more favourable waterbodies.

There may be some potential for fish to maintain resilience strength throughout drought as long as flow conditions (Humphries *et al.* 1999; Junk *et al.* 1989; Puckridge *et al.* 2000), seasonal factors, such as temperature (Danilowicz 1995; Humphries *et al.* 1999) and spawning site availability (King *et al.* 2003) coincide with the spawning requirements of a given species. Maintaining or increasing population-building capacity also depends on satisfying recruitment requirements such as the availability of suitable receiving habitat for larvae and juvenile rearing (King 2004; King *et al.* 2005), sufficient quantity and quality of food resources (Boulton 2003) and limited competitive and predatory interactions (Thome-Souza and Chao 2004). In connected systems, recruitment success is influenced by the number of locally produced larvae, plus larval settlement from elsewhere, minus the total number of locally released larvae (e.g. downstream larval drift) (Botsford *et al.* 2009). However, in isolated systems, larvae recruitment is solely reliant on locally produced larvae. Consequently, life history traits, such as rapid growth rates, early age to sexual maturity, high

fecundity and lower longevity allow some species to rapidly exploit available resources (Holling 1994; Lobon-Cervia 2009) and ensure opportunities are maximised for population growth (Larkin *et al.* 2009).

For some species, spawning is triggered during warm, low to no-flow conditions, which are common within drought refugia. In the MDB, olive perchlet have been found to spawn under very low flow conditions once temperatures exceed 23°C (McNeil *et al.* 2008a). A range of small-bodied species, particularly those that utilise floodplain and backwater habitats, have been found to spawn and recruit under low flow conditions (Balcombe and Arthington 2009; Humphries *et al.* 1999) and are more likely to possess within-refuge recruitment capacity. Fecundity however, is often lower for these species, which may result in relatively slow population growth potential. Alternatively, species such as bony bream and mosquitofish have generalist reproductive requirements and high fecundity and are therefore able to regularly produce large numbers of offspring within drought refugia (Growns 2004; Tonkin *et al.* 2011).

Being short lived these smaller bodied species are more likely to rely on within refuge spawning and recruitment capacity to persist throughout periods of drought. This high dependence on within refuge recruitment has implications in habitats where competition and/or predation pressures are particularly high, such as shrinking refuge pools. As a result, a range of interacting biotic variables become important for the maintenance of resilience capacity during drought periods and the cumulative impact of these variables within drought refugia are likely to be highly site specific. The potential for smaller species to maintain resilience potential during drought may require the presence of refuge habitats where predators and/or competitors are excluded or at a disadvantage (Closs *et al.* 2006; Rosenberger and Chapman 2000). Often, the mechanisms underlying such exclusion are abiotic (e.g. microhabitat structure) and therefore, the complexity of biotically determined resilience factors is made more complex by interacting environmental factors (McNeil 2004).

As opposed to low flow spawners, a range of species in the MDB possess spawning and recruitment traits that are closely linked to and often dependent upon high flow conditions (Humphries *et al.* 1999; Koehn and Harrington 2005; Koehn and O'Connor 1990; Puckridge *et al.* 2000). In this way, species such as golden perch and common carp are able to utilise flow cues to access newly inundated floodplain resources such as larval/juvenile habitat and food (Balcombe and Arthington 2009; Humphries *et al.* 1999; Humphries *et al.* 2002; King *et al.* 2003). Diadromous species in the MDB frequently rely on flow cues to trigger spawning, and to provide access to and facilitate movement into marine environments (Koehn and O'Connor 1990; McNeil and Hammer 2007b). Equally, some introduced species also utilise flow cues to trigger movement and spawning, for example redfin perch show large spikes in recruitment directly following winter flows (McNeil *et al.* 2011c), while common carp form large spawning aggregations in response to flow

increases (Smith and Thwaites 2007).

Within drought refugia, these cues are often not present or greatly reduced, requiring adaptability within these species to enable some level of spawning and low flow recruitment. In Lake Eyre Basin refugia, golden perch were found to recruit at low levels during seasonal drought, even though flood mediated recruitment events are far more significant (Balcombe and Arthington 2009). Equally, common carp are able to respond to very small pulses of flow within drought refugia and produce large numbers of offspring during these small events (McNeil *et al.* 2011a).

For longer lived species, the short-term need to spawn and recruit within refugia is reduced. However, species with inflexible or flow related spawning requirements, must possess the longevity required to wait out drought periods, and subsequently the ability to reproduce when appropriate high flow conditions return (Collins and Anderson 1999). However, extreme intervals between flooding and rewetting are likely to restrict reproduction and recruitment, potentially constraining the capacity to rebuild populations. Therefore, life history traits such as slow growth rates, late age to sexual maturity, low fecundity, higher longevity and adaptive traits such as gonadal re-absorption, allow for conservation of resources during drought periods (Baker *et al.* 2009) and may support the persistence of populations until rewetting. Combined with the resistance traits of fishes, these within refuge resilience processes determine the status of species within post drought assemblages and will largely govern the potential for species to recolonise and rebuild viable populations across their previous distribution range once connectivity resumes.

4.3 Post drought resilience factors

We have determined that many of the factors that influence the resilience of fish to drought disturbance relate to the pre drought condition and the degree of non drought disturbance as well as the capacity for species to resist drought impacts and maintain viable populations, and even low level recruitment, within drought refugia. These resilience factors relate to the capacity of refuge habitats to support the functional processes that sustain a supply of potential colonists (Robson *et al.* 2008). If these components are not satisfied and no recolonisation potential remains post-drought, then even if populations persist within refugia during drought, they may end up resembling isolated 'living museums' of past conditions (Robson *et al.* 2008).

Once the yoke of drought disturbance is lifted, improved conditions will generally allow previously isolated waterholes to become reconnected once more. Reconnection allows fish to disperse into newly inundated habitats, exploit food resources and rebuild populations (Balcombe *et al.* 2006). Yet few studies have investigated the mechanisms underpinning the resilience of fish communities following drought at broad, landscape scales. For most obligate-aquatic organisms, the ability to recolonise is dependent upon the species' vagility and their ability to disperse into newly inundated areas (Griffiths 2006). It is also dependent upon the spatial configuration and types of drought

refugia. In particular, the distance between refuge and receiving habitats, plus the degree and timing of connectivity, are important factors in the recolonisation and resumption of broader distributional ranges following drought (Davey and Kelly 2007; Sheldon and Thoms 2006a). In general, recolonisation tends to decline with increasing distance from refugia (Davey and Kelly 2007).

There are often great differences in the recolonisation pattern of freshwater fish species following drought disturbance and contraction to refugia, with each individual species possessing a distinct recovery pattern. For example, species such as bony bream and spangled perch are known to recolonise entire catchment areas immediately on reconnectivity, even under during relatively low levels of within channel flow (McNeil et al. 2008b). A range of other species, including golden perch, Murray rainbowfish and Murray hardyhead will respond much more slowly, requiring successive seasons and/or larger areas of connected habitat to recolonise the same area. Alternatively some species show very low potential for recolonising their former range even with successive years of reasonable connectivity (McNeil and Schmarr 2010). These findings are supported in the MDB for species such as carp gudgeon, which move very slowly across larger landscape scales, rendering them susceptible to local extinctions as a result of drought (Perry and Bond 2009). For some fish (and larger sized macroinvertebrates), it may take hours to weeks to travel into rewetted reaches, depending on their proximity to perennial waters (Larimore et al. 1959). Recolonisation may also depend on species specific behavioural responses to the direction of flow upon rewetting. Magalhaes et al. (2007) found that there is a marked tendency for species richness to increase in downstream reaches following rewetting, since downstream flow generally aids dispersal for most species. However some species are more likely to colonise upstream wetted reaches (Davey et al. 2006) and others may move out to colonise areas along lateral gradients (Balcombe et al. 2007; Roach et al. 2009).

Hence, the spatial arrangements and heterogeneity of habitat patches and the possibility of intervening barriers might further constrain fish recolonisation pathways in post-drought conditions. For example, waterfalls create natural physical barriers, restricting gene flow between populations of the fly-specked hardyhead (*Craterocephalus stercusmuscarum stercusmuscarum*) (McGlashan and Hughes 2000); while man-made weir structures hinder the movement of Murray hardyhead during normal (in-channel) flow periods in the Lower Murray (Wedderburn and Walker 2008). Large accumulations of migrational species below large weirs are a common occurrence across the MDB following seasonal flows (Mallen-Cooper 1999) leading to the widespread implementation of fish passage facilities throughout the MDB (Barrett 2008). Given that the recolonisation of catchments following drought is often linked with spawning responses, access to suitable spawning areas is important during this post-drought phase, particularly for species with highly specialised spawning habitat requirements. Examples include wetland or vegetation dependent spawners such as

southern pygmy perch, flat-headed galaxias, olive perchlet and gudgeon spp. (Closs *et al.* 2006; Humphries *et al.* 1999). In many cases, longitudinal connectivity must be linked with lateral pathways to access floodplain and wetland habitats for these species and this may require high flows and even flooding (Graham and Harris 2005).

Similarly, habitat and food resources must also become available within receiving habitats both for the immigrant adults and for newly spawned recruits. Presuming that most of these receiving habitats will have become completely desiccated during drought, the re-establishment of these resources will depend upon their own resistance and resilience mechanisms under drought disturbance. Dormant life stages such as eggs, seeds or rhizomes, or ability to utilise refugia such as moist subsoil and crayfish burrows that have resisted drought, may allow rapid response following re-inundation and the ability to rapidly become abundant (Boulton 2003; Brock *et al.* 2003; DWLBC 2006). Therefore, the area of inundation and the re-wetting of specific habitat types such as floodplains may be very important to the resilience of fish populations (Balcombe *et al.* 2007). These processes may also have temporal dimensions, with a number of seasons likely to be required for rebuilding population size, especially for less fecund species or those that emerge from drought with greatly reduced population numbers.

Even once former ranges are re-established, and populations are rebuilt, the impacts of drought may still be evident. For example, flannel mouth suckers (*Catostomus latipinnis*) still bear the genetic impacts of historical drought events that reduced their population to only a few individuals millennia ago (Douglas *et al.* 2003). Furthermore, recovering fish populations must once again contend with the anthropogenic impacts that impacted on pre drought communities. Potentially, new anthropogenic impacts may have occurred as a result of drought conditions, for example, firewood removal from newly desiccated habitats will reduce the amount of woody debris available as habitat and hence constrain the rebuilding of populations. The use of dry wetlands and floodplains for agriculture may greatly impact on seed banks, rhizomes and egg masses within the soil reducing the food and habitat resources available to fish post-drought (Bond *et al.* 2008).

5.0 Conceptualising resilience to drought disturbance

This review of literature has provided an array of information that enables us to begin conceptualising drought impacts on fish in the MDB and what factors are likely to be important influences in maintaining the resistance and resilience of fish populations. As outlined in a previous section, the nature of drought is not constant, but rather a seasonal press disturbance, with impacts that gradually intensify with the dry season until it is relieved, to varying degrees, during the intermittent wet season (if one occurs). Under supra-seasonal drought, the influence of these seasonal drought cycles become increasingly harsher, as a multi-year drought intensifies in a ramp disturbance (Lake 2000; Lake 2003). Equally, resistance and resilience factors that are important for fish are not constant in their nature, but come into play as these cycles of seasonal drought ramps up.

In an effort to conceptualise the heterogeneity of impacts, resistance and resilience factors were attributed to the specific phases of the seasonal drought cycle (Figure 2). Variables that are important before a drought occurs are allocated as 'pre drought resilience' factors within the conceptual model. They are thus important during the preliminary phase (Wet Season 1) and include ecological characteristics such as: the general abundance of the species, the patchiness of a population across its range and the breadth of its distribution across the MDB. Overall, these variables tend to operate at large, landscape scales. These ecological characteristic factors are important for the viability of populations regardless of impacts of drought disturbance and can often be heavily impacted by anthropogenic impacts such as the modification of habitats and river flows, catchment land use, harvesting and the introduction of exotic species. Thus anthropogenic factors that influence the 'starting point' of conceptual models may heavily influence the ability of species to meet the requirements of resistance and resilience during drought.

Variables that are important early in the seasonal drought cycle are listed within the early drying phase (Figure 2). They predominantly represent key resilience factors, related to the ability of fish to passively or actively inhabit refugia and their susceptibility to biotic factors that influence the early stages of habitat contraction. Structural and biotic impacts are important factors during this phase, in particular, reduced availability and diversity of habitat and/or food resources, and increased predation and competition pressures as a result of overcrowding.

During the late drying phase, conditions within refugia deteriorate at varying degrees (depending on the nature of the refugia) and abiotic variables then become increasingly important in structuring the fish community (Figure 2). Equally, the individual traits of each species may strongly influence the way that drought impacts upon them. This phase is characterised by a dependence on resistance traits such as environmental tolerance to various water quality parameters and susceptibility to disease. In addition, resistance traits related to ability to spawn and recruit under low or no flow conditions will be important for short lived species, meaning longevity itself is an important resilience trait for species confined to refugia.

The post drought phase (e.g. Wet Season 2) of the seasonal cycle is highly variable (Figure 2). Under normal seasonal cycles, this may provide widespread connectivity and catchment inundation and resilience factors will become increasingly important. Yet under supra seasonal droughts, connectivity may not happen at all and resilience factors will predominantly fail. However, even during supra seasonal droughts, small periods of reconnectivity, and possibly even re-inundation of key spawning and feeding habitats may occur, that help to build resilience. The capacity for fish to migrate rapidly and recolonise new habitats and to spawn/recruit become increasingly important during the post-drought phase. Therefore, post drought recovery depends upon recolonisation potential, specificity of spawning habitat and food resource requirements, and dependence on rarely inundated habitats, such as wetlands or floodplain habitats (Figure 2).

For each phase, the success or failure of each species to satisfy their resistance and/or resilience requirements will determine their ability to maintain viable populations either throughout and/or following drought disturbance. For instance, while species that are evenly distributed across a landscape and highly abundant may have a greater potential to access a range of refugia, they may still succumb to predation pressure or poor water quality as the drought progresses. Alternatively, other species may locate refuges, and then survive refuge conditions, but possess very poor abilities for rapid recolonisation, or the ability to wait for floodplain inundation episodes to occur before spawning and rebuilding populations. Hence, the satisfaction of the various resistance and resilience requirements and the interaction of biotic and abiotic impacts with species traits are critical to their overall resilience and ultimate recovery (Figure 2).

A second model has therefore been developed to account for continuity of seasonal cycles (Figure 3). Here success (or failure) of resistance and resilience processes still drive fish assemblage and population structure, but individual seasonal patterns also have the potential to *i*) force fish populations into extended periods of isolation (as under extreme drought), or *ii*) provide ongoing periods of good connectivity (as for wetter periods) or *iii*) to enable them to vary dynamically under more realistic patterns of variable degrees of connectivity and isolation. Under this conceptual model, failure to meet resistance requirements will lead to localised extinctions of certain species. On the other hand, success (or failure) in satisfying resilience requirements, both within- and/or during post-drought phases, dictates whether populations are likely to be maintained, expand or fail under any given sequence of seasonal cycles. This model can be then run for individual species to determine the likelihood of surviving drought impacts. This model can also be used for known assemblages in specific habitats (i.e. with a measured fish assemblage structure), or for fish functional groups and/or guilds that may have similar resistance and resilience traits.

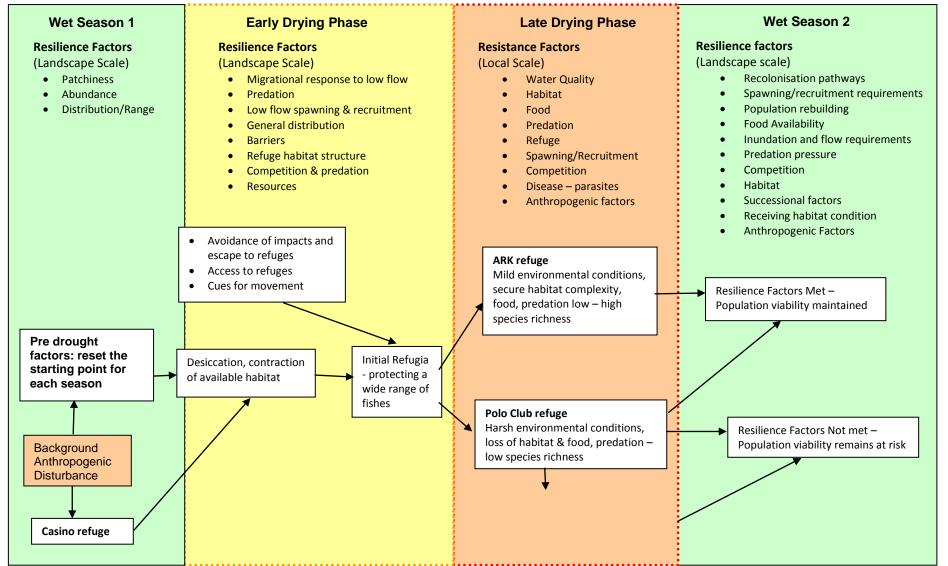


Figure 2. Conceptual framework outlining resistance and resilience factors through a seasonal drought period. A supra seasonal drought would string a series of these seasonal drought periods together with new starting points and accumulating impacts (greatly reducing potential) by the second wet season.

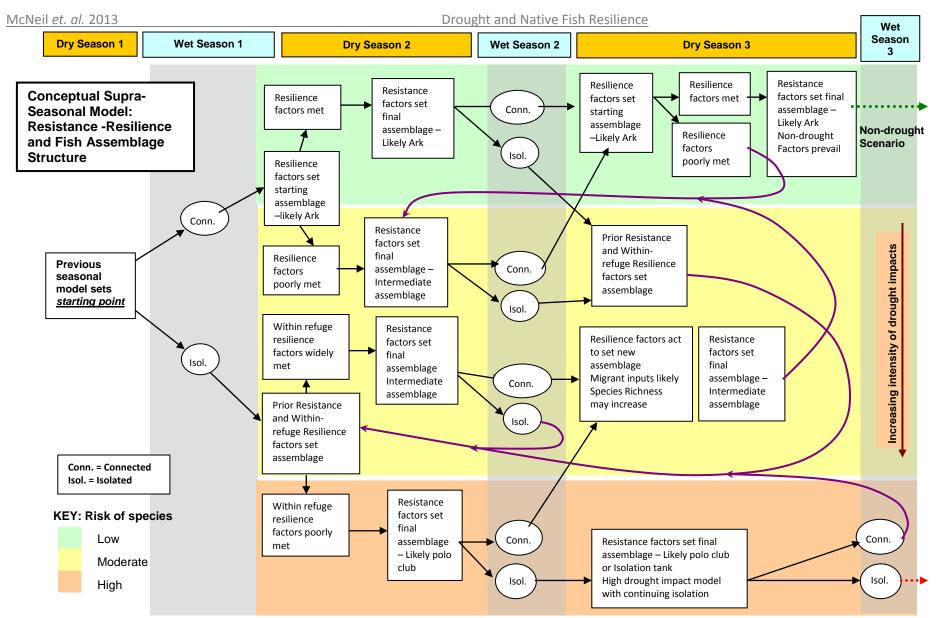


Figure 3. Conceptual diagram outlining the responses of fish assemblages through consecutive dry and wet seasons, including drought and nondrought sequences. Conn. = hydrological connectivity across habitats, Isol. = habitat isolation. Arrows show pathways through model.

Within this conceptual framework (Figure 3) more complex model units can then be constructed. By applying specific data related to species' attributes, traits and/or tolerance thresholds, more detailed estimates on the likelihood of populations and/or assemblages surviving various patterns of drought disturbance can be determined. If conducted for specific habitats (or collection of habitats), it should then be applicable across a wide range of scales, providing the potential to combine a number of individual models run for each refuge habitat; either within a catchment, and/or a management unit. Hence, the more detailed data available regarding resident fish species and local habitat and ecological characteristics, the better the predictions such a model may make in terms of determining the resilience of fish species, populations and/or assemblages under a range of possible scenarios.

This conceptual model (Figure 3) is based upon a serious of multiple seasonal units, which are strung together under the duration of supra seasonal drought (n.b. with increasingly stronger drying phases and weaker intermittent, wet season influences). At the end of each cycle, various species may have either succeeded or failed to meet the various resistance and resilience requirements. Under 'normal' conditions, post drought resilience is more likely to be easily met. However, under supra seasonal drought, the diminishing or complete loss of connectivity of habitats between seasonal drought cycles means that the ability for species to meet their resistance and resilience traits will become much more variable. This will influence the final structure of refuge assemblages, effectively re-setting the next seasonal drought cycle to a new *starting point* (Figure 3). This new starting point will then be defined, not only by the structure of the final refuge assemblage structure, but also by the water quality conditions and resource availability that existed at the end of the previous cycle.

In reality, each successive seasonal drought cycle varies across this range. Some seasons may be defined by continual disconnectivity, while some seasons are defined by localised or lower levels of connectivity. Therefore, models of supra seasonal drought will be characterised by successive strings of particularly dry phases with poor connectivity, while wet phases will be characterised by strong periods of reconnectivity and a greater extent of inundation (subject to water availability and flow regulation). Conceptual models of resistance and resilience must be able to account for these extended strings of seasonal models, where each successive seasonal cycle is inherently linked to the previous cycle. In addition, each intermittent wet phase must consider the potential to either break the drought, or to force fish back into another cycle of within refuge isolation (and potentially anything in

between these extremes). Similar strings of wet and dry season factors have been successfully used to model native fish populations and climatic impacts previously for sites in the MDB (Perry and Bond 2009).

The impact of drought on fish assemblages can be modelled by running various drought scenarios and species assemblages through the successive phases and success (or failure) of resistance and resilience factors can be used to predict the impact for each species. The conceptual model (Figure 3) can be populated with specific assemblages and whatever data or level of information exists for the given assemblage or constituent species. Under any given scenario, threshold data from a specified site can be used to determine the success or failure of each species in meeting their requirements. The model therefore allows the testing of various scenarios and assemblages to determine potential susceptibilities and/or failure points for valuable species, or at a minimum to identify high risk species or thresholds that can assist in managing populations during drought.

Furthermore, the generalised nature of the conceptual model (Figure 3) allows it to be transferred across habitats and scales. For instance, it can either be applied to an individual waterhole, or to a broad scale network of habitats at the catchment or landscape level. Constituent fish species can be accordingly used or removed for different communities and local data can be used to develop thresholds and impacts as well as habitat variables and species' traits. The conceptual framework (Figure 3) is merely a first step in developing other models that can be informative and useful to scientists and managers. However, the population of these models with empirical data, as well as careful consideration as to the nature of various thresholds and responses, is still required. Long term data sets of fish assemblage and population structure, hydrology, habitat and water quality should be applied to this framework in order to validate and develop these models and to ensure applicability to modelling and predicting the impact of drought on MDB fish populations.

6.0 Qualifying drought responses in MDB fishes

6.1 Functional Response Groups and Guilds

While previous sections have outlined many of the important factors influencing the resilience of fish communities to disturbance, particularly drought disturbance, there is little information regarding general groups or suites of fish species that may be impacted by, or respond to, drought in similar ways. The presence of such groups for which particular factors may be generalised, is likely to be of significant interest to those who research, or manage, aquatic habitats under drought conditions (Lintermans and Cottingham 2007). While there is no known published attempt at investigating the presence of drought response groups in fish, significant effort has been made to develop guilds based on various life history traits, many of which are likely to be directly applicable for fish resilience (see Welcomme *et al.* 2006). Furthermore, researchers have made some attempts to classify and group other biota such as vegetation and aquatic invertebrate communities in terms of their response to drought.

The reasons that certain taxa respond in a predictable fashion to environmental changes, such as drought, is usually a function of their life history, behaviour, morphology, or other adaptations (Lytle and Poff 2004). Life history adaptations may include the synchronisation of life cycle events, such as reproduction and growth, to specific flow regime events. Other organisms have evolved morphological adaptations, such as anoxia tolerance, that allow them to persist throughout certain flow conditions. Alternatively, others use behavioural adaptations that allow an immediate reaction to certain flow conditions, via environmental cues. For example, resistance factors (e.g. physiological thresholds) and resilience factors (e.g. seed dispersal and germination characteristics) have previously been used to classify aquatic plant communities (van der Valk 1981; van der Valk and Davis 1980) and highlighted the significance of 'environmental sieves', or filters (see Lytle and Poff 2004; Poff 1997) in determining the survival and/or arrival of plants within marsh communities. Similar trait-based classifications were used to predict the responses of plant communities to disturbance (Noble and Slatyer 1980). Certain traits are expected to vary in response to environmental variability (e.g. changes in climate and/or precipitation), and can therefore provide a mechanistic understanding of their response to disturbance processes such as fire (Bradstock and Kenny 2003; Gasith and Resh 1999; Pausus 1999).

Drought, as a disturbance, can also be expected to inflict environmental filters on

aquatic communities from the onset, which will change and no doubt intensify as the drought develops. In particular, large-scale physio-chemical habitat filters may influence regional composition of organisms, whereas biotic interactions potentially filter the local community composition (Lytle and Poff 2004; Poff 1997). Magalhaes *et al.* (2007) described the recovery patterns of fish following drought disturbance in the Mediterranean Basin. In this study, the abundance of some species decreased within-drought, whereas the abundance of other species increased. There were also notable declines in the abundance of some species during post-drought conditions, whereas the abundance of others increased. However, the available biological information essentially failed to unify the species within each response group. As a result, it remains difficult to identify particular traits or groups of species, which may be especially vulnerable to the environmental filters imposed by drought.

Most organisms, including fish, have been characterised into guilds defining the way groups of species exploit environmental resources in the same way (Root 1967). For instance, when studying community shifts in estuarine assemblages that are exposed to drying conditions, fish are often assigned to guilds that describe various life history modes (Elliot *et al.* 2007; Franco *et al.* 2008; Martinho *et al.* 2007). Important biotic variables that shape the resistance of fish assemblages may simply be captured using feeding mode functional groups, especially at finer, local scales (Roach *et al.* 2009). Trophic guilds go further by providing information on feeding modes, geographic range and predator-competitor interactions (Main *et al.* 2007; Tales *et al.* 2004). Other guild types may be more applicable since they attempt to classify fish incorporating life history modes, feeding modes, specific habitat and microhabitat associations (e.g. flowing versus standing water bodies, pools versus riffles) and behavioural adaptations (e.g. migration and/or dispersal behaviour) (Welcomme *et al.* 2006). However, they are often highly technical and complex so it may be difficult to generalise or apply those guilds to ecological or management problems.

Classification of reproductive functional groups also considers the cues and conditions conducive to recruitment (Franco *et al.* 2008), which provides a means of determining the potential resilience of species. Several classifications of reproductive guilds of native MDB fishes are already proposed (Growns 2004; Humphries *et al.* 1999; Schiller and Harris 2001b). These reproductive guilds have been based on various life cycle adaptations such as cues required for spawning, timing and duration of the spawning period, fecundity, egg development, larval feeding and parental care.

McNeil (2004) produced drought tolerance 'clusters' using a range of MDB fishes

based on various behavioural and physiological tolerance indicators and respiratory modes. These groups represented different abilities for tolerating warm, hypoxic conditions and were directly related to the susceptibility of those species to the impacts of seasonal drought. Thermal guilds have been developed to capture physiochemical habitat variables that are likely to reflect species resistance strength (Lappalainen and Soininen 2006; Magnuson *et al.* 1979), although these generally relate to 'optimal' temperatures as opposed to limiting temperatures that are likely to be more important during drought (Lappalainen and Lehtonen 1997). Any use of guilds as an approach to drought modelling must be undertaken with caution due to the potential for differences in the individual traits, responses and impacts for each species, particularly under the cloak of unquantified anthropogenic impacts that may exist independently of drought, yet strongly influence survival and recovery. Any attempt to formulate guilds for this purpose must undertake a rigorous process of accumulating individual species data to verify their formation.

6.2 Drought response groups for fishes of the MDB

To investigate the possibility that distinct guilds (or groups) of fishes may exist in the MDB based on their susceptibility to drought impacts, the authors attempted to identify species' traits and key ecological factors that relate to drought impacts and the ability of species to survive and respond under a framework of climatic variability and harshness. The available literature, used to develop the current review, provides a range of information regarding the life history traits of MDB fishes that may contribute to, or detract from, their various potential in resisting the impacts of drought, and in recovering to re-establish viable populations following drought. The literature sources provide varying levels of detail on species' traits, ranging from specific biological and threshold data, through to estimations based on observational and expert opinion. While the available knowledge for some species is very poor, others have a relatively comprehensive and reliable degree of information regarding key traits and ecological factors. Therefore a range of available information on ecological characteristics, life history traits, tolerance thresholds and ecological threats has been collected for the entire native and exotic fish species recorded as present in the MDB (summarised in the tables found in Section 9.0).

Within drought periods, key biological *resistance* traits are likely to provide the greatest survival potential and tolerance to abiotic variables, such as *i*) low flows, *ii*) low dissolved oxygen levels, *iii*) high salinity, *iv*) high temperatures, *v*) greater adaptability to alterations in food availability and/or competition-predation

interactions. Accordingly, physiological traits related to these abiotic variables and a species' adaptability to food availability and competition-predation interactions are likely to be important factors determining whether or not a species can meet the 'requirements' for surviving drought impacts.

In addition, a number of non-drought (e.g. pre drought or post drought) factors relating to the initial ecological status of a species may influence species resistance and resilience. These factors reflect pre-existing factors, such as the presence of historical anthropogenic impacts that may interact with direct drought impacts on population survival. However, it is important to note that these are not species' traits, but instead relate to the ecological history of that species in the MDB and are included in this analysis because they may be influential in determining the success (or failure) of species in surviving drought impacts. Several key questions were therefore considered that addressed: species abundance (e.g. if a species is present does it tend to be highly abundant?); distribution (e.g. how widespread is the species across the MDB?) and patchiness (e.g. at any given site within its range, what is the likelihood of the species being present?) of populations. Furthermore, life history traits, such as longevity, age to maturity, spawning requirements, spawning specificity (e.g. general versus highly specific spawning requirements), dispersal ability and fecundity are also included, as they are factors that are likely to be particularly influential to species' resilience potential. During post- (and pre-) drought conditions, these resilience traits come to the fore, as they potentially provide the ability to recolonise and rebuild populations.

The success or failure for these factors to convey resistance and resilience are intricately linked with the characteristics of each specific environment, and therefore, in order to be integrated into conceptual and empirical models, must be linked to the specific environmental scenarios for the target system (see McNeil *et al.* 2011b). Equally, data such as population structure (the presence of recruitment and long lived, fecund individuals) is likely to be a strong determinant of survival at local scales. For the purpose of determining drought response groups, resistance and resilience factors are generalised at the scale of the MDB to support Native Fish Strategy (NFS) objectives. This approach also assumes that when populations are present, population structure is sound, although this may be precluded somewhat by the ecological factors of abundance, distribution and patchiness that are included here.

6.3 Scoring Resistance and Resilience Factors

Accordingly, drought factors were separated into resistance and resilience factors based on their contribution towards a population surviving the direct impacts of drought versus their contribution to the maintenance of viable populations. This approach allowed scoring to be integrated into the conceptual model outlined earlier (Figure 3), and supports the development of empirical scoring to establish success or failure of a species (or assemblage) throughout seasonal drought sequences.

A total of 30 common fish species from the MDB (Table 2) were selected because sufficient and reliable information existed in the literature (see Species Information Tables: Table 5). Species specific resistance/resilience traits and ecological characteristics were scored across a constant scale between 0 and 6 (Table 3).

The higher modality (i.e. score value of 5 or 6) was given to the expression of traits that were considered to enable better resistance and resilience to drought, while lower modalities (i.e. score values of 0, 1 or 2) represented poor potential for tolerating drought. This six-stage scoring system allowed the representation of high or low adaptation to drought (6 and 1), as well as providing representation of moderately high (4 and 5) and moderately low (2 and 3) adaptiveness. Importantly, a middle score value of 3 was used in the case of *i*) no data, or *ii*) for values with low confidence or *iii*) for situations where species' traits were neither adaptive nor prohibitive to their resistance and resilience to drought. This score was applied based upon the collective agreement of the authors and in consideration with data from congeneric species.

Resistance factors were defined as: physiological tolerances to low flows, high temperatures, low dissolved oxygen, and salinity and biological adaptabilities to predators and diet that may have impact within refuge habitats. *Low flows* scores range from 1 (intolerant of low-flow conditions) to 6 (prefer low flow conditions). *Temperature* scores range from 1 (upper temperature thresholds < 24°C) up to 6 (upper temperature thresholds > 38°C). *Dissolved oxygen* scores range from 1 (tolerate DO levels > 5 mg L⁻¹) up to 6 (tolerate 0 mg L⁻¹). *Salinity* scores range from 1 (< 12, 000 mg L⁻¹) up to 6 (> 38, 000 mg L⁻¹). Two biological parameters were also considered as resistance traits and include: *predator susceptibility* scores ranging from 1 (highly susceptible to predators) to 6 (key predator and non-susceptible) as well as *feeding specificity* where scores range from 1 (highly specialised diet requirements) to 6 (generalist diet requirements). In addition, pre drought ecological factors such as a measure of *abundance* included scores ranging from 1 (low

abundance if species is present) to 6 (high abundance if species is present); *distribution* includes scores ranging from 1 (not widespread across the MDB) to 6 (widespread across the MDB) and *patchiness*, which defines the level of population fragmentation and likelihood of a species being present within any given site across its MDB range with scores ranging from 1 (highly fragmented populations) to 6 (non-fragmented populations).

Resilience traits summarise ecological variables that describe the resilience of fish species in pre-, within- and post-drought conditions. Reproductive variables encompassed: *longevity* which defines typical maximum lifespan includes scores ranging from 1 (1-2 yr lifespan) up to 6 (> 15 yr lifespan); *age to maturity* where scores range 1 (< 6 months to breeding age) up to 6 (> 5 years to breeding age); *no-flow spawners* which defines the ability to spawn within low-flow or cease-to-flow conditions, with scores ranging 1 (no ability) to 6 (very capable); *spawning constraints* which provides a measure of species-specific spawning needs in terms of flow, seasonality, habitat type and so on, with scores range from 1 (highly specific needs) to 6 (no-specific needs); *dispersal ability* which defines a species' vagility with scores representing 1 (poor vagility) to 6 (very high vagility) and finally *fecundity*, which defines the number of potential offspring where scores of 1 (100's eggs) up to 6 (100, 000's eggs or 100's live young). These variables were based upon existing data.

Table 2. Common fish species of the Murray-Darling Basin (from Lintermans 2007). Conservation listings are: C = common; L = listed as state or federal conservation concern (vulnerable and higher), prior to 2006; R = recently identified as a conservation concern at IUCN workshop Adelaide, 2010; and I = introduced species.

Common name	Scientific name	Conservation status					
Barred galaxias	Galaxias fuscus	L					
Two-spined blackfish	Gadopsis bispinosus	L					
Rainbow trout	Salmo trutta	I					
Macquarie perch	Maccullochella macquariensis	L					
River blackfish	Gadopsis marmoratus	R					
Yarra pygmy perch	Nannoperca obscura	L					
Trout cod	Macquaria australasica	L					
Mountain galaxias	Galaxias olidus	С					
Olive perchlet	Ambassis agassizii	L					
Murray hardyhead	Craterocephalus fluviatilis	R					
Common galaxias	Galaxias maculatus	R					
Southern pygmy perch	Nannoperca australis	R					
Purple-spotted gudgeon	Mogurnda adspersa	L					
Dwarf flathead gudgeon	Philypnodon macrostomus	С					
Flathead galaxias	Galaxias rostratus	R					
Congolli	Pseudaphritis urvilii	R					
Freshwater catfish	Tandanus tandanus	С					
Silver perch	Bidyanus bidyanus	L					
Australian smelt	Retropinna semoni	С					
Murray cod	Maccullochella peelii	L					
Redfin perch	Perca fluviatilis	I					
Golden perch	Macquaria ambigua	С					
Carp gudgeon	Hypseleotris spp.	С					
Bony bream	Nematalosa erebi	С					
Oriental weatherloach	Misgurndus anguillicaudatus	I					
Common carp	Cyprinus carpio	I.					
Flathead gudgeon	Philypnodon grandiceps	С					
Spangled perch	Leipotherapon unicolour	с					
Goldfish	Carassius auratus	I					
Mosquitofish	Gambusia holbrooki	I					

		Resistance Factors						Resilience Factors										
Species	Abundance	Distribution	Patchiness	Low - Flow Tolerance	Temperature Tolerance	DO Tolerance	Salinity Tolerance	Predation	Feeding Specificity	Σ -Resistance	Longevity	Age to Maturity	No flow Spawning	Dispersal Ability	Fecundity	Spawning Constraints	Σ- Resilience	
Barred galaxias	5	1	0.5	0.5	0.5	0.5	1	1	5	15	2	1	1	2	1.5	1	8.5	2
Two-spined blackfish	2	3	2	1	1	2	2	3	4	20	3	2	1	1	2	1	10	1
Rainbow trout	4	1	1	1	1	1	3	6	5	23	3	3	1	3	2	1	13	
Macquarie perch	2	1	1	3	3	3	3	2	3	21	4	4	1.5	2	3	2	16.5	
River blackfish	4.5	3	3	2	2	2	2	4	5	27.5	3	2	1.5	1	2	1	10.5	
Yarra pygmy perch	1	1	1	5	5	4	4	1	3	25	1	1	5	1	1	3	12	
Trout cod	1	1	0.5	4	2	2	2	5	6	23.5	5	5	1	1	3	2	17	
Mountain galaxias	3	4	3	3	4	4	4	1	3	29	1.5	1	2	4	4	3	15.5	
Olive perchlet	4.5	1	0.5	5	4.5	4	3	1	5	28.5	1	1	5.5	1	2	3	13.5	
Murray hardyhead	5	0.5	0.5	5	5	5	6	1	1	29	1	1	6	1	1	3	13	
Common galaxias	6	1	1	3	3	3.5	6	1	5	29.5	2	1	2.5	3	3	3	14.5	
Southern pygmy perch	3	2	2	5	5	5	3	1	5	31	3	1	2	2	1	2	11	
Purple-spotted gudgeon	2	0.5	0.5	5.5	4	4	3	3	5	27.5	3	0.5	5	1.5	2	2	14	
Dwarf flathead gudgeon	4	3	3	2.5	3.5	3.5	4	2	5	30.5	2	2.5	2	2.5	3	3	15	
Flathead galaxias	2	1	1	6	4	4	3	3	5	29	2.5	1	6	1	2	2	14.5	
Congolli	5	1	1	4	2.5	2.5	6	6	5	33	4	2.5	2	1	2.5	1	13	
Freshwater catfish	2	4	1	5	4	4	3	2.5	3	28.5	4	5	6	2	3	2	22	
Silver perch	3	3	4	4.5	5	4	3	1	5	32.5	4	4	1	5	5	2	21	
Australian smelt	5	6	6	5.5	4	4	6	1	2	39.5	1.5	0.5	6	6	1	5	20	
Murray cod	4	4	4	4.5	5	2	3	6	6	38.5	6	6	2	2	4	2	22	
Redfin perch	3	6	6	5	5	4	3	6	6	44	4	1.5	3	4	4	3	19.5	
Golden perch	4	4	5	4.5	5	4	3	5	6	40.5	6	5	1	6	5	2	25	
Carp gudgeon	6	5	6	6	5	5.5	4.5	1	5	44	2	1	6	5	2	6	22	
Bony bream	6	6	6	6	5	2	6	1	6	44	3	0.5	5	6	5	6	25.5	
Oriental weatherloach	5	5	4	6	6	6	5	2	6	45	2.5	2	6	5	4	5	24.5	
Common carp	6	6	6	6	6	5.5	5	3	6	49.5	5	1	1	5.5	6	1	19.5	
Flathead gudgeon	6	6	6	6	5	6	6	4.5	5.5	51	2	1	5	2.5	3	5	18.5	
Spangled perch	4	4	5	4	6	6	6	5	6	46	3	1	4.5	7	4.5		25	
Goldfish	5	6	6	6	6	6	5	3	6	49	5	2	6	6	5	5	29	
Mosquitofish	6	6	6	6	6	6	6	5	6	53	2	1	6	4	5	6	24	

Table 3. Scores for resistance and resilience factors (based on species traits and ecological characteristics) of a subset of native and exotic fishes from the Murray-Darling Basin.

In order to explore preliminary patterns in overall resilience to drought disturbance, and to explore the existence of drought response groups, the total scores for resistance and resilience (Σ - resistance and Σ - resilience) traits determined for the sub-set of the MDB fish community from Table 3 were plotted against each other (Figure 4). The relationship between total resistance and resilience factors was analysed using a linear regression analysis. A significant, positive relationship was identified between the two factors (Linear Regression (df1); *F*=34.018; *R*²=0.549; *P* =<0.000; Appendix 1).

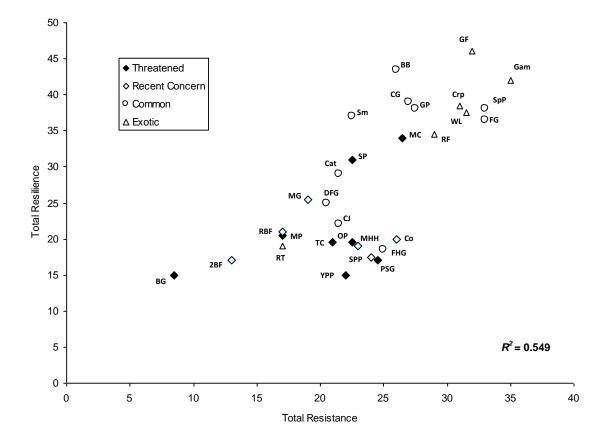


Figure 4. Preliminary plot analysis of total resistance versus total resilience for each of the 30 Murray-Darling Basin fish species. Scores were determined (where sufficient data existed) based on the sum total of individual resistance and resilience traits. Species identification follows: BG=barred galaxias, 2BF= two spined blackfish, RT=rainbow trout, RBF=river blackfish, MP=Macquarie perch, MG=Mountain galaxias, TC=trout cod, OP=olive perchlet, MHH=Murray hardyhead, SPP=southern pygmy perch, YPP= Yarra pygmy perch, CJ=Common galaxias (or common jollytail), PSG = purple-spotted gudgeon, Co = congolli, DFG = dwarf flathead gudgeon, Cat = freshwater catfish, SP=silver perch, RF=redfin perch, WL=oriental weatherloach, MC=Murray cod, Sm=Australian smelt, GP=golden perch, CG=carp gudgeon complex, BB=bony bream, Crp=common carp, FG=flat-headed gudgeon, SpP=spangled perch, GF=goldfish and Gam= gambusia (or mosquitofish).

The relationship indicates that highly resistant species also tend to be highly resilient species, and vice-versa. Species are distributed along an axis of low resistance/resilience, which are characterised by cool water, high flow specialists such as barred galaxias, two spined and river blackfish, Macquarie perch and rainbow trout; through to high resistance/resilience, characterised by highly tolerant, mobile and/or generally distributed species, such as introduced goldfish, oriental weatherloach, common carp and mosquitofish and natives such as bony bream, spangled perch, carp gudgeon, flathead gudgeon and golden perch (Figure 4).

However, despite the significant correlation between resistance and resilience factors, a small cluster of species are present that represents species with moderate resistance scores, but relatively low resilience scores (Figure 4). This group is dominated by species that are of high conservation value with restricted or patchy distributions, and includes southern and Yarra pygmy perch, olive perchlet, flatheaded galaxias, purple spotted gudgeon, trout cod, congolli and common galaxias. Hence, this cluster appears to represent a group of species that are highly susceptible to drought impacts (Figure 4).

7.0 Assessing Drought Factors and Response Groups

To explore and identify which particular resistance/resilience traits (or ecological characteristics) may be influencing the trends observed in the logistic regression analysis (Figure 4), further multivariate analyses were undertaken in order to determine: *i*) clusters of species within the data set that are influenced by similar sets of drought factors, *ii*) drought factors that may be more strongly associated with species and in particular certain clusters of species and *iii*) which factors may be more closely linked with threatened species, or those that have become a concern during the recent drought.

7.1 Analytical Methodology

For each species, the total drought factor score (i.e. total species' scores for resistance or resilience factors; (see Table 3)) were normalised. Euclidean distances were then used to calculate a similarity matrix between species' drought factor scores and then analysed using cluster analysis. Differences between cluster groups were then analysed using Permutational Multivariate Analysis of Variance (PERMANOVA) on unrestricted permutations of raw data.

A Principal Components Analysis (PCA) was run on the non-normalised data matrix, from which two PCA axes (PCA 1 and 2) were plotted. The direction and relative

correlation of each drought factor was also plotted to indicate the direction of influence that each has in relation to the PCA of species-based drought factors. Correlating drought factors were presented only if co-efficients scored in excess of 0.300 (i.e. other factors are considered to be of lower biological significance for the current study).

Data points for each species were also differentiated by their relative conservation status (see Table 2) to allow for a post hoc assessment of conservation status, relative to cluster analysis and PCA outputs. The percent contribution of each drought factor in determining cluster groupings were then analysed using SIMPER Analysis; where drought factors contributing over 10% to the formation of clusters were considered significant.

All analyses were run using Primer version 6.1.12 (Clarke and Gorley 2006).

7.2 Results and Discussion

Cluster analysis identified three distinct groups of fish species based on drought factors with a Euclidean distance of 4.9 (Figure 5). Group 1 consists of almost all of the smaller-bodied, conservation listed species, as well as those that have been listed as present conservation concerns under the recent drought conditions (based on Hammer *et al.* 2010) and the outcomes of the International Union for the Conservation of Nature (IUCN) Australian Native Fish Workshop held in Adelaide in 2010 (unpublished data) (Figure 5; Table 2).

An exception was the invasive rainbow trout which is highly dependent on high altitude cool water conditions for survival in the MDB (Koehn and O'Connor 1990, Lintermans 2007). Group 2 consisted of all large bodied, long lived species; including silver perch, golden perch and redfin perch, carp and Murray cod (Figure 5). This group of species exhibited a variety of conservation concerns, ranging from noxious (redfin perch) to threatened (silver perch) (see Table 2). Group 3 contained a range of common native and introduced species such as goldfish, mosquitofish, oriental weatherloach, spangled perch, flathead and carp gudgeon, smelt and bony bream (Figure 5; Table 2). All of these species each exhibited high resistance scores (see Table 3).

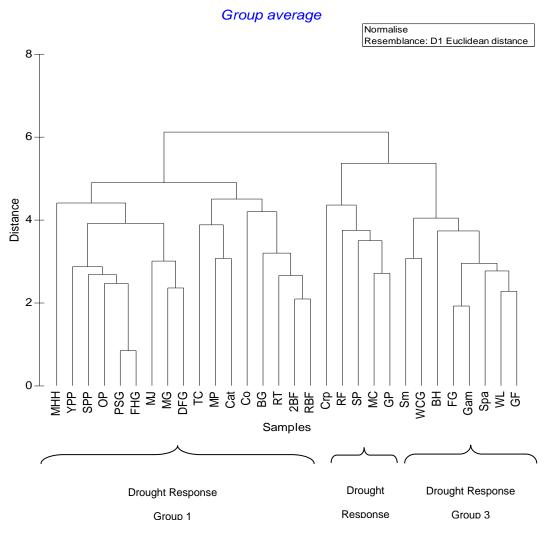


Figure 5. Dendogram showing clustering of relative similarity between fish species' drought factor scores (i.e. total scores for resistance/resilience factors and ecological characteristics), using Euclidean distance measures. The cluster analysis shows three groupings of species or Drought Response Groups (DRG) at Euclidean Distance of 4.9. Species identification follows: BG = barred galaxias, 2BF = two spined blackfish, RT = rainbow trout, RBF = river blackfish, MP = Macquarie perch, MG = Mountain galaxias, TC = trout cod, OP = olive perchlet, MHH = Murray hardyhead, SPP = southern pygmy perch, YPP = Yarra pygmy perch, CJ = Common galaxias (or common jollytail), PSG = purple-spotted gudgeon, Co = congolli, DFG = dwarf flathead gudgeon, Cat = freshwater catfish, SP = silver perch, RF = redfin perch, WL = oriental weatherloach, MC = Murray cod, Sm = Australian smelt, GP=golden perch, WCG = carp gudgeon complex, BB = bony bream, Crp = common carp, FG = flat-headed gudgeon, SpP = spangled perch, GF = goldfish and Gam = gambusia (or mosquitofish).

Significant differences were found across cluster groups (PERMANOVA: *Psuedo-F* = 11.17, *P*<0.001; see Appendix 2). Significant pair wise differences were also found across all three cluster groups (Table 4). These results support the classification of distinct groups or 'guilds' based upon individual species' resistance/resilience traits and ecological characteristics. The authors therefore propose that these cluster groups form *Drought Response Groups* (DRGs); given that they are the product of significantly different suites of drought related species' resistance/resilience traits and ecological characteristics. These DRGs may be useful in generalising drought impacts upon particular species and for guiding predictive management actions and responses. This is particularly so if each group responds differentially to various drought impacts, or possess similar collections of traits and ecological characteristics that may govern their responses and susceptibility to drought impacts.

Table 4. PERMANOVA results for drought response groups (DRGs). Statistically significant effects (α =0.05) in bold type. Pair-wise comparisons for significant interaction effect *F*[#] = permutational *F* value; *t* = *t*-test value; P (probability value).

PERMANOVA Pair-wise Comparisons.								
Cluster Groups	Psuedo-F	Р	No. permutations					
DRG 1 v. DRG 2	2.7306	0.001	980					
DRG 1 v. DRG 3	3.9972	0.001	998					
DRG 2 v. DRG 3	2.8417	0.003	691					

The PCA (see Appendix 3) indicated that the two primary axes of separation (PC1 and PC2) accounted for 64.9% of the total variation in drought factors across species (41.8% and 23.1%, respectively; (Figure 6). PC1 was positively associated with drought factors, such as poor dispersal ability and distribution, patchy occurrence, poor tolerance of low flow, hypoxia and temperature and a high degree of spawning specificity. PC2 was positively associated with drought factors such as longevity, higher trophic level (carnivorous), high fecundity and high spawning specificity. The separation of species clusters against PC axes were largely due to a positive clustering of DRG 1 species with PC1; indicating that these species tend to be poorly distributed, have a high likelihood of patchiness, low tolerance for low flows and/or poor water quality, possess a low dispersal ability and have specific spawning requirements.

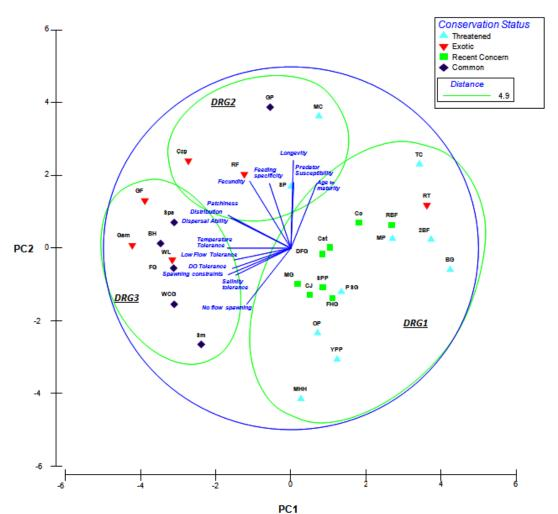


Figure 6. Principal Components Analysis plot showing the distribution of fish species' drought factor scores (total scores for resistance/resilience traits and ecological characteristics) along axes PC1 and PC2. Species identification follows: BG = barred galaxias, 2BF = two spined blackfish, RT = rainbow trout, RBF = river blackfish, MP = Macquarie perch, MG = Mountain galaxias, TC = trout cod, OP = olive perchlet, MHH = Murray hardyhead, SPP = southern pygmy perch, YPP = Yarra pygmy perch, CJ = Common galaxias (or common jollytail), PSG = purple-spotted gudgeon, Co = congolli, DFG = dwarf flathead gudgeon, Cat = freshwater catfish, SP = silver perch, RF = redfin perch, WL = oriental weatherloach, MC = Murray cod, Sm = Australian smelt, GP=golden perch, WCG = carp gudgeon complex, BB = bony bream, Crp = common carp, FG = flat-headed gudgeon, SpP = spangled perch, GF = goldfish and Gam = gambusia (or mosquitofish). The direction of influence for each of the significantly correlated drought factors are shown in blue. Distinct Drought Response Groups (DRG: 1, 2 and 3) are encircled in green. Conservation status follows: blue triangles = threatened species; red triangles = exotic species; green squares = recently listed species of conservation concern and purple diamonds = common species.

DRG 3 fish were separated from DRG 1, primarily along the axis of PC1, indicating that these species are widely and evenly distributed across their range, have a high tolerance of low flows and poor water quality and possess high dispersal ability (Figure 6; Table 3). DRG 2 species are positively distributed with PC2 and represent long-lived, highly fecund species that are usually flow dependent spawners and less susceptible to predation as adults. It should be noted that of the DRG 3 species, the two conservation listed fishes, silver perch and Murray cod were slightly more positively associated with PC1 than others in the group (Figure 6; Table 3).

Species of conservation concern (see Table 2) were predominantly associated with lower resistance (lower tolerance to low flows and water quality) and resilience factors (restricted and patchy distribution, specific spawning requirements and low dispersal ability) (Figure 6; Table 3). Of particular interest were species in DRG1, which are of recent conservation concern (i.e. those that have become threatened during the recent drought) as they were more negatively distributed with PC1, compared to the conservation listed species (i.e. those species that were threatened prior to the recent drought) within the same group (Figure 6). This suggests that the recent drought impact may be represented by a shift to the left along PC1, forcing historically more robust species to start failing resistance and resilience factors along this axis (Figure 6).

The results indicate that the factors that are causing historically common species to now present a conservation risk are similar to those historical factors that may have resulted in these species becoming endangered in the past. Under this hypothesis, drought largely re-emphasises the traditional anthropogenic impacts that have resulted in failure of resistance and resilience requirements in the past. It is therefore likely that the factors that render MDB fishes susceptible to drought are the very impacts that render them susceptible to the impact of other types of disturbance, particularly anthropogenic ones.

The main axis of separation between DRG 1 and DRGs 2 and 3 is diagonal to the PC1 and PC2 axes and associated with three key drought factors: dispersal ability, patchiness and distribution (Figure 6). SIMPER analysis shows that these three factors are significantly correlated with the separation of DRG 1 from the other two DRGs. The cumulative dissimilarity between DRG1 and DRG2 is 35.8%; while the dissimilarity between DRG1 and DRG3 is 38.7% (Appendix 4). These three factors are strongly linked to resilience traits and ecological characteristics, especially across larger scales. For instance, species with poor dispersal ability are likely to be very slow to recover, especially across broad spatial scales, following drought (Perry and

Bond 2009, McNeil and Schmarr 2010).

Consequently, impacts that reduce the distribution of species (and/or increase the patchiness of populations across that range) are likely to impact very strongly on species with a poor ability to re-disperse quickly, recolonise their range and rebuild population viability. Thus, species that exhibited patchy and restricted distributions prior to the recent drought may find it very difficult to rapidly respond to seasonal flows or temporary inundation and reconnectivity. Furthermore, those species with slow recolonisation ability may especially require extended periods (i.e. several years) of habitat connectivity and facilitative conditions before they are able to rebuild to pre drought distributions and population sizes.

The inclusion of diadromous species in DRG1, such as congolli and common galaxias, emphasises that barriers between critical habitats (in this case the Murray Barrages that separate marine and freshwater habitats) can impact on the resilience of fish species. With more than 4000 barriers to fish passage across the MDB (Lintermans 2007), recovering from localised population declines is likely to be a struggle for DRG 1 species, even during non-drought periods. This may occur via obstruction to movement and/or recolonisation following isolation and desiccation during drought. This loss of connectivity between habitats during the recent drought may be a critical reason for the recent conservation listing of species within this group, especially when historical perturbations that may include drought and a range of anthropogenic disturbances are considered.

The recent drought led to localised losses of many species, particularly within ephemeral streams, littoral riverine, wetland or floodplain habitats (Bice and Ye 2009). Therefore it may be that the lack of resilience potential for DRG1 species is driving their rapid decline and thus the recovery process may be slow and difficult in the coming post drought period. Management strategies and actions directed towards building resilience in these particular species needs to focus on *i*) rebuilding their distribution within the MDB and *ii*) facilitating long term hydrological connectivity across habitats (to facilitate even the slowest recolonising fish).

Furthermore, these results emphasise the importance of managing native fishes at a large spatial scale since drought impacts on native fish are significantly exacerbated by broad scale patchiness and limited distributions. This may be particularly relevant for species that are not rapid dispersers or are unable to recolonise due to barriers or loss of connectivity over larger spatial scales. These findings support recent research that suggests that the protection of drought refuges and key populations during

drought should focus on longer term, large scale management programs rather than relying wholly on responsive local scale interventions that afford resistance upon the lucky few recipient populations or individuals (Bond *et al.* 2008, Crook *et al.* 2010, McNeil *et al.* 2011b). Considerable care should be taken to protect this group of high risk species and in addition, management plans and water resource management should consider the long term process of providing suitable conditions to reconnect and rebuild populations following drought periods.

It is highly recommended that native fishes within DRG 1 be considered *acutely* susceptible to the impacts of drought as a result of their relatively poor ability to meet the resilience requirements necessary for surviving and responding in post drought conditions.

8.0 General Conclusions

This review has captured the major mechanisms through which drought impacts upon aquatic ecosystems and freshwater biota. Native freshwater fish were used as a surrogate for all freshwater biota owing to their strong value as an indicator of ecological condition, and their susceptibility to the impacts of drought and climatic disturbance. The literature depicted the cyclical, seasonal nature of drought in the MDB, and differentiated regular season cycles of drought and wet seasons within supra-seasonal, progressive drought conditions. While the impacts of seasonal, climatic cycles are effectively the same as for supra seasonal drought, the impacts occur across much broader scales of time and space. Accordingly, models conceptualising the impacts of drought on native fish should be based on consecutive seasons of wet and dry periods, although the various levels of climatic harshness should be determined separately for each season.

Scenarios of supra seasonal drought represent an accumulative impact created through an increasingly harsh string of seasons; with each subsequent season dependent upon the impacts of the preceding season. Under this model, the impacts of dry seasons amass compared to the diminishing potential for recovery under poorer wet seasons. This *seasonal string approach* of conceptualising drought impacts develops a framework for outlining the responses of native fish to a range of seasonal climatic scenarios. The success (or failure) of individual species to progress through each consecutive season depends on *i*) the species' ability to tolerate and survive the impacts of drought applied during each dry season, and *ii*) on their ability to recover and rebuild population viability during intervening wet seasons where climatic impacts are reduced and habitats are potentially reconnected or impacts

alleviated to some degree.

The success (or failure) of fish to meet these resistance/resilience requirements will determine their ability to survive drought and maintain viable populations, by either resisting impacts in harsh environments, or by recolonising impacted habitats from refuges located elsewhere in the MDB (prior to rebuilding population structure). Failure to meet resistance requirements removes species from a given habitat, therefore only by meeting resilience requirements (e.g. recolonisation and recruitment into previously 'vacated' habitats) can species be restored to a particular reach in question. In subsequent seasons, a number of resilience factors may need to be met before the population viability is effectively restored, especially over large spatial scales.

The conceptualisation of the impacts of drought on aquatic habitats and the responses of native fish, presented herein, provides a solid basis for developing more empirical models and hence should be tested and applied using ecological data and species/ecosystem thresholds. This platform would assist in the management of fish assemblages and species during drought, or periods of climatic change, particularly if local assemblage and environmental data collected at the appropriate scale (i.e. population, catchment or local refuge) is used for each scenario.

In order to assess the likely responses of various MDB fish species to the impacts of drought, a review of species' life history traits, tolerance thresholds and key threats were identified. This information was used to determine resistance and resilience factors that best characterise the key mechanisms through which fish may be impacted by, or respond to drought. Species were then scored relative to each factor and it is envisioned that these scores can then be used determine the success (or failure) for species and/or assemblages in fulfilling each of the resistance and resilience requirements presented by the specific environmental data set or scenario provided. The approach is therefore transferrable and adaptable to any species and/or assemblages, and can be applied to habitats across a broad range of scales; although some of the resistance and resilience factors may change over various scales (e.g. multiple catchments).

Hence the subsequent analysis of drought factors for a subset of fish species common to the MDB (for which sufficient and reliable data and literature was available), established some interesting patterns regarding the relative resistance and resilience potential of many MDB fishes. It also highlighted *i*) some of the species traits and ecological characteristics that threaten the resilience of native fish

to drought disturbances and *ii*) the anthropogenic impacts (that may work through similar mechanisms to drought disturbances).

In general, a positive linear relationship was identified between resistance and resilience factors and hence species were generally either highly resistant/resilient species through to poorly resistant/resilient. However, there was a small group of species that possessed only moderate levels of resistance and lower than expected resilience (Figure 4). Further analysis revealed that this group was the core of a broader group of species that not only included the majority of conservation listed species, but also species that have lately become a conservation concern during the recent drought. Species that are listed as either common and/or exotic (with the exception of rainbow trout) formed other groups that were separated from the aforementioned vulnerable group of species based on respective drought factor scores.

The classification of different groups based on drought factors therefore led to the proposal of Drought Response Groups (DRGs) to differentiate between the susceptibility of member species to the impacts of drought. In particular, it was identified that drought factors, such as poor dispersal ability and limited, patchy distributions were the main drivers separating the DRGs. These factors are therefore the likely drivers corresponding to the poor resilience potential identified for the majority of threatened and high risk species in the MDB.

These results highlight a need for management strategies and actions that address large scale issues relating to population viability, since the restoration of species distributions and connectivity are the principal mechanisms through which native fish can be protected from the impacts of drought. Although a concentrated effort will be required to restore resilience potential in species throughout non-drought periods, it has the added benefit of addressing factors that have historically lead to declines in vulnerable species across the MDB, particularly for those species with poor dispersal potential. While, short term, immediate drought response interventions may still be required to protect very high risk populations; the long term vision for the MDB should be the restoration of large scale patterns of population connectivity across the Basin.

9.0 Species Information Tables

Table 5. Species' life history traits, tolerance thresholds and threats information for native and exotic species common to the Murray-Darling Basin (MDB). Tolerance data is relevant to adult fish only (i.e. excludes: eggs, larvae and juvenile data). Unless otherwise stated, blank spaces represent information either not known or not applicable. All relevant reference number and details succeed tables.

δοι	Southern pygmy perch (<i>Nannoperca australis)</i> Family: Nannopercidae		
	Abundance and distribution across MDB	Small, limited populations with patchy, scattered distribution (Lower Murray/Murrumbidgee catchments)	
	Adult Habitat	Slow flowing or still waters	
	Adult micro-habitat association	Habitat specialist: associated with dense stands of vegetation/abundant cover	
	Home Range	Not known	
	Longevity	5+ years	
	Reproductive age	12 months	
	Duration of spawning	Short	
	Spawning style and timing	Single spawning - Late Winter or Summer	
	Spawning cues and habitat requirements	None known, low flow or zero flow trigger? low flow/in-stream cover	
~	Spawning migration	No	
ţ	Spawning site	Over open structures (vegetation, leaf litter) or substrate	
Life History	Courtship display	Yes	
ife	Number of eggs	100-4,000 eggs; multiple or protracted spawner	
	Size and type of egg	3 - 4 mm diameter; round, transparent and non-adhesive	
	Egg Laying site	Scattered over the bottom or aquatic vegetation	
	Time to hatching	2- 4 days	
	Parental Care	Yes	
	Dispersal ability	Low	
	Larvae Size	3.2 – 3.9 mm length	
	Larvae/Juvenile functional feeding group	Zooplankton / early instars of insects	
	Adult Functional Feeding group	Carnivorous: e.g. cladocerans, copepods, ostracods and chironomid larvae, mayflies, mosquito larvae and water bugs	
	Adult size	Maximum length = 85 mm; usually less than 65 mm	
	Schooling behaviour	Yes	
D	Tolerance to cease-to-flow periods	High	
Tolerance	Temperature	High (upper T _{critical} = 38°C)	
lera	Conductivity	Low (10, 000 mg L ⁻¹)	
2	Dissolved Oxygen	High (< 1 mg L^{-1})	
	Turbidity	High	
Ś	Predators	Trout, redfin, mosquitofish	
Threats	Competitors		
Thr	Other	Loss of lateral connectivity & vegetation cover; destruction of in-stream habitat; flow alteration; cold-water pollution;	

References: 1, 2, 3, 4, 5, 6, 7, 153

Yar	Yarra pygmy perch (<i>Nannoperca obscura)</i> Family: Nannopercidae		
	Abundance and distribution across MDB	Locally abundant, limited distribution (e.g. Lake Alexandrina; coastal streams Victoria)	
	Adult Habitat	Restricted to slow-flowing water, wetland or drainage channel habitat (Lake Alexandrina)	
	Adult micro-habitat association	Habitat specialist: associated with dense stands of vegetation/abundant cover	
	Home Range	Not known	
	Longevity	5+ years	
	Reproductive age	12 months	
	Duration of spawning	Short	
	Spawning style and timing	Single spawning - Late Winter or Summer	
	Spawning cues and habitat requirements	None known, low flow or zero flow trigger? low flow/in-stream cover	
2	Spawning migration	No	
Ę	Spawning site	Over open structures (vegetation, leaf litter) or substrate	
Life history	Courtship display	Yes	
fe	Number of eggs	100-4,000 eggs; multiple or protracted spawner	
	Size and type of egg	3 - 4 mm diameter; round, transparent and non-adhesive	
	Egg Laying site	Scattered over the bottom or aquatic vegetation	
	Time to hatching	2- 4 days	
	Parental Care	Yes	
	Dispersal ability	Low	
	Larvae Size	3.2 – 3.9 mm length	
	Larvae/Juvenile functional feeding group	Zooplankton / early instars of insects	
	Adult Functional Feeding group	Carnivorous: microcrustaceans, molluscs and aquatic insects, such as mosquito larvae	
	Adult size	Maximum length 75 mm; usually < 65 mm	
	Schooling behaviour	Found in small groups, often mixed with Southern pygmy perch	
a	Tolerance to cease-to-flow periods		
nc	Temperature	Found in locations where temp ranged 19-21.1°C (upper T _{crit} = 30°C)	
era	Conductivity	Found in locations where salinity ranged 14.6 - 17.3 μ S cm $^{-1}$	
Tolerance	Dissolved Oxygen	Unknown (possibly medium)	
_	Turbidity	Found in locations where transparency up to 20 cm	
ស	Predators	Redfin, mosquitofish	
Threats	Competitors		
Ъг	Other	Vegetation loss; alienation of wetland habitats; over-extraction of water	

References: 2, 7, 8, 153

Da	Darling River Hardyhead (<i>Craterocephalus amniculus)</i> Family: Atherinidae		
	Abundance and distribution across MDB	Limited, locally common populations primarily in upper tributaries of Darling River at NSW/Qld border	
	Adult Habitat	Slow flowing, clear, shallow water	
	Adult micro-habitat association	Aquatic vegetation at edge of waters	
	Home Range	Not known	
	Longevity	Not known	
	Reproductive age	Not known (likely 0 – 12 months)	
	Duration of spawning	Spring-Summer	
	Spawning style and timing	In Macintyre River – (September – February)	
	Spawning cues and habitat requirements	Not known	
2	Spawning migration	Not known	
Life history	Spawning site	Vegetation, woody debris	
his	Courtship display	Yes	
ife	Number of eggs	20-120	
	Size and type of egg	1.3 - 1.5mm eggs; transparent and demersal with filamentous adhesive strands	
	Egg Laying site	Vegetation, wood, substrate	
	Time to hatching	4-7 days	
		No	
	Dispersal ability	High (drift)	
	Larvae Size	3-5 mm length	
	Larvae/Juvenile functional feeding group	Zooplankton	
	Adult Functional Feeding group	Carnivorous, eating small insects such as mosquito larvae, and microcrustaceans	
	Adult size	Maximum length 55 mm	
	Schooling behaviour	Found singly or in small or large schools (50+ fish)	
D	Tolerance to cease-to-flow periods	Unknown (possibly high)	
Tolerance	Temperature	Unknown (possibly medium)	
era	Conductivity	Unknown (possibly medium)	
2	Dissolved Oxygen	Unknown (possibly medium)	
	Turbidity	Unknown (possibly medium)	
S	Predators		
eat	Competitors		
Threats	Other	Unknown	

References: 5, 10, 11, 12,153

Uns	Unspecked hardyhead (<i>Craterocephalus stercusmuscarum fulvus)</i> Family: Atherinidae		
	Abundance and distribution across MDB	Restricted populations in southern Basin; abundant and widespread in northern Basin	
	Adult Habitat	Found at lake margins & slow-flowing lowland rivers, backwaters and billabongs	
	Adult micro-habitat association	Aquatic vegetation and sand, gravel or mud substrates	
	Home Range	Not known but unlikely	
	Longevity	Not known (likely 1-3 years)	
	Reproductive age	0-12 months	
	Duration of spawning	Medium	
	Spawning style and timing	Multiple spawning, October to February (peak in spring when water temp >24°C)	
	Spawning cues and habitat requirements	Water temperature, daylength. Adhesive eggs on vegetation, wood, substrate	
>	Spawning migration	None observed	
Life history	Spawning site	Littoral zone, slow flowing	
h	Courtship display	Yes	
ife	Number of eggs	20 - 2,000 eggs	
	Size and type of egg	1.3 - 1.5mm eggs; transparent and demersal with filamentous adhesive strands	
	Egg Laying site	Vegetation, wood, substrate	
	Time to hatching	4-7 days	
	Parental Care	No	
	Dispersal ability	High (drift)	
	Larvae Size	3-5 mm length	
	Larvae/Juvenile functional feeding group	Zooplankton	
	Adult Functional Feeding group	Carnivorous, eating small insects such as mosquito larvae, and microcrustaceans	
	Adult size	Maximum length 78 mm; usually 50-60 mm	
	Schooling behaviour	Form schools around September to March	
e	Tolerance to cease-to-flow periods	High	
nc	Temperature	High (up to 36°C)	
era	Conductivity	High (up to 61, 000 mg L^{-1} ; LC50: 43, 700 mg L^{-1})	
Tolerance	Dissolved Oxygen	High (0.1 mg L^{-1})	
	Turbidity	Medium to High (190 NTU)	
Ś	Predators	Birds and probably piscivorous fish	
eat	Competitors	Mosquitofish, (possibly redfin perch)	
Threats	Other	Possibly increased salinisation; habitat degradation; coldwater pollution	

References: 2, 9, 11, 13, 14, 153

М	Murray Hardyhead (<i>Craterocephalus fluviatilis)</i> Family: Atherinidae		
	Abundance and distribution across MDB Limited populations in lowland areas of southern Basin and less common mid-Lower Murray		
	Adult Habitat Adults in shallow habitats such as lake margins		
	Adult micro-habitat association Open sand banks and submerged and emergent vegetation		
	Home Range Not known		
	Longevity Mostly 12 months; although some live for 2 years		
	Reproductive age Males when 27-34 mm caudal fork length and females at 41-43 mm (0 – 12 months)		
	Duration of spawning Long		
	Spawning style and timing Serial spawner, peak in spring and early summer		
	Spawning cues and habitat requirements Increasing water temperature and daylength; vegetation		
2	Spawning migration Not observed		
Life history	Spawning site On vegetation, close association with <i>Ruppia</i> spp.		
his	Courtship display Yes		
fe	P Number of eggs 30 – 90, (<2,000) eggs		
	Size and type of egg Adhesive; 1.4 – 1.9 mm diameter		
	Egg Laying site Vegetation		
	Time to hatching 2 – 4 days		
	Parental Care No		
	Dispersal ability		
	Larvae Size 4 mm length		
	Larvae/Juvenile functional feeding group Facultative zooplankton (copepods, early instars of cladocerans)		
	Adult Functional Feeding group Omnivorous, primarily microcrustaceans but also aquatic insects and algae		
	Adult size Maximum length 76 mm, usually 40-65 mm		
	Schooling behaviour Found in schools of distinct size classes		
a	o Tolerance to cease-to-flow periods High		
ũ	E Temperature High (Upper T _{crit} = 38°C)		
era	Conductivity High (range: 45, 900 – 110, 000 mg L^{-1})		
Tolerance	o Dissolved Oxygen High (>2 mg L ⁻¹)		
	Turbidity Medium		
Ś	Predators Mosquitofish, birds, picivorous fish		
eat	Competitors		
Threats	Other Possibly increased salinity; habitat degradation; flow modification; loss of connectivity		

References: 9, 15, 18, 19, 20, 21, 22, 26, 27, 153

Small	mall- mouthed hardyhead (<i>Atherinosoma microstoma)</i> Family: Atherinidae	
	Abundance and distribution across MDB	Widespread and common in coastal streams (SE Australia); limited populations Lower Lakes (South Basin)
	Adult Habitat	Generalist: brackish lakes, lagoons, estuaries in still or slow flowing habitats and adjacent marine habitats
	Adult micro-habitat association	Lakes, Estuaries, lower freshwaters of rivers
	Home Range	No
	Longevity	1-3 years
	Reproductive age	0-12 months
	Duration of spawning	September - December
	Spawning style and timing	Batch spawner
	Spawning cues and habitat requirements	Serial spawner, peak in spring and early summer
2	Spawning migration	Increasing water temperature and daylength; vegetation
Life history	Spawning site	On Vegetation, close association with Ruppia spp.
his	Courtship display	Yes
fe	Number of eggs	20 - 2,000 eggs
	Size and type of egg	Demersal, adhesive
	Egg Laying site	Vegetation
	Time to hatching	2-9 days
	Parental Care	No
	Dispersal ability	High
	Larvae Size	3.9 - 4.2 mm length
	Larvae/Juvenile functional feeding group	Planktivore
	Adult Functional Feeding group	Plankton, microinvertebrates
	Adult size	Maximum length = 107 mm; commonly < 80 mm
	Schooling behaviour	Yes
Ð	Tolerance to cease-to-flow periods	High
nc	Temperature	Unknown (possibly medium)
era	Conductivity	High (LC 50: 108, 000 mg L ⁻¹)
Tolerance	Dissolved Oxygen	Unknown (possibly medium)
	Turbidity	Unknown (possibly medium)
ស	Predators	Birds, picivorous fish
Threats	Competitors	
Ļ	Other	
-		

References: 9, 11, 16, 23, 24, 25, 153

Bony	Bream (Nematolosa erebi) Family: Clupeid	
	Abundance and distribution across MDB	Very widespread and abundant; particularly in lowland river systems
	Adult Habitat	Lowland rivers, wetlands
	Adult micro-habitat association	Open water, pelagic species
	Home Range	Not known
	Longevity	Up to 5 years
	Reproductive age	Males 1-2 years; females 2 years
	Duration of spawning	Medium
	Spawning style and timing	Single?; October to February; temp > 20°C
	Spawning cues and habitat requirements	Increase in daylength and temperature, still waters of shallow, sandy bays
2	Spawning migration	Possibly upstream
Life history	Spawning site	Shallow backwaters
his	Courtship display	Not known
ife	Number of eggs	33,000 - 880,000 eggs
	Size and type of egg	0.83 mm diameter; demersal then becoming buoyant
	Egg Laying site	Still waters of shallow, sandy bays and muddy lagoons
	Time to hatching	Unknown but likely to be rapid (<3days)
		No
	Dispersal ability	High
	Larvae Size	4 mm length
	Larvae/Juvenile functional feeding group	Not known
	Adult Functional Feeding group	Algae detritivore, consuming large quantities of detritus, microalgae and microcrustaceans
	Adult size	Maximum length ~470 mm (commonly 120-200 mm)
	Schooling behaviour	Large masses in open water
a	Tolerance to cease-to-flow periods	High
anc a	Temperature	High (upper T _{crit} = 38°C)
era	Conductivity	High (ranged: 24, 600 – 35, 000 mg L^{-1})
Tolerance	Dissolved Oxygen	Medium (down to 5 mg L ⁻¹)
	Turbidity	High (>300 NTU)
ស	Predators	Birds, Murray cod and golden perch
eat	Competitors	
Threats	Other	Cold water pollution; fish barriers

References: 13, 14, 16, 27, 28, 29, 30, 31, 32, 153

Two-s	Two-spined blackfish (<i>Gadopsis bispinosis)</i> Family: Gadopsidae		
	Abundance and distribution across MDB	Locally abundant, fragment populations across MDB; populations declining in ACT and NSW catchments	
	Adult Habitat	In-stream cover, rock and woody debris, slack waters	
	Adult micro-habitat association	Woody-debris, rocks, undercut banks	
	Home Range	Yes (acute)	
	Longevity	Not known	
	Reproductive age	Females in 2nd or 3rd year at > ~120 mm length	
	Duration of spawning	Short	
	Spawning style and timing	November – December	
	Spawning cues and habitat requirements	Cobbles, rocks	
2	Spawning migration	No	
Life history	Spawning site	Usually in the gaps between cobbles or boulders	
his	Courtship display	Not known	
fe	Number of eggs	80 – 420 eggs	
	Size and type of egg	~3.5 mm diameter; demersal and adhesive	
	Egg Laying site	Attached to the upper surface of a rock	
		After 16 days	
	Parental Care	Yes	
	Dispersal ability	Low	
	Larvae Size	Not known	
	Larvae/Juvenile functional feeding group	Juveniles eat proportionally more mayfly and midge larvae	
	Adult Functional Feeding group	Predominantly aquatic insect larvae (e.g. mayflies, caddisflies and midges) and rarely fish and crayfish	
	Adult size	150 - 450 mm	
	Schooling behaviour	Not observed	
e D	Tolerance to cease-to-flow periods	Medium	
Tolerance	Temperature	Unknown (possibly medium)	
e a	Conductivity	Unknown (possibly low)	
0	Dissolved Oxygen	Unknown (possibly medium)	
	Turbidity	Unknown (possibly high)	
Ņ	Predators	Trout	
eat	Competitors		
Threats	Other	Cold-water pollution; sedimentation over egg and/or spawning sites	

References: 5, 33, 34, 35, 36, 37, 153

River	blackfish (<i>Gadopsis marmoratus</i>) Family: Gadopsidae	
	Abundance and distribution across MDB	Locally common in mid-Basin, absent in northern Basin, now very rare southern Basin (i.e. boom & bust)
	Adult Habitat	Deep permanent pools, cool- flowing water
	Adult micro-habitat association	Good instream cover such as woody debris, aquatic vegetation and boulders
	Home Range	Restricted-home range is estimated at 10-26 m; hunt in open water at night
	Longevity	>5 years
	Reproductive age	1 - 4 years
	Duration of spawning	Short
	Spawning style and timing	Single spawning, same time each year, Oct-Dec
	Spawning cues and habitat requirements	Circannual and min temp > 20 ^o , low flow/in-stream cover
2	Spawning migration	No
ţo	Spawning site	Usually inside hollow logs, although rocks and undercut banks may also be used
Life history	Courtship display	Yes
ife	Number of eggs	Usually < than 500 eggs up to 2,500 eggs
	Size and type of egg	~4 mm diameter; demersal and adhesive
	Egg Laying site	Laid in low to zero- velocity sites
	Time to hatching	
	Parental Care	
	Dispersal ability	Low
	Larvae Size	6-8 mm
	Larvae/Juvenile functional feeding group	Microcrustaceans and aquatic insects
	Adult Functional Feeding group	Opportunistic carnivore: aquatic insect larvae, crustaceans, terrestrial insects & occasionally other fish
	Adult size	Maximum length = 350 mm, usually 200-250 mm
	Schooling behaviour	Not observed
e,	Tolerance to cease-to-flow periods	Medium
anc	Temperature	Medium (upper T _{crit} = 28°C)
era	Conductivity	Low (10, 000 mg L ⁻¹)
Tolerance	Dissolved Oxygen	Medium (down to 4 mg L ⁻¹ ?)
_	Turbidity	High (up to 300 NTU)
S.		Trout and redfin
eat	Competitors	Trout and redfin
Threats	Other	Cold water pollution; snag & woody debris removal; flow modification; decreased water quality

References: 4, 5, 33, 38, 39, 40, 41, 153

Trout	rout cod (<i>Maccullochella macquariensis</i>) Family: Percichthyidae		
	Abundance and distribution across MDB	Three small populations remaining primarily in Murray River	
	Adult Habitat	Associated with deeper water (pools) and large woody debris	
	Adult micro-habitat association	Instream cover such as logs and boulders	
	Home Range	Home range of 500 m around a home snag; sometimes undertake exploratory movements of 20-60 km	
	Longevity	> 10 years	
	Reproductive age	3-5 years	
	Duration of spawning	Short	
	Spawning style and timing	Single spawning, same time each year, Oct-Dec	
	Spawning cues and habitat requirements	Circannual and min temp > 20 ^o	
2	Spawning migration	No	
Life history	Spawning site	Eggs probably deposited on hard substrates such as logs and rocks	
his	Courtship display	Not known	
fe	Number of eggs	~1200-11,000 eggs	
	Size and type of egg	2.5 - 3.6 mm diameter; demersal & adhesive	
	Egg Laying site	Probably deposited on hard substrates such as logs and rocks	
	Time to hatching	5 - 10 days	
	Parental Care	Yes	
	Dispersal ability	Generally < than 10km	
	Larvae Size	6-9 mm length	
	Larvae/Juvenile functional feeding group	Microcrustaceans and Aquatic insects	
	Adult Functional Feeding group	Fish, yabbies, mudeyes, aquatic insect larvae, shrimps and freshwater prawns	
	Adult size	Maximum length 850 mm	
	Schooling behaviour	Not known	
a	Tolerance to cease-to-flow periods	Low- Medium	
nc	Temperature	Medium (25-30ºC)	
era	Conductivity	Medium	
Tolerance	Dissolved Oxygen	Medium (down to 4 mg L ⁻¹)	
	Turbidity	Medium	
S	Predators	Birds, large fish (perhaps Murray cod), Humans	
eal	Competitors	Redfin, mosquitofish	
Threats	Other	Desnagging; sedimentation; clearing of riparian vegetation; cold-water pollution; over-fishing	

References: 5, 43, 44, 45, 46, 47, 48, 153

Murra	ay cod (<i>Maccullochella peelii</i>) Family: Percichthyidae	
	Abundance and distribution across MDB	Limited abundance and patchy distribution in low-mid altitudes of Basin
	Adult Habitat	Associated with deep holes in rivers, wetlands, large woody debris
	Adult micro-habitat association	Instream cover such as rocks, stumps, fallen trees and undercut banks
	Home Range	Acute (home snag)
	Longevity	48+ years
	Reproductive age	4-5 years
	Duration of spawning	Short
	Spawning style and timing	Single spawning, same time each year, Oct-Dec
	Spawning cues and habitat requirements	Daylength. Circannual and min temp > 14º
2	Spawning migration	Upstream migrations observed but not facultative
Į	Spawning site	Woody debris in faster flowing water
Life history	Courtship display	Yes
ife	Number of eggs	10,000 - 200,000 eggs
	Size and type of egg	3 – 3.5 mm demersal adhesive
	Egg Laying site	Usually deposited onto a hard surface such as logs, rocks or clay banks
	Time to hatching	4.5 – 13 days
	Parental Care	
	Dispersal ability	High, generally < than 10km
	Larvae Size	5 - 8 mm (have large yolk sac)
	Larvae/Juvenile functional feeding group	Copepods and cladocerans, flood born items, chironomid and other insect larvae
	Adult Functional Feeding group	'Sit and wait' predator, its' diet contains fish, crayfish and frogs, birds, eggs
	Adult size	Mass: up to 113 kg; 1.8 m total length (>450mm
	Schooling behaviour	Not known
e	Tolerance to cease-to-flow periods	High
u a	Temperature	Medium (25-30°C; lower T _{critical} = 10°C; upper T _{critical} = 37°C)
era	Conductivity	Medium (observed 3000 μS.cm ⁻¹)
Tolerance	Dissolved Oxygen	Medium (down to 4 mg L ⁻¹)
	Turbidity	High
ţ	Predators	Birds, other Murray cod, Humans
ea	Competitors	
Threats	Other	Overfishing (especially in breeding season); sedimentation causing habitat loss; altered flows; snag removal; cold-
		water pollution

References: 46, 48, 49, 50, 51, 52, 53, 54, 55, 56, 57, 153

Golde	en Perch (<i>Macquaria ambigua)</i> Family: Percichthyidae	
	Abundance and distribution across MDB	Abundant in lower-mid Basin
	Adult Habitat	Found in the lowland, warmer, turbid, slow flowing rivers
	Adult micro-habitat association	Large woody debris, macrophyte beds
	Home Range	~ 100 m for weeks or months before relocating to establish new site
	Longevity	40+ years
	Reproductive age	2-3 in males; 4 years in females
	Duration of spawning	Variable in timing otherwise short.
	Spawning style and timing	Single spawning, can delay timing, Oct-March
	Spawning cues and habitat requirements	Rising water level more important than temperature, flowing water
2	Spawning migration	Extensive upstream migration/larvae downstream drift
Life history	Spawning site	Slow flowing backwaters of main rivers
his	Courtship display	Yes
fe	Number of eggs	300,000 - 500,000 eggs
	Size and type of egg	3-4 mm diameter; semi-buoyant or planktonic
	Egg Laying site	Open water
		1-2 days
	Parental Care	No
	Dispersal ability	High
	Larvae Size	3-5 mm length
	Larvae/Juvenile functional feeding group	Obligate planktivore
	Adult Functional Feeding group	Opportunistic carnivore: shrimps, yabbies, small fish and benthic aquatic insect larvae
	Adult size	Maximum length = 760 mm (>450mm)
	Schooling behaviour	Yes
Ð	Tolerance to cease-to-flow periods	High
Tolerance	Temperature	High (upper T _{crit} = 37°C)
era	Conductivity	High (LC 50 = 38, 000 mg L ⁻¹)
	Dissolved Oxygen	High (~13% saturation for 2+hr)
	Turbidity	High (up to 400 NTU)
N.	Predators	Murray cod, birds, humans
eat	Competitors	Barriers to spawning and larval dispersal
Threats	Other	Cold water pollution, flow regulation

References: 16, 28, 30, 46, 48, 57, 58, 59, 60, 61, 62, 63, 64, 65, 66, 67, 68, 69, 153

Macq	Macquarie Perch (<i>Macquaria australasica)</i> Family: Percichthyidae	
	Abundance and distribution across MDB	At times locally abundant, but isolated, small populations in cool, upper reaches of MDB
	Adult Habitat	Coastal and inland rivers
	Adult micro-habitat association	Woody debris, undercut banks
	Home Range	Occupy well-defined home-sites during the day
	Longevity	10+ years
	Reproductive age	Males 2 years; Females 3 years
	Duration of spawning	Short
	Spawning style and timing	Single? October - December
	Spawning cues and habitat requirements	Increase in daylength and temperature, cobbles/gravel riffles
2	Spawning migration	Frequently upstream
ţ	Spawning site	Located at the foot of pools and the eggs drift
Life history	Courtship display	Yes
fe	Number of eggs	50,000-110,000 eggs
	Size and type of egg	1.0- 2.0 mm diameter; adhesive demersal
	Egg Laying site	Downstream and lodge amongst gravel and cobble in riffles
	Time to hatching	7 - 10 days
	Parental Care	No
	Dispersal ability	Generally < than 10km
	Larvae Size	7 mm length
	Larvae/Juvenile functional feeding group	Plankton, Microinvertebrates
	Adult Functional Feeding group	Carnivorous: shrimps, small benthic aquatic insect larva & lake cladocerans
	Adult size	Maximum length = 465 mm; usually 350 mm
	Schooling behaviour	Yes
a	Tolerance to cease-to-flow periods	Medium
Tolerance	Temperature	Unknown (possibly medium)
era	Conductivity	Unknown (possibly medium)
	Dissolved Oxygen	Unknown (possibly low)
	Turbidity	Unknown (possibly medium)
s	Predators	Large picivorous fish, Humans
eat	Competitors	Trout, redfin
Threats	Other	Sedimentation; cold-water pollution; vegetation loss; migration barriers; exposure to epizootic Haematopoietic
⊢		necrosis Virus (carried by Redfin perch)

References: 5, 14, 16, 30, 46, 62, 66, 70, 71, 72, 73, 74, 75, 76, 153

Estua	ry Perch (<i>Macquaria colonorum)</i> Family: Percichthyidae	
	Abundance and distribution across MDB	Small, rare populations primarily Lower Murray & Lower Lakes
	Adult Habitat	Predominantly in tidal or estuarine waters, but will travel large distances upstream into fresh waters
	Adult micro-habitat association	Woody debris, rock bars
	Home Range	Yes
	Longevity	20+
	Reproductive age	Males at 220 mm; females 280 mm
	Duration of spawning	Short
	Spawning style and timing	Pelagic mid water, increasing freshwater flows
	Spawning cues and habitat requirements	When temperatures >19°C
2	Spawning migration	Yes (downstream into Estuaries)
sto	Spawning site	Entrance of estuaries in winter
Life history	Courtship display	Not known
ife		Average 180, 000 eggs (increases with length)
	Size and type of egg	1.3 - 2.4 mm diameter; semi-buoyant, adhesive
	Egg Laying site	
		2-3 days
	Parental Care	
	Dispersal ability	High
	Larvae Size Larvae/Juvenile functional feeding group	2.2 mm length
	Adult Functional Feeding group	Obligate zooplankton In estuaries: opportunistic carnivore of shrimp & fish; freshwater: mostly caddisfly larvae & shrimp
	Addit Functional Feeding group Addit size	Maximum length = 750 mm
	Schooling behaviour	Yes
	Tolerance to cease-to-flow periods	Medium
e	Temperature	Unknown (possibly medium)
ran	Conductivity	High (tolerate fresh and saline environments)
Tolerance	Dissolved Oxygen	Unknown (possibly medium)
Ĕ	Turbidity	Unknown (possibly medium)
	Predators	Birds, Humans
Threats	Competitors	Trout, redfin
Jre	Other	River regulation
Ē		

References: 14, 30, 46, 62, 76, 77, 153

Silver	Perch (<i>Bidyanus bidyanus)</i> Family: Terapontidae	
	Abundance and distribution across MDB	Patchy abundance mid-Murray
	Adult Habitat	Lowland, turbid and slow-flowing rivers
	Adult micro-habitat association	Woody debris, vegetation beds
	Home Range	Not known
	Longevity	26+ years
	Reproductive age	3 - 5 years (males earlier females)
	Duration of spawning	Short but variable
	Spawning style and timing	In spring and summer after an upstream migration
	Spawning cues and habitat requirements	Increase in water level
2	Spawning migration	Upstream migration to spawn
Life history	Spawning site	In backwaters
his	Courtship display	Not known
fe	Number of eggs	500,000 (>10,000) eggs
	Size and type of egg	1.2-2.8 mm diameter; Buoyant and planktonic
	Egg Laying site	Open water
	Time to hatching	1-2days
	Parental Care	No
	Dispersal ability	High (drift)
	Larvae Size	3.5-3.7 mm length
	Larvae/Juvenile functional feeding group	Obligate planktivore
	Adult Functional Feeding group	Omnivorous: contains aquatic plants, snails, shrimps and aquatic insect larvae
	Adult size	Maximum length 500 mm
	Schooling behaviour	Form large schools during spawning
a	Tolerance to cease-to-flow periods	High
Tolerance	Temperature	High (upper T _{crit} = 38°C)
era	Conductivity	Medium (LC50 16, 000 mg L ⁻¹)
	Dissolved Oxygen	Medium(>2 mg L^{-1})
_	Turbidity	High
Ņ	Predators	Unknown
eat	Competitors	Redfin, carp
Threats	Other	River regulation - disrupt migration and reproduction behaviour; thermal regulation

References: 13, 14, 16, 30, 62, 63, 66, 68, 77, 78, 79, 80, 81, 153

Span	pangled perch <i>(Leiopotherapon unicolour)</i> Family: Terapontidae	
	Abundance and distribution across MDB	Widespread across NW Basin; can be especially abundant following flooding
	Adult Habitat	Rivers, billabongs, lakes, isolated dams, bore-drains, wells and waterholes in intermittent streams
	Adult micro-habitat association	Widespread
	Home Range	Not known
	Longevity	4-5 years
	Reproductive age	3-6months
	Duration of spawning	Short
	Spawning style and timing	November to February
	Spawning cues and habitat requirements	Flooding maximises recruitment
2	Spawning migration	Lateral, upstream and downstream migration
Life history	Spawning site	In shallow areas such as backwaters or still pools and eggs are spread randomly over the bottom
his	Courtship display	Yes
fe	Number of eggs	24,000-100,000 (>10,000) eggs
	Size and type of egg	0.6-0.7 mm diameter
	Egg Laying site	Eggs are spread randomly over the bottom
	Time to hatching	
	Parental Care	
	Dispersal ability	High (after heavy rain can swim across paddocks and ruts in tracks)
	Larvae Size	1.7-2.5 mm length
	Larvae/Juvenile functional feeding group	Obligate planktivore
	Adult Functional Feeding group	Omnivore, primarily carnivorous
		150-450 mm
	Schooling behaviour	Yes, form large aggregations
a	Tolerance to cease-to-flow periods	High
Ŭ L	Temperature	High (upper T _{crit} = 40°C; lethal at lower T _{crit} = 4.1°C)
era	Conductivity	High (55,000 mg L ⁻¹)
Tolerance	Dissolved Oxygen	High (0.9 mg L^{-1})
	Turbidity	High (>300 NTU)
Ŋ	Predators	Birds, Picivorous fish
eat	Competitors	
Threats	Other	Cold water pollution; barriers to movement; reduced flooding; reduced lateral connectivity with floodplains

References: 14, 27, 28, 78, 82, 83, 153

Olive perchlet/Chanda Perch <i>(Ambassis agassizii)</i> Family: Ambassidae		
	Abundance and distribution across MDB	Widespread northern NSW and Qld; extinct Vic; naturally extinct SA, but one translocated population
	Adult Habitat	Low to zero-flow habitats of lakes, creeks, swamps, wetlands and rivers
	Adult micro-habitat association	Woody habitat and aquatic vegetation
	Home Range	Not known
	Longevity	1-2 years
	Reproductive age	0-12months
	Duration of spawning	Medium
	Spawning style and timing	Oct - Dec; water temperatures 20-24°C
	Spawning cues and habitat requirements	Increase in temperature, vegetation
2	Spawning migration	Not known
Life history	Spawning site	Attach to aquatic plants, rocks and substrate
his	Courtship display	Not known
fe	Number of eggs	200 - 2,350 eggs
	Size and type of egg	0.7 mm diameter; adhesive
	Egg Laying site	Attach to aquatic plants and rocks on the streambed
	Time to hatching	5-7 days
	Parental Care	No
	Dispersal ability	Low
	Larvae Size	3.0 mm length
	Larvae/Juvenile functional feeding group	Not known
	Adult Functional Feeding group	Carnivorous: microcrustaceans (copepods and cladocera), aquatic/terrestrial insects & rarely small fish
	Adult size	<150 mm
	Schooling behaviour	Forms almost stationary, small schools during day close to in-stream cover; disperse during darkness
a	Tolerance to cease-to-flow periods	Low
Tolerance	Temperature	Possibly High
era	Conductivity	Medium (15102 μS.cm ⁻¹)
	Dissolved Oxygen	Possibly High
- F	Turbidity	Medium - High (144 NTU)
s	Predators	Redfin, mosquitofish
eat	Competitors	
Threats	Other	Cold-water pollution that restricts spawning; habitat degradation; river regulation; vegetation loss
- F		

References: 5, 16, 27, 28, 84, 153

Cong	Congolli <i>(Pseudaphritis urvillii)</i> Family: Pseudaphritidae		
	Abundance and distribution across MDB	Limited abundance; restricted to Lower-Murray drainage	
	Adult Habitat	Primarily an estuarine species, but can live in freshwater and/or sea; wetlands and a few lowland streams	
	Adult micro-habitat association	Partially buried leaf litter or sand; habitat cover such as logs, rocks or overhanging rocks	
	Home Range	Not known	
	Longevity	Not known	
	Reproductive age	4-6 years	
	Duration of spawning	Short	
	Spawning style and timing	Autumn- winter	
	Spawning cues and habitat requirements	High flows (downstream migration of females to estuaries)	
~	Spawning migration	Upstream migration	
Life history	Spawning site	Estuaries	
his	Courtship display	Not known	
fe	Number of eggs	400,000 eggs	
=	Size and type of egg	Not known	
	Egg Laying site	Not known	
		Not known	
	Parental Care	Not known	
	Dispersal ability	Not known	
	Larvae Size	Not known	
	Larvae/Juvenile functional feeding group	Not known	
	Adult Functional Feeding group	Predominantly an opportunistic benthic carnivore; ambush predator on small fish	
	Adult size	Maximum length = ~330 mm; commonly 150-200 mm	
	Schooling behaviour	Not known	
a	Tolerance to cease-to-flow periods	Low	
ů n	Temperature	Low (upper T _{crit} = 20°C)	
era	Conductivity	High (35, 000 mg L ⁻¹ ; LC50 = 17, 000 mg L ⁻¹)	
Tolerance	Dissolved Oxygen		
	Turbidity		
Ŋ	Predators	Large picivorous fish, birds, humans	
eat	Competitors		
Threats	Other	Loss of connectivity; reduced flows; desiccation of lowland habitats	

References: 4, 5, 9, 16, 25, 85, 86, 153

Hyrtl	's tandan <i>(Neosilurus hyrtlii)</i> Family: Plotosidae	
	Abundance and distribution across MDB	Occurs only in northern region of MDB, locally abundant
	Adult Habitat	Flowing waters or still areas such as billabongs and lagoons
	Adult micro-habitat association	Soft substrates
	Home Range	Yes
	Longevity	Up to 5 years
	Reproductive age	12 months
	Duration of spawning	October - December
	Spawning style and timing	Spring-summer
	Spawning cues and habitat requirements	Possibly triggered by rising water levels and temperature
2	Spawning migration	Upstream migration
Life history	Spawning site	Gravel beds
his	Courtship display	Not known
fe	Number of eggs	3,630 eggs
	Size and type of egg	1.3 mm, but 2.6 mm when water hardened
	Egg Laying site	Gravel beds
	Time to hatching	3 days
	Parental Care	
	Dispersal ability	Medium
	Larvae Size	5.7-6.0 mm length
	Larvae/Juvenile functional feeding group	Plankton, early instars of insects
	Adult Functional Feeding group	Nocturnal, benthic carnivore: chironomids, caddisflies, mayflies, microcrustaceans, molluscs & detritus
	Adult size	454 mm (150 - 450 mm)
	Schooling behaviour	Yes
a	Tolerance to cease-to-flow periods	Medium
ũ	Temperature	Possibly intolerant of low temperatures (lower $T_{crit} = 8 - 12^{\circ}C$)
era	Conductivity	Low (1855 μS.cm ⁻¹)
Tolerance	Dissolved Oxygen	Possibly Low
	Turbidity	High
, S	Predators	Large picivorous fish, birds, humans
Threats	Competitors	
, Å	Other	Barriers to movement
F		

Reference: 5, 28, 29, 87, 88, 89, 153

Rend	ahl's tandan <i>(Porochilus rendahli)</i> Family: Plotosidae	
	Abundance and distribution across MDB	Limited, rare distribution in southern Qld
	Adult Habitat	Turbid rivers and lagoons
	Adult micro-habitat association	Not known
	Home Range	Not known
	Longevity	Not known
	Reproductive age	Males: 100 mm total length; Females: 110mm total length (0-12 months?)
	Duration of spawning	October - December
	Spawning style and timing	
	Spawning cues and habitat requirements	Temperature exceeding 28°C
2	Spawning migration	Not known
ţ	Spawning site	Muddy lagoons
Life history	Courtship display	Not known
ife	Number of eggs	900 eggs, but up to 3465 eggs have been recorded
	Size and type of egg	1.3 mm diameter
	Egg Laying site	
	Time to hatching	
	Parental Care	
	Dispersal ability	
	Larvae Size	
	Larvae/Juvenile functional feeding group	Not known
	Adult Functional Feeding group	Benthic carnivore: aquatic insect larvae (e.g. chironomids and mayflies), microcrustaceans & detritus
	Adult size	240mm (150 - 450 mm) length
	Schooling behaviour	Not known
e	Tolerance to cease-to-flow periods	Medium
anc	Temperature	High (found in temperatures ranging 26-38°C)
er	Conductivity	Low – Medium (258 µS.cm ⁻¹)
Tolerance	Dissolved Oxygen	High (2.0 mg L^{-1})
	Turbidity	Medium – High (170 NTU)
t	Predators	Large picivorous fish, birds
e a	Competitors	
Threats	Other	

References: 5, 28, 29, 88, 89, 153

Fresh	Freshwater catfish <i>(Tandanus tandanus)</i> Family: Plotosidae		
	Abundance and distribution across MDB	Widespread across Basin, but declining abundance in low, slow-flowing rivers	
	Adult Habitat	Lowland rivers, lake and wetland habitats	
	Adult micro-habitat association	Macrophytes, gravel substrates	
	Home Range	Relatively sedentary, most individuals move < 5 km	
	Longevity	8+ years	
	Reproductive age	3-5 years	
	Duration of spawning	Short	
	Spawning style and timing	Single spawning, same time each year (Oct - Dec)	
	Spawning cues and habitat requirements	Circannual and min temp > 24°C, nest builder	
2	Spawning migration	No	
Life history	Spawning site	Nests	
his	Courtship display	Elaborate	
fe	Number of eggs	26,000+ eggs	
	Size and type of egg	3mm diameter; demersal	
	Egg Laying site	Build nests constructed from pebbles and gravel, with coarser material in the centre	
	Time to hatching		
		Yes - but abandons nest if low flows expose it	
	Dispersal ability	Low	
	Larvae Size	7 mm length	
	Larvae/Juvenile functional feeding group	Aquatic insects; especially chironomids	
	Adult Functional Feeding group	Opportunistic carnivore: shrimps, Yabbies, aquatic insects, snails and small fishes (eat carp gudgeons)	
	Adult size	Maximum length - 900 mm; usually < 200 mm	
	Schooling behaviour		
a	Tolerance to cease-to-flow periods	High	
Ŭ	Temperature	High (prefer high temperatures)	
era	Conductivity	High (juveniles have lower tolerance than adults)	
Tolerance	Dissolved Oxygen	High (0.3 mg L^{-1})	
	Turbidity	High (>250 NTU)	
Ņ	Predators	Eggs and larvae preyed upon by other fish, birds, humans	
eat	Competitors	Carp and redfin	
Threats	Other	Cold water pollution ; barriers to movement; loss of habitat	

References: 28, 29, 68, 89, 90, 91, 92, 153

Lagoc	on goby <i>(Tasmanogobius lasti)</i> Family: Gobiidae	
	Abundance and distribution across MDB	Only found in Lower Lakes and Coorong, where it is widespread but abundance is poor
	Adult Habitat	Estuaries, but found in areas of freshwater discharge. Completes lifecycle in freshwater streams/lakes
	Adult micro-habitat association	Estuaries
	Home Range	Not known
	Longevity	Not known, likely to be 1 – 2 years
	Reproductive age	Not known likely to be <12 months
	Duration of spawning	Not known
	Spawning style and timing	Not known
	Spawning cues and habitat requirements	Not known
~	Spawning migration	Not known
ţ.	Spawning site	Not known
Life history	Courtship display	Not known
fe	Number of eggs	Not known; likely to be <2,000 eggs
=	Size and type of egg	Not known
	Egg Laying site	Not known
	Time to hatching	Not known
	Parental Care	Not known
	Dispersal ability	Not known
	Larvae Size	Not known
	Larvae/Juvenile functional feeding group	Not known
	Adult Functional Feeding group	Benthic, burrowing species
	Adult size	Maximum length 55 mm
	Schooling behaviour	Not known
U	Tolerance to cease-to-flow periods	Medium
nc	Temperature	Not known
era	Conductivity	High (55,000 μS.cm ⁻¹)
Tolerance	Dissolved Oxygen	Not known
	Turbidity	Not known
, s	Predators	Picivorous fish, birds
eat	Competitors	
Threats	Other	

References: 2, 9, 153

Tama	Tamar goby <i>(Afurcagobius tamarensis)</i> Family: Gobiidae		
	Abundance and distribution across MDB	Only found in Lower Lakes & Coorong, where it is widespread but abundance is poor	
	Adult Habitat	Estuarine species, but also found in adjacent freshwater streams and lakes	
	Adult micro-habitat association	Mud substrates, rocks, burrowing	
	Home Range	Not known	
	Longevity	Not known, likely to be 1 – 2 years	
	Reproductive age	Not known likely to be <12 months	
	Duration of spawning	Spring	
	Spawning style and timing	Not known	
	Spawning cues and habitat requirements	Not known	
2	Spawning migration	Not known	
<u>ī</u>	Spawning site	Not known	
Life history	Courtship display	Elaborate	
fe	Number of eggs	Not known	
	Size and type of egg	Not known	
	Egg Laying site	Not known	
	Time to hatching	Not known	
	Parental Care	Not known	
	Dispersal ability	Not known	
	Larvae Size	Not known	
	Larvae/Juvenile functional feeding group	Benthic, burrowing species	
	Adult Functional Feeding group	Not known	
	Adult size	Maximum length = ~110 mm; commonly 80 mm	
	Schooling behaviour		
a	Tolerance to cease-to-flow periods	Medium	
nc	Temperature	Medium	
era	Conductivity	High (55,000 μS.cm ⁻¹)	
Tolerance	Dissolved Oxygen	Medium to high	
	Turbidity	Medium	
ۍ ۲	Predators		
Threats	Competitors		
۔ بر	Other		

References: 2, 9, 16, 93, 153

West	Western blue-spot goby (<i>Pseudogobius olorum</i>) Family: Gobiidae		
	Abundance and distribution across MDB	Only found in Lower Lakes & Coorong, but locally abundant	
	Adult Habitat	Marginal freshwater/estuarine species: brackish estuaries and associated freshwater streams and lakes	
	Adult micro-habitat association	Aquatic vegetation, mud or rock substrates	
	Home Range	Not known	
	Longevity	Not known likely to be 1 – 2 years	
	Reproductive age	Not known likely to be 0 – 12 months	
	Duration of spawning	Not known	
	Spawning style and timing	Early to late spring	
	Spawning cues and habitat requirements	Aquatic vegetation,	
2	Spawning migration	Not known	
Life history	Spawning site	Aquatic vegetation	
his	Courtship display	Not known	
fe	Number of eggs	Not known; likely to be < 2000 eggs	
	Size and type of egg	Not known	
	Egg Laying site	Dense aquatic vegetation in spring in the upper reaches of estuaries	
	Time to hatching	Not known	
	Parental Care	Yes	
	Dispersal ability	Not known	
	Larvae Size	Not known	
	Larvae/Juvenile functional feeding group	Not known	
	Adult Functional Feeding group	Benthic and burrowing - in Western Australia, the species consumed benthic crustaceans and algae	
	Adult size	60mm (<150 mm)	
	Schooling behaviour	Not known	
a	Tolerance to cease-to-flow periods	Medium	
Ŭ	Temperature	Medium	
era	Conductivity	High	
Tolerance	Dissolved Oxygen	Medium	
	Turbidity	Medium	
Ŋ	Predators	Picivorous fish, birds,	
eat	Competitors	Not known	
Threats	Other	Not known	

References: 2, 9, 16, 93, 94, 153

Climb	Climbing galaxias (Galaxias brevipinnis) Family: Galaxiidae		
	Abundance and distribution across MDB	Largely restricted to upper Murray	
	Adult Habitat	Prefer flowing rocky or silt based pools and riffles	
	Adult micro-habitat association	Abundant vegetation and canopy	
	Home Range	Not known	
	Longevity	5 years	
	Reproductive age	12 months	
	Duration of spawning	April - May	
	Spawning style and timing	In coastal streams and landlocked populations- spawn in autumn-winter	
	Spawning cues and habitat requirements	Rise in water level, water level higher than normal level	
2	Spawning migration	No	
Į	Spawning site	Adult habitats	
Life history	Courtship display	Not known	
fe	Number of eggs	3,000 -7, 000 eggs	
	Size and type of egg	1.8-2.1 mm diameter; round and adhesive	
	Egg Laying site	Presumably scatters eggs amongst vegetation at stream edge	
		Hatch in next flood	
	Parental Care		
	Dispersal ability	High (larvae drift downstream to sea (5-6 months) before migrating upstream (freshwater and/or estuaries)	
	Larvae Size	5.7 - 7.0 mm length	
	Larvae/Juvenile functional feeding group	Pelagic larvae feed at sea or in lakes	
	Adult Functional Feeding group	Aquatic invertebrates: mayflies, caddisflies dipterans and small crustaceans.	
	Adult size	Maximum size - 270 mm, usually 150 - 180 mm	
	Schooling behaviour	Yes; For spawning aggregations	
a	Tolerance to cease-to-flow periods	Low	
nc	Temperature	Low (upper T _{critical} = 23°C)	
era	Conductivity	High (35, 000 mg L^{-1})	
Tolerance	Dissolved Oxygen	Medium	
	Turbidity	Medium	
Ŋ	Predators	Trout and redfin	
eat	Competitors	Competes with other galaxiids	
Threats	Other	Vegetation loss	

References: 16, 38, 77, 95, 96, 97, 153

Barred galaxias <i>(Galaxias fuscous)</i> Family: Galaxiidae		
	Abundance and distribution across MDB	~20 populations in headwaters of Goulburn catchment
	Adult Habitat	Cool, clear, upland streams
	Adult micro-habitat association	Stony or sandy substrates
	Home Range	Not known but likely
	Longevity	Not known but likely 1-2 years
	Reproductive age	Not known but likely 0 – 12 months
	Duration of spawning	Single spawning? late winter to early spring
	Spawning style and timing	Aerated flowing water
	Spawning cues and habitat requirements	Rising water level, aerated water
~	Spawning migration	Streambed or aquatic vegetation
ţ	Spawning site	Same as adult habitat
Life history	Courtship display	Not known
fe	Number of eggs	500 (<2,000) eggs
	Size and type of egg	2.2mm demersal, adhesive
	Egg Laying site	Laid under large boulders
	Time to hatching	Days to weeks
	Parental Care	Not known
	Dispersal ability	Low
	Larvae Size	Not known
	Larvae/Juvenile functional feeding group	Not known
	Adult Functional Feeding group	Drifting and benthic aquatic invertebrates
	Adult size	Maximum size -160 mm, usually 70-90 mm
	Schooling behaviour	Not known
a	Tolerance to cease-to-flow periods	Low
Ŭ	Temperature	Low
era	Conductivity	Low
Tolerance	Dissolved Oxygen	Low
	Turbidity	Low
Ņ	Predators	Picivorous fish, birds
eal	Competitors	Trout
Threats	Other	
_		

References: 16, 38, 77, 95, 98, 99, 100, 101, 153

Comr	Common galaxias <i>(Galaxias maculatus)</i> Family: Galaxiidae		
	Abundance and distribution across MDB	Common in Lower Lakes and in lowland regions of Lower Murray region	
	Adult Habitat	Permanent pools, spring fed, Lakes, lower Murray River	
	Adult micro-habitat association	Habitat generalists: abundant vegetation cover	
	Home Range	Not known	
	Longevity	Mostly up to 3 years	
	Reproductive age	~ 12 months (some at 2 years)	
	Duration of spawning	Short	
	Spawning style and timing	Coastal populations in autumn; landlocked late winter - early spring	
	Spawning cues and habitat requirements	Rising water levels	
2	Spawning migration	Coastal: downstream migration to brackish areas; landlocked: short migration into tributaries (high flows)	
Life history	Spawning site	Coastal: above normal tideline in estuaries; landlocked: terrestrial vegetation above normal water line	
his	Courtship display	Not known	
ife	Number of eggs	Up to 13, 500 eggs	
	Size and type of egg	1 mm diameter; adhesive	
	Egg Laying site		
	-	10-31 days, eggs hatch 2hrs post re-immersion	
	Parental Care		
	Dispersal ability	High, drift	
	Larvae Size	7 mm length	
	Larvae/Juvenile functional feeding group	Cease feeding during inland migration	
	Adult Functional Feeding group	Coastal - carnivorous; landlocked - mainly amphipods, chironomid larvae and microcrustaceans	
	Adult size	Maximum size 190 mm; usually < 100 mm	
	Schooling behaviour	Yes, forms dense aggregations at both larval and adult phase	
a	Tolerance to cease-to-flow periods	Medium	
u c	Temperature	Low (upper T _{critical} = 24.5°C)	
era	Conductivity	High (30, 000 mg L^{-1} ; LC50 = 62, 000 mg L^{-1})	
Tolerance	Dissolved Oxygen	Uknown (possibly medium)	
_	Turbidity	Medium (migrating juveniles avoid high turbidity)	
ទ	Predators	Trout, redfin, other picivorous fish, birds	
eat	Competitors		
Threats	Other	Reduced flows may limit recruitment and migration ; desiccation of refuge riffles	

9, 16,25,77,95,102,103,104,105,153

Mountain galaxias <i>(Galaxias olidus)</i> Family: Galaxiidae		
	Abundance and distribution across MDB	Widespread throughout southeast of Basin, but populations declining
	Adult Habitat	Generally shallow, flowing areas at higher elevations
	Adult micro-habitat association	High instream structural integrity and heterogeneity
	Home Range	Yes (<20m)
	Longevity	Up to 5 years
	Reproductive age	12 months – 2 years
	Duration of spawning	Short
	Spawning style and timing	Single spawning - Late Winter or Summer
	Spawning cues and habitat requirements	None known
2	Spawning migration	No
Life history	Spawning site	Same as adult habitat
his	Courtship display	Not known
ife	Number of eggs	50-400 eggs
	Size and type of egg	1.2-2.0mm, demersal, adhesive
	Egg Laying site	Under stones in riffles
	Time to hatching	
	Parental Care	
	Dispersal ability	High
	Larvae Size	10 mm length
	Larvae/Juvenile functional feeding group	Not known
	Adult Functional Feeding group	Aquatic and terrestrial insects
	Adult size	140 mm: commonly 70-80mm
	Schooling behaviour	Yes
e	Tolerance to cease-to-flow periods	Low
nc	Temperature	Medium (upper T _{critical} = 32°C)
Tolerance	Conductivity	Low (1, 500 mg L^{-1})
ē	Dissolved Oxygen	Medium
	Turbidity	High
a	Predators	Trout, other picivorous fish, birds
Thre	Competitors	Trout
	Other	

References: 16, 77, 95,106,107,108,153

Flathe	Flathead galaxias <i>(Galaxias rostratus)</i> Family: Galaxiidae		
	Abundance and distribution across MDB	Patchy, limited distribution in southern Basin	
	Adult Habitat	Found in billabongs, lakes, swamps and rivers	
	Adult micro-habitat association	Main channel of rivers, wetlands, lakes	
	Home Range	Not known	
	Longevity	Not known likely up to 3 years	
	Reproductive age	Probably 12 months, when 80 mm long	
	Duration of spawning	Short	
	Spawning style and timing	Single spawning - Late Winter or Summer	
	Spawning cues and habitat requirements	None known (when temperature > 10.5 deg C)	
5	Spawning migration	Not known	
ē	Spawning site	Mid-open water	
Life history	Courtship display	Not known	
fe	Number of eggs	3,000 -7,000 eggs; laid several times over a period of 4 weeks	
	Size and type of egg	1.3 - 1.6 mm diameter: planktonic and demersal	
	Egg Laying site	Open water, eggs settle to benthos	
	Time to hatching	Up to 9 days	
	Parental Care		
	Dispersal ability	Medium	
	Larvae Size	5.7 - 8.1 mm length	
	Larvae/Juvenile functional feeding group	Not known	
	Adult Functional Feeding group	Predominantly aquatic insects with some microcrustaceans	
	Adult size	146 mm; commonly <100mm	
	Schooling behaviour	Yes, congregate in mid-water	
a	Tolerance to cease-to-flow periods	Medium	
u Č	Temperature	High (prefers high temperatures)	
era	Conductivity	Medium	
Tolerance	Dissolved Oxygen	Unknown (possibly medium)	
-	Turbidity	Medium	
Ś	Predators	Possibly redfin and mosquitofish	
eat	Competitors	Possibly redfin and mosquitofish	
Threats	Other	Cold water pollution	
- F			

References: 5, 16, 77, 95, 109, 153

Spott	Spotted galaxias <i>(Galaxias truttaceus)</i> Family: Galaxiidae		
	Abundance and distribution across MDB	Small populations present in the upper Campaspe and Loddon drainages	
	Adult Habitat	Tributaries	
	Adult micro-habitat association	Woody debris, boulders, under-cut banks, pool edges	
	Home Range	Not known but likely	
	Longevity	Not known	
	Reproductive age	Not known but 0-12 months likely	
	Duration of spawning	Short	
	Spawning style and timing	Single spawning - autumn to winter	
	Spawning cues and habitat requirements	Not known	
~	Spawning migration	Upstream into headwater tributaries	
Life history	Spawning site	Not known	
his	Courtship display	Not known	
fe	Number of eggs	1, 000 - 16, 000 eggs	
	Size and type of egg	1.3 - 1.6 mm diameter	
	Egg Laying site	Deposited amongst instream aquatic vegetation	
	Time to hatching	28 days	
	Parental Care	No	
	Dispersal ability	High	
	Larvae Size	6.5 - 9.0 mm length	
	Larvae/Juvenile functional feeding group	Not known	
	Adult Functional Feeding group	Carnivorous: aquatic insect larvae, terrestrial insects & food drift mid-water (caddisflies and mayflies)	
	Adult size	maximum length = > 200 mm; usually 120-140 mm	
	Schooling behaviour	Not known	
e	Tolerance to cease-to-flow periods	Unknown (possibly medium)	
inc	Temperature	Unknown (possibly medium)	
Tolerance	Conductivity	High (larval marine phase)	
2	Dissolved Oxygen	Unknown (possibly medium)	
	Turbidity	Unknown (possibly medium)	
ស	Predators	Trout species	
eat	Competitors	When translocated, spotted galaxias may outcompete other native species	
Threats	Other	Habitat loss	

References: 16, 77, 95, 110, 111, 112, 153

Carp	gudgeon complex (Hypseleotris spp.) Family: Eleotridae	
	Abundance and distribution across MDB	Highly abundant & widespread in lowland reaches of Basin (7 morpho-species found; difficult to distinguish
	Adult Habitat	In turbid, slow flowing rivers, adults littoral, larvae pelagic
	Adult micro-habitat association	Cover from boulders and aquatic vegetation
	Home Range	Not known
	Longevity	2-3 years
	Reproductive age	0-12 months
	Duration of spawning	Short
	Spawning style and timing	Protracted from Late winter to Autumn in the lower Murray River
	Spawning cues and habitat requirements	Not known
2	Spawning migration	None known, low flow
Life history	Spawning site	Hard substrates, logs, debris
his	Courtship display	Yes
fe	Number of eggs	1,000-2,000 eggs: mean ~1350 eggs
	Size and type of egg	Attached demersal
		Shallow flooded backwaters amongst macrophytes & woody debris
	Time to hatching	•
	Parental Care	
	Dispersal ability	High
	Larvae Size	1.7-2.1 mm length
	Larvae/Juvenile functional feeding group	Obligate planktivore
	Adult Functional Feeding group	Zooplankton, microinvertebrates, terrestrial invertebrates
	Adult size	60 mm, commonly 30 – 40 mm
	Schooling behaviour	Schools in moderately flowing water
a	Tolerance to cease-to-flow periods	High
nc	Temperature	Medium to High
era	Conductivity	High (~26, 000 mg L^{-1} ; LC50 = 50, 000 mg L^{-1})
Tolerance	Dissolved Oxygen	High (tolerant < 1 mg L ⁻¹ ; for short periods; instigate ASR; eggs vulnerable)
- F	Turbidity	High
Ŋ	Predators	Redfin
eat	Competitors	Mosquitofish
Threats	Other	Vegetation loss; infestation of introduced tapeworm, Bothriocephalus acheilognathi

References: 16, 28, 77, 113, 114, 115, 116, 117, 118, 119, 153

Purpl	Purple-spotted Gudgeon <i>(Mogurnda adspersa)</i> Family: Eleotridae		
	Abundance and distribution across MDB	Locally abundant in Qld reaches; patchy & rare in NSW; extinct Vic; translocated population in SA	
	Adult Habitat	Benthic species	
	Adult micro-habitat association	Cobble and rock cover in Qld range, aquatic vegetation in southern range	
	Home Range	Not known, likely	
	Longevity	3 + years	
	Reproductive age	6 months	
	Duration of spawning	Short	
	Spawning style and timing	Multiple spawning, Hard surfaces, spring and summer	
	Spawning cues and habitat requirements	Increase in temperature	
2	Spawning migration	No	
ito	Spawning site	Hard surfaces, adult habitat	
Life history	Courtship display	Yes	
ife	Number of eggs	100-1,300 eggs (mean ~500 eggs)	
	Size and type of egg	1.3 mm -3.8 mm; adhesive	
	Egg Laying site	Deposit in single batch on a rock, log or aquatic plants.	
	Time to hatching	,	
	Parental Care		
	Dispersal ability	Low	
	Larvae Size	4 mm length	
	Larvae/Juvenile functional feeding group	Zooplankton, insect larvae	
	Adult Functional Feeding group	Slow-moving ambush predator: small fish and aquatic macroinvertebrates and also worms and tadpoles	
	Adult size	Maximum length = 152 mm; commonly 60-120 mm	
	Schooling behaviour	Not known	
g	Tolerance to cease-to-flow periods	High	
an	Temperature	High (upper T _{critical} 34°C; appear inactive in winter)	
Tolerance	Conductivity	Medium to High (southern sp. ~35, 000; LC50 = 17, 100 mg L ⁻¹)	
L L	Dissolved Oxygen	High	
	Turbidity	High	
ts	Predators	Mosquitofish and redfin perch	
Threats	Competitors	Compete with other native fish species	
Ţ	Other	Possibly fluctuations in water levels as result of river regulation	

References: 5, 16, 28, 77, 120, 121, 153

Flathead gudgeon (Philypnodon grandiceps) Family: Eleotridae		
	Abundance and distribution across MDB	Largely absent in upland areas of Basin; patchy in mid-regions, locally abundant in southern reaches
	Adult Habitat	Found in lowland streams or lakes and dams
	Adult micro-habitat association	Weedy/muddy areas with abundant cover in the form or rocks or logs, slow flow
	Home Range	Not known
	Longevity	Not known
	Reproductive age	Not known likely <12 months
	Duration of spawning	Protracted from Late winter - Autumn
	Spawning style and timing	Protracted, serial or repeat
	Spawning cues and habitat requirements	None known, low flow, when temperature between 18 - 27°C
2	Spawning migration	Not known
Life history	Spawning site	Hard surfaces: wood, debris
his	Courtship display	Yes
ife		1,400-2,300 eggs
		1.5-2.2 mm, demersal, adhesive
	Egg Laying site	Attach to solid objects such as rocks and wood and
	Time to hatching	4 - 6 days
	Parental Care	
	Dispersal ability	Low
	Larvae Size	3.8 mm length
	Larvae/Juvenile functional feeding group	Not known
	Adult Functional Feeding group	Sit and wait predator - carnivorous ambush predator of aquatic insects, molluscs, tadpoles, crustaceans and small fish
	Adult size	Maximum length = 115 mm; usually 80 mm
	Schooling behaviour	Not known
<u>e</u>	Tolerance to cease-to-flow periods	Unknown (possibly high)
Tolerance	Temperature	High
era	Conductivity	High (24, 600 mg L^{-1} ; LC50 = 23,700 mg L^{-1} at fast acclimation; 40, 000 mg L^{-1} slow acclimation)
2	Dissolved Oxygen	High (tolerant below 1 mg L ⁻¹ for short periods, instigate ASR
	Turbidity	Unknown (possibly high)
U	Predators	Redfin
Thre	Competitors	Mosquito fish
	Other	Vegetation loss

References: 2, 4, 16, 28, 77, 117, 122, 123, 153

Dwar	Dwarf flathead gudgeon (Philypnodon macrostomus) Family: Eleotridae		
	Abundance and distribution across MDB	Regionally common in coastal streams in Qld, Vic & SA; patchy distribution inland regions of MDB	
	Adult Habitat	Reportedly prefer calm waters;	
	Adult micro-habitat association	Over mud and rock substrates or in weedy cover	
	Home Range	Not known	
	Longevity	Not known	
	Reproductive age	Not known likely <12 months	
	Duration of spawning	Not known	
	Spawning style and timing	Not known	
	Spawning cues and habitat requirements	In aquaria breed at temperatures of 19-22°C.	
2	Spawning migration	Not known	
Life history	Spawning site	Hard surfaces, wood, debris	
his	Courtship display	Yes	
fe	Number of eggs	Not known	
	Size and type of egg	Not known, likely demersal, adhesive	
	Egg Laying site	Hard surfaces, wood, debris	
	Time to hatching	4 -5 days in aquaria	
		Yes	
	Dispersal ability	Low?	
	Larvae Size	Not known	
	Larvae/Juvenile functional feeding group	Not known	
	Adult Functional Feeding group	Benthic carnivore, feeding mainly on aquatic insects and their larvae such as chironomids, mayflies and caddisflies	
	Adult size	Maximum length = 65 mm; rarely more than 40 mm.	
	Schooling behaviour	Not known	
a	Tolerance to cease-to-flow periods	Unknown (possibly medium)	
Tolerance	Temperature	Unknown (possibly medium - high)	
era	Conductivity	Unknown (possibly medium - high)	
	Dissolved Oxygen	Unknown (possibly medium - high)	
	Turbidity	Unknown (possibly medium - high)	
Ŋ	Predators	Mosquitofish	
eat	Competitors		
Threats	Other		

References: 2, 4, 9, 16, 28, 38, 77, 117, 153

Austr	Australian smelt <i>(Retropinna semoni)</i> Family: Retropinnidae		
	Abundance and distribution across MDB	Highly abundant in low to mid altitudes SE Australia	
	Adult Habitat	Billabongs, wetlands and main river channels, pelagic	
	Adult micro-habitat association	Habitat generalists	
	Home Range	Not known but unlikely	
	Longevity	3+ years	
	Reproductive age	6-9 months	
	Duration of spawning	September - March	
	Spawning style and timing	Protracted, serial or repeat, Sept-Mar (when temp 15 - 18°C)	
	Spawning cues and habitat requirements	None known, most conditions	
2	Spawning migration	Not known, likely?	
ţ	Spawning site	Broadcast over substrate and/or aquatic vegetation	
Life history	Courtship display	Yes	
ife	Number of eggs	100-1,200 eggs; mean ~500 eggs	
	Size and type of egg	1 mm diameter; demersal adhesive	
	Egg Laying site	Sink and adhere to aquatic vegetation, sediment or debris	
		9 - 10 days	
	Parental Care	No	
	Dispersal ability	High	
	Larvae Size	4.6 – 5mm length	
	Larvae/Juvenile functional feeding group	Planktivorous	
	Adult Functional Feeding group	Zooplankton (especially cladocerans)	
	Adult size	Maximum length 100 mm; usually 40 – 60 mm	
	Schooling behaviour	Large pelagic schools (1000's individuals) in open water	
8	Tolerance to cease-to-flow periods	High	
ane	Temperature	High (upper T _{critical} = 28°C)	
Tolerance	Conductivity	High (LC50 = 59, 000 mg L-1)	
	Dissolved Oxygen	Moderate (<2 mg L ⁻¹ , ASR poor)	
	Turbidity	High	
Threats	Predators	Trout (only exist in trout free streams)	
	Competitors	Minuting bandans, and the foregoing the second stress	
Ę	Other	Migration barriers – might be fragmenting populations	

References: 2, 4, 9, 16, 28, 77, 84, 122, 123, 124, 125, 153

Murra	Murray River Rainbowfish (<i>Melanotaenia fluviatilis</i>) Family: Melanotaeniidae		
	Abundance and distribution across MDB	Patchy distribution across MDB; disappeared from Lower reaches of Murray	
	Adult Habitat	Prefer backwaters, billabongs and wetlands	
	Adult micro-habitat association	Aquatic vegetation and woody debris	
	Home Range	Not known	
	Longevity	3 years	
	Reproductive age	10 -12 months	
	Duration of spawning	Short	
	Spawning style and timing	Single spawning, late winter or summer	
	Spawning cues and habitat requirements	None known	
2	Spawning migration	Not known	
ţ	Spawning site	Adult habitat: aquatic vegetation	
Life history	Courtship display	Yes	
ife	Number of eggs	130 eggs, range 35-333 eggs	
	Size and type of egg	1.3 - 1.8 mm demersal, adhesive	
	Egg Laying site	Eggs sink and lodge amongst aquatic plants, where they attach via adhesive threads	
	Time to hatching	•	
	Parental Care		
	Dispersal ability	low	
	Larvae Size	~2.0-3.7 mm length	
	Larvae/Juvenile functional feeding group	Not known; likely zooplankton	
	Adult Functional Feeding group	Carnivorous: aquatic invertebrates, terrestrial invertebrates that fall on the water surface and some filamentous algae	
	Adult size	Maximum length = 90 mm, usually < 70 mm	
	Schooling behaviour	Schools of 30 or more are commonly seen swimming just below the water surface.	
e	Tolerance to cease-to-flow periods	Medium	
Tolerance	Temperature	Medium (upper T _{critical} = 28°C and prolonged periods <7°C decrease fitness)	
era	Conductivity	High (30, 000 mg L ⁻¹)	
2	Dissolved Oxygen	Medium (down to 4 mg L ⁻¹)	
	Turbidity	High (up to 300 NTU	
ស	Predators	Redfin perch and larvae by mosquitofish	
Threats	Competitors		
	Other	Loss of vegetation cover ; coldwater pollution	

References: 2, 4, 9, 16, 77, 122, 123, 126, 153

Deser	rt Rainbowfish (<i>Melanotaenia splendida tatei)</i> Family: M	lelanotaeniidae
	Abundance and distribution across MDB	Recently identified lower Warrego & Paroo Rivers,
	Adult Habitat	Ephemeral water bodies, swim just below water surface
	Adult micro-habitat association	Slow flowing rivers, lakes, bores, waterholes
	Home Range	Not known
	Longevity	Not known, likely 2-3 years
	Reproductive age	At 30 – 35 mm length
	Duration of spawning	October - March
	Spawning style and timing	Batch spawner, onto vegetation
	Spawning cues and habitat requirements	Temperature >20°C
2	Spawning migration	Not known
ē	Spawning site	Aquatic vegetation
Life history	Courtship display	Yes
fe	Number of eggs	In aquaria: 80 - 100 eggs; usually in daily batches
	Size and type of egg	0.8 - 0.95 mm diameter, demersal, adhesive
	Egg Laying site	Laid amongst aquatic plants or on the exposed roots of riparian vegetation
	Time to hatching	In aquaria after 7 days at 24°C
	Parental Care	
	Dispersal ability	High
	Larvae Size	4.0 - 4.5 mm length
	Larvae/Juvenile functional feeding group	Not known
	Adult Functional Feeding group	Omnivorous: small aquatic invertebrates and filamentous algae
	Adult size	Maximum length = 90 mm
	Schooling behaviour	Yes
U	Tolerance to cease-to-flow periods	High
nc	Temperature	High
era	Conductivity	Unknown (possibly medium)
Tolerance	Dissolved Oxygen	Unknown (possibly high)
	Turbidity	Unknown (possibly high)
S	Predators	Mosquitofish
eat	Competitors	Mosquitofish
Threats	Other	

References: 28, 127, 153

Long-	Long-finned eel (<i>Anguilla reinhardtii)</i> Family: Anguillidae		
	Abundance and distribution across MDB	Low abundance in Condamine-Balonne drainage in southern Qld and Lower Lakes of Murray River	
	Adult Habitat	Flowing water also lagoons and swamps	
	Adult micro-habitat association	Preferred habitats include undercut banks and areas with snags	
	Home Range	Restricted home range of 300 m or less (unless migrating to ocean to spawn)	
	Longevity	50+ years	
	Reproductive age	Males migrate at 44-62 cm; females at 74 - 142 cm	
	Duration of spawning	Short	
	Spawning style and timing	Long migration, marine	
	Spawning cues and habitat requirements	Flood, then Geomagnetic cues for orientation	
2	Spawning migration	Downstream into ocean, up to 5,000km to spawning ground	
ţ	Spawning site	Coral sea, Fiji, Tahiti, Solomon Islands	
his	Courtship display	Not known	
Life history	Number of eggs	Several million (>10,000) eggs	
	Size and type of egg	Not known	
	Egg Laying site	Not known	
	Time to hatching	Not known	
	Parental Care	Not known	
	Dispersal ability	High	
	Larvae Size	~58 mm length	
	Larvae/Juvenile functional feeding group	? Zooplankton, may absorb nutrients from water	
	Adult Functional Feeding group	Nocturnal predator of fish, crustaceans, molluscs and insects, and the occasional juvenile waterfowl	
	Adult size	Maximum length = 1650 mm, usually 1000 mm	
	Schooling behaviour	Not known (adults), Yes (leptocephali)	
ទ	Tolerance to cease-to-flow periods	High	
Tolerance	Temperature	Not known	
era	Conductivity	High	
2	Dissolved Oxygen	High	
	Turbidity	High	
a	Predators	Picivorous fish, birds	
Thre	Competitors		
	Other	Barriers to migration; overharvesting	

9, 16, 25, 28, 77,128,129, 153

Short	Short-finned eel (Anguilla australis) Family: Anguillidae		
	Abundance and distribution across MDB	Predominantly coastal streams outside Basin, rare inland: upper Murrumbidgee River & Lower Murray	
	Adult Habitat	In a variety of habitats including rivers, lakes and swamps	
	Adult micro-habitat association	Still water	
	Home Range	Occupy a well-defined home range of about 400 m	
	Longevity	>32 years	
	Reproductive age	Males at 14 years; female 18-24 years	
	Duration of spawning	Not known	
	Spawning style and timing	June - September	
	Spawning cues and habitat requirements	Flood, then Geomagnetic cues for orientation to spawning ground	
2	Spawning migration	Downstream migration ocean, then up to 5000km to Coral Sea	
Life history	Spawning site	Adults may remain in fresh waters for 20 years or more before migrating to the sea to breed and then die	
his	Courtship display	Not known	
fe		1.5-3 million eggs	
—	Size and type of egg	1.5 mm	
	Egg Laying site	Coral sea, marine	
	Time to hatching	Not known	
	Parental Care	Not known	
	Dispersal ability	High	
	Larvae Size	2.5 mm length	
	Larvae/Juvenile functional feeding group	Zooplankton, may absorb nutrients from water	
	Adult Functional Feeding group	Nocturnal predator, the Short-finned eel eats a variety of fish, crustaceans, molluscs and insects	
	Adult size	Maximum length = 1100 mm; usually < 700 mm long	
	Schooling behaviour	Not known (adults), Yes (leptocephali) and elver	
U	Tolerance to cease-to-flow periods	High	
uc uc	Temperature	High (wide-ranging)	
e a	Conductivity	Moderate (13, 400 mg L^{-1})	
Tolerance	Dissolved Oxygen	Medium-High	
	Turbidity	High	
Ņ	Predators	Picivorous fish, birds	
eat	Competitors		
Threats	Other	Barriers to migration; overharvesting	
F			

References: 9, 16, 28, 77, 128, 129, 153

Poucl	ned lamprey (<i>Geotria australis)</i> Family: Petromyzontidae	
	Abundance and distribution across MDB	Restricted to Lower Murray River; cryptic species, rarely seen
	Adult Habitat	Most of adult life spent at sea
	Adult micro-habitat association	Not known
	Home Range	Not known
	Longevity	Not known
	Reproductive age	Not known
	Duration of spawning	October - December
	Spawning style and timing	Not known
	Spawning cues and habitat requirements	Not known
_	Spawning migration	Upstream migration (adults), downstream migration (juveniles)
- So	Spawning site	Probably occurs in headwater streams and adults probably die after spawning
ist	Courtship display	Not known
Life history	Number of eggs	58,000 eggs
Lif	Size and type of egg	1.1 mm diameter
	Egg Laying site	Not known
	Time to hatching	Not known
	Parental Care	
	Dispersal ability	High
	Larvae Size	< 120 mm length
	Larvae/Juvenile functional feeding group	Algae and detritus, filter feeder
	Adult Functional Feeding group	After metamorphosis to adulthood, become parasitic on other fish, rasping a hole in the side and feeding on blood and/or muscle (hosts unknown)
	Adult size	Maximum length = 500-700 mm long
	Schooling behaviour	Not known
0	Tolerance to cease-to-flow periods	High
uč.	Temperature	Medium (upper T _{crtical} = 28.3°C)
era	Conductivity	High
Tolerance	Dissolved Oxygen	High
F	Turbidity	High
s	Predators	Birds, picivorous fish
eat	Competitors	
Threats	Other	Loss of burrowing habitats; reduced organic inputs; increased temperatures around burrowing sites; migration barriers

References: 9, 16, 25, 77, 130, 153

Short	Shortheaded lamprey (<i>Mordacia mordax</i>) Family: Petromyzontidae		
	Abundance and distribution across MDB	Generally restricted lower - mid Murray River; adult abundance declining	
	Adult Habitat	Most of the adult life is spent at sea or in estuaries	
	Adult micro-habitat association	Not known	
	Home Range	Not known	
	Longevity	Not known	
	Reproductive age	Not known	
	Duration of spawning	October - December	
	Spawning style and timing	Not known	
	Spawning cues and habitat requirements	Not known	
2	Spawning migration	Upstream migration (adults), downstream migration (juveniles)	
Life history	Spawning site	Probably occurs in headwater streams and adults probably die after spawning	
his	Courtship display	Not known	
ife	Number of eggs	3,800-13,400 eggs	
	Size and type of egg	0.3 -0.5 mm diameter	
	Egg Laying site	Deposited in a shallow nest (small depression) in the substrate	
	Time to hatching	Not known	
	Parental Care		
	Dispersal ability	High	
	Larvae Size	Ammocetes metamorphose at 100-140 mm length and migrating to the sea	
	Larvae/Juvenile functional feeding group	Ammocetes are toothless, feeding on algae, detritus and micro-organisms filtered from the water	
	Adult Functional Feeding group	Parasitic on other fish, rasping a hole in the side and feeding on blood and/or muscle	
	Adult size	500mm, commonly 300 – 400mm	
	Schooling behaviour	Not known	
a	Tolerance to cease-to-flow periods	High	
nc	Temperature	Medium (upper T _{critical} = 30°C)	
era	Conductivity	High	
Tolerance	Dissolved Oxygen	Unknown (possibly high)	
	Turbidity	Unknown (possibly high)	
ទ	Predators	Birds, picivorous fish	
eat	Competitors		
Threats	Other	Barriers to migration; reduced stock of marine hosts;	
-			

References: 4, 9, 16, 77, 153

EXOTIC: Rainbow Trout (<i>Oncorhynchus mykiss)</i> Family: Salmonidae		
	Abundance and distribution across MDB	Widely distributed in upland streams in Vic, NSW and ACT
	Adult Habitat	Streams, wetland with permanent flow, deep pools and cool, oxygenated waters
	Adult micro-habitat association	Vegetation beds, pools of rivers
	Home Range	Yes
	Longevity	5 + years
	Reproductive age	2-3 years
	Duration of spawning	July - October
	Spawning style and timing	Decreasing temperature and daylength
	Spawning cues and habitat requirements	Aerated flowing water
2	Spawning migration	Frequently upstream
history	Spawning site	Gravel riffle beds
his	Courtship display	Yes
Life	Number of eggs	500-3,000 eggs
	Size and type of egg	4-5 mm diameter; slightly adhesive, demersal
	Egg Laying site	Constructs a nest (a 'redd') in gravel
	Time to hatching	3- 12 weeks
		Yes
	Dispersal ability	High
	Larvae Size	
	Larvae/Juvenile functional feeding group	
	Adult Functional Feeding group	Insects, terrestrial insects, molluscs, crustaceans
	Adult size	850mm commonly 300 – 600mm
	Schooling behaviour	Yes
O	Tolerance to cease-to-flow periods	Low
ПС	Temperature	Low (<25°C; mortality induced at 27°C)
era	Conductivity	High (LC50 = 35, 000 mg L^{-1})
Tolerance	Dissolved Oxygen	Low (not found in hypoxic environments; but overseas adults found in selected habitats as low as 2.9 mg L 1)
	Turbidity	Low
Ŋ	Predators	Competitive displacement (i.e. native frogs & galaxiids)
eat	Competitors	Native galaxiids
Threats	Other	Often found with the parasitic copepod Lernaea sp. attached, particularly around the fins
F		

References: 131, 132, 133, 134, 153

EXOT	EXOTIC: Atlantic Salmon (<i>Salmo salar)</i> Family: Salmonidae		
	Abundance and distribution across MDB	Rare; not generally established significant populations in Australia	
	Adult Habitat	Prefers deep pools with cool, oxygenated waters	
	Adult micro-habitat association	Open water, woody debris	
	Home Range	Yes	
	Longevity	>10 years	
	Reproductive age	1-3 years	
	Duration of spawning	June - August	
	Spawning style and timing	Multiple/serial	
	Spawning cues and habitat requirements	?, gravel bed/aerated flowing water	
2	Spawning migration	Upstream movement into headwaters	
ē	Spawning site	Gravel riffles	
Life history	Courtship display	Yes	
fe	Number of eggs	10,000–20,000 eggs	
-	Size and type of egg	5 – 7 mm diameter	
	Egg Laying site	Laid in a 'redd' excavated on gravel riffled bottom	
	Time to hatching	6-20 weeks	
	Parental Care		
	Dispersal ability	High	
	Larvae Size		
	Larvae/Juvenile functional feeding group	Carnivore: insect larvae, snails and wind-blown terrestrial arthropods, aquatic crustaceans, small fish	
	Adult Functional Feeding group	Carnivore: insect larvae, snails and wind-blown terrestrial arthropods, aquatic crustaceans, small fish	
	Adult size	Commonly 1-3 kg in Australia	
	Schooling behaviour	Yes	
b	Tolerance to cease-to-flow periods	Low	
Tolerance	Temperature	Low	
era	Conductivity	High	
0	Dissolved Oxygen	Low	
	Turbidity	Low	
۲.	Predators	Very little known, but may consume small native fish and crayfish	
Threats	Competitors		
Ĕ.	Other		

References: 131, 133, 135, 153

ΕΧΟΤΙ	EXOTIC: Brown trout (<i>Salmo trutta)</i> Family: Salmonidae		
	Abundance and distribution across MDB	Widespread distribution in upland reaches in Vic, NSW and ACT, low numbers in SA streams	
	Adult Habitat	Streams, prefer permanent flow and deep pools with cool, oxygenated water	
	Adult micro-habitat association	Pools and riffles, overhanging vegetation	
	Home Range	Yes	
	Longevity	6 + years	
	Reproductive age	2-3 years	
	Duration of spawning	Short	
	Spawning style and timing	April - August	
	Spawning cues and habitat requirements	Aerated flowing water	
2	Spawning migration	Frequently upstream	
ē	Spawning site	Gravel riffles	
Life history	Courtship display	Yes	
ife	Number of eggs	500-3,000 eggs	
	Size and type of egg	4- 5 mm diameter;	
	Egg Laying site	In a gravel nest ('redd') constructed	
	Time to hatching	6 – 20 weeks (temperature dependent)	
	Parental Care	Yes	
	Dispersal ability	High	
	Larvae Size		
	Larvae/Juvenile functional feeding group	Carnivore: Insect larvae, snails and wind-blown terrestrial arthropods, aquatic crustaceans, small fish	
	Adult Functional Feeding group	Carnivore: insect larvae, snails and wind-blown terrestrial arthropods, aquatic crustaceans, small fish	
	Adult size	20kg, commonly 1-5kg	
	Schooling behaviour	Yes at spawning	
e N	Tolerance to cease-to-flow periods	Low	
anc	Temperature	Low (<25°C)	
ere	Conductivity	High (LC50 = 35, 000 mg L^{-1})	
Tolerance	Dissolved Oxygen	Low (MDB - not found in hypoxic environments)/(overseas – select habitats as low as 4.5 mg L^{1}	
	Turbidity	Low	
t;	Predators	Competitive displacement of native fauna	
ea	Competitors	Native galaxiids, trout cod, Macquarie perch, native frogs	
Threats	Other	Often found with the parasitic copepod Lernaea sp. attached, particularly around the fins	

References: 131, 132, 135, 153

ΕΧΟΤ	EXOTIC: Goldfish (<i>Carassius auratus)</i> Family: Cyprinidae		
	Abundance and distribution across MDB	Typically abundant in areas following impoundment	
	Adult Habitat	Generalist: slow flowing or stagnant habitat	
	Adult micro-habitat association	Vegetation cover: submerged and emergent vegetation	
	Home Range	No	
	Longevity	10 + years	
	Reproductive age	12 months	
	Duration of spawning	October - December	
	Spawning style and timing	Spawns at temperatures between 17-23°C	
	Spawning cues and habitat requirements	Increasing temperature, vegetation	
2	Spawning migration	No	
Life history	Spawning site	Same as adult habitat	
his	Courtship display	Yes	
ife	Number of eggs	2,000 – 10,000 eggs	
	Size and type of egg		
	Egg Laying site	Amongst freshwater plants	
	Time to hatching	>7 days	
	Parental Care		
	Dispersal ability	Medium-high	
	Larvae Size	4.0-6 mm length	
	Larvae/Juvenile functional feeding group	Algae, detritus	
	Adult Functional Feeding group	Omnivore: small crustaceans, freshwater insect larvae, plant material and detritus	
	Adult size	Maximum size 400 mm; usually less than 200 mm	
	Schooling behaviour		
e,	Tolerance to cease-to-flow periods	High	
and	Temperature	High	
era	Conductivity	Medium (LC50 = 19176 mg L^{-1})	
Tolerance	Dissolved Oxygen	High (tolerant of 1 mg L ⁻¹ (for short periods) ; instigates ASR	
	Turbidity	High	
ង	Predators	Believed to be responsible for introducing to Australia the disease 'Goldfish ulcer'	
eat	Competitors	Generally considered 'benign' introduction	
Threats	Other	Often heavily infested with the parasitic copepod Anchorworm (Lernaea sp.) and goldfish ulcer disease	
F			

References: 136, 137, 153

EXOT	IC: Common carp (<i>Cyprinus carpio</i>) Family: Cyprinidae	
	Abundance and distribution across MDB	Highly abundant and widespread in lowland rivers and creeks and upland streams as well
	Adult Habitat	Generalist: often slow flowing and stagnant habitat
	Adult micro-habitat association	Woody debris, soft substrates
	Home Range	Yes
	Longevity	10+ years
	Reproductive age	Males 1 year; females 2 years
	Duration of spawning	Medium (spring – summer)
	Spawning style and timing	Multiple/ temperature 17 - 25°C
	Spawning cues and habitat requirements	Congregate in shallow waters
2	Spawning migration	Lateral, upstream
5	Spawning site	Inundated littoral, floodplain
Life history	Courtship display	Yes
fe	Number of eggs	1, 500, 000 eggs
	Size and type of egg	0.5 mm diameter; adhesive
	Egg Laying site	Laid in clumps on freshwater vegetation, logs and submerged grass
	Time to hatching	2 – 6 days (temperature dependent)
		No
	Dispersal ability	High
	Larvae Size	3.5-4.6 mm length
	Larvae/Juvenile functional feeding group	Detritivore, algae,
	Adult Functional Feeding group	Detritus, algae, zooplankton, annelids, freshwater insect larvae, crustaceans, molluscs some plant material
	Adult size	Maximum 1200 mm and 60 kg; usually up to 4–5 kg
	Schooling behaviour	Yes
a	Tolerance to cease-to-flow periods	High
Ŭ L	Temperature	High
era	Conductivity	Medium (LC50 = 12 800 mg L ¹)
Tolerance	Dissolved Oxygen	High (tolerant below 1 mg L ⁻¹ for short periods; capable of aerobic surface respiration (ASR))
F	Turbidity	High
S	Predators	Feeding behaviour increases turbidity, alter zooplankton levels increasing risk of algal blooms
Threats	Competitors	Compete with native species for food and space
, L	Other	Carry the parasitic copepod Anchorworm (Lernaea sp.),
- F		

References: 14, 136, 137, 138, 139, 140, 141, 142, 153

ΕΧΟΤ	EXOTIC: Tench (<i>Tinca tinca</i>) Family: Cyprinidae		
	Abundance and distribution across MDB	Primarily restricted to Vic, populations declining in NSW	
	Adult Habitat	Streams, deep pools; avoids fast-flowing water	
	Adult micro-habitat association	Habitats with muddy bottom and abundant aquatic plants	
	Home Range	Not known	
	Longevity	10+ years (typically 20 – 30)	
	Reproductive age	3-4 years	
	Duration of spawning	Medium (spring – summer)	
	Spawning style and timing	Multiple	
	Spawning cues and habitat requirements	Increasing temperature and daylength	
>	Spawning migration	No	
Life history	Spawning site	Not known	
his	Courtship display	Yes	
ife	Number of eggs	300,000 to 900,000 eggs / several batches at 2 week intervals	
	Size and type of egg	0.8–1.0 mm diameter; adhesive	
	Egg Laying site	Shallow waters, on weeds	
	Time to hatching	3-6 days	
	Parental Care	No	
	Dispersal ability	High	
	Larvae Size	4 -5 mm length	
	Larvae/Juvenile functional feeding group	Larvae: plankton and small insect larvae; Juveniles: on microcrustaceans and small chironomids	
	Adult Functional Feeding group	Benthic carnivores: aquatic insects, microcrustaceans, some molluscs, worms and plant material.	
	Adult size	Maximum 700 mm; usually 100–300 mm	
	Schooling behaviour	Yes	
a)	Tolerance to cease-to-flow periods	High	
nce	Temperature	Medium	
era	Conductivity	Low (11, 600 mg L ⁻¹ for 2 hours)	
Tolerance	Dissolved Oxygen	High (5 – 13% saturation for 2 hours)	
	Turbidity	High	
	Predators	Little known, not believed to be significant	
eat	Competitors		
Threats	Other		

References: 16, 137, 153

ΕΧΟΤΙ	EXOTIC: Roach (<i>Rutilis rutilis)</i> Family: Cyprinidae		
	Abundance and distribution across MDB	Limited abundance in Vic, rarely in NSW in MDB	
	Adult Habitat	Associated with lakes, ponds & slow-flowing rivers	
	Adult micro-habitat association	Abundant vegetation	
	Home Range	Not known	
	Longevity	Up to 12 years	
	Reproductive age	Males 1-2 years; females 2-3 years	
	Duration of spawning	Short (spring – early summer)	
	Spawning style and timing	Broadcast onto vegetation, October - December	
	Spawning cues and habitat requirements	Increasing Temperature	
, ry	Spawning migration	Upstream and downstream movements recorded	
Life history	Spawning site	Shallow water amongst vegetation or stony bottom	
, pi	Courtship display	Yes	
Life	Number of eggs	5, 000 to 200, 000 eggs	
		~ 1 – 1.5 mm diameter: adhesive and transparent	
	Egg Laying site	Vegetation, broadcast over substrate	
	Time to hatching	4 -10 days (temperature dependent)	
	Parental Care		
	Dispersal ability	Medium	
	Larvae Size	5 – 6 mm length	
	Larvae/Juvenile functional feeding group	Plankton	
	Adult Functional Feeding group	Omnivores	
	Adult size	Maximum size is 450 mm; usually much smaller at 150-200 mm	
	Schooling behaviour	Yes	
e,	Tolerance to cease-to-flow periods	Unknown (possibly medium)	
and 1	Temperature	Unknown (possibly medium)	
era	Conductivity	Unknown (possibly low)	
Tolerance	Dissolved Oxygen	Unknown (possibly medium)	
	Turbidity	Unknown (possibly medium)	
ស	Predators	Very little known	
eat	Competitors		
Threats	Other	Often eaten by native cod and perch species	

References: 16, 137, 143, 153

EXOT	IC: Mosquitofish (<i>Gambusia holbrooki)</i> Family: Poeciliida	e
	Abundance and distribution across MDB	Widely distributed across Basin
	Adult Habitat	Generalist: streams and wetlands with low flow
	Adult micro-habitat association	Often close to surface or at shallow edges or amongst vegetation
	Home Range	No
	Longevity	Up to 4 years?
	Reproductive age	2-6 months old
	Duration of spawning	October - May
	Spawning style and timing	Protracted, serial or repeat (September to March)
	Spawning cues and habitat requirements	None known
2	Spawning migration	No
ē	Spawning site	Anywhere
Life history	Courtship display	Yes
fe	Number of eggs	50 – 300 live young, several times per year
	Size and type of egg	viviparous
	Egg Laying site	Not applicable
	Time to hatching	Not applicable
	Parental Care	Yes
	Dispersal ability	Medium to high
	Larvae Size	Not applicable (no larval stage)
	Larvae/Juvenile functional feeding group	Plankton, invertebrates
	Adult Functional Feeding group	Carnivores: range of small freshwater invertebrates and wind-blown terrestrial insects
	Adult size	Maximum length 60 mm
	Schooling behaviour	Yes
Ð	Tolerance to cease-to-flow periods	High
nc	Temperature	High (upper T _{critical} = 40°C)
era	Conductivity	High (59, 000 mg L^{-1} for 30 days; LC50 = 15, 000 mg L^{-1})
Tolerance	Dissolved Oxygen	High (tolerant of 1 mg L ⁻¹ ; efficient use of aerobic surface respiration)
	Turbidity	High
S	Predators	Highly aggressive species & attack other species; prey on eggs/larvae of native fish and frogs
eat	Competitors	Compete with small native fish
Threats	Other	

References: 115, 145, 146, 153

ΕΧΟΤ	IC: Oriental weatherloach (<i>Misgurnus anguillicaudatus</i>) F	Family: Cobitidae				
	Abundance and distribution across MDB	Moderate abundance, but widely distributed across basin, although absent from SA				
	Adult Habitat	Slow or still-flowing water				
	Adult micro-habitat association	Sand, mud or detritus substrates				
	Home Range	Capable of burrowing into substrate to avoid predation or to aestivate				
	Longevity	13+ years				
	Reproductive age	~100 mm total length				
	Duration of spawning	Short (summer)				
	Spawning style and timing	Multiple spawner				
	Spawning cues and habitat requirements	Not known in Australia				
2	Spawning migration	No				
ţ	Spawning site	Vegetation or substrate				
Life history	Courtship display	Yes				
ife	Number of eggs	4, 000 to 8, 000 eggs				
	N 00	1.5 mm diameter;				
		Laid on freshwater plants and/or mud				
	Time to hatching	·				
	Parental Care					
	Dispersal ability	Medium to high				
	Larvae Size					
	Larvae/Juvenile functional feeding group					
	Adult Functional Feeding group	Benthic omnivore: insect larvae, rotifers, algae, gastropods, molluscs, micro-crustaceans and detritus				
	Adult size	Maximum length 250 mm; usually < 190 mm				
	Schooling behaviour	No				
e	Tolerance to cease-to-flow periods	High				
Tolerance	Temperature	High (typically range 2 - 30°C; found up to 4s2°C)				
era	Conductivity	High				
2	Dissolved Oxygen	High (anoxia air-breathing)				
	Turbidity	High				
ដ	Predators	May increase turbidity and nitrogen levels, introduce parasites, prey on eggs of native species				
eat	Competitors	Significant diet overlap with mountain galaxias				
Threats	Other					

References: 147, 148, 153

EXOT	IC: Redfin perch (<i>Perca fluviatilis)</i> Family: Percidae	
	Abundance and distribution across MDB	Widely distributed throughout temperate regions of Basin
	Adult Habitat	Low flow generalist; lakes, billabongs and swamps
	Adult micro-habitat association	Often near structure & abundant vegetation; but also open areas
	Home Range	No
	Longevity	10+ years
	Reproductive age	1-3 years
	Duration of spawning	Short (spring)
	Spawning style and timing	Benthic gelatinous egg mass
	Spawning cues and habitat requirements	When temperatures >12°C
>	Spawning migration	No
Life history	Spawning site	Vegetation
nist	Courtship display	Yes
e.	Number of eggs	Up to 300, 000 eggs
5	Size and type of egg	2-3 mm diameter; adhesive
	Egg Laying site	Laid as gelatinous ribbons amongst freshwater plants
	Time to hatching	7 – 14 days
		No
	Dispersal ability	High
	Larvae Size	4 mm length
	Larvae/Juvenile functional feeding group	Zooplankton
	Adult Functional Feeding group	Carnivore
	Adult size	Maximum length 600 mm; commonly 400 mm
	Schooling behaviour	Juveniles swim in large schools
0	Tolerance to cease-to-flow periods	Moderate
Tolerance	Temperature	Moderate to high
gra	Conductivity	Moderate (17, 500 mg L^{-1} ; LC50 = 15, 000 mg L^{-1})
ole	Dissolved Oxygen	Moderate (<2 mg L^{-1} , ASR poor)
	Turbidity	High
s	Predators	Eat small native fish (e.g. carp gudgeon, galaxiids) and exotics (mosquitofish and trout).
eat	Competitors	Macquarie perch, Silver perch, trout and Mountain galaxias susceptible to virus
Threats	Other	Main host for Epizootic Haematopoietic Necrosis Virus (EHNV) which natives (e.g. Macquarie perch, mountain galaxias)
		and exotics (e. g. trout) susceptible to

References: 149, 150, 151, 152, 153

References for Species Information Tables.

1. Hammer M (2002a) *Recovery Outline for the Southern Pygmy Perch in the Mount Lofty Ranges, South Australia.* Department of Environmental Biology, University of Adelaide, and Native Fish Australia (SA) Inc.

2. Higham J, Ye Q and Smith B (2005) *Murray-Darling Basin Drought Monitoring: Monitoring small bodied fish in the Lower Murray During and after Drought conditions in 2003 – 2004.* SARDI Research report Series No. 73. SARDI Aquatic Sciences, Adelaide.

3. Humphries P (1995) Life-history, food and habitat of the southern pygmy perch, *Nannoperca australis,* in the Macquarie River, Tasmania. *Marine and Freshwater Research* **46**, 1156 – 1169.

4. Lloyd LN and Walker KF (1986) Distribution and conservation status of small freshwater fishes in the River Murray, South Australia. *Transactions of the Royal Society of South Australia* **110**, 40 – 57.

5. Morris SA, Pollard DA, Gehrke PC and Pogonoski, JJ (2001) *Threatened and Potentially Threatened Freshwater Fishes of Coastal New South Wales and the Murray Darling Basin.* Report to Fisheries Action Program and World Wide Fund for Nature. NSW Fisheries Final Report Series No. 33.

6. Unmack PJ (1992) Victorian Pygmy Perches. Fishes of Sahul 7, 321 – 323.

7. Woodard GMA and Malone BS (2002) Patterns of abundance and habitat use by *Nannoperca obscura* (Yarra pygmy perch) and *Nannoperca australis* (Southern pygmy perch). *Proceedings of the Royal Society of Victoria* **114**, 61 – 72.

8. Hammer M. (2002b) The South East Fish Inventory: Distribution and Conservation of Freshwater Fishes of South East South Australia. Native Fish Australia (SA) Inc., Adelaide. 53pp.

9. Wedderburn S and Hammer M (2003) *The Lower Lakes Fish Inventory: Distribution and Conservation of Freshwater Fishes of the Ramsar Convention Wetland at the terminus of the Murray Darling Basin, South Australia.* Native Fish Australia (SA) Inc., Adelaide. 38pp

10. Crowley LELM and Ivantsoff W (1990) A review of species previously known as *Craterocephalus eyresii* (Pices: Atherinidae). *Proceedings of the Linnaean Society of New South Wales* **112**, 87 – 103

11. Ivantsoff W and Crowley LELM (1996) Family Atherinidae, Silversides or Hardyheads. Pp 123 – 133 in: McDowall, R.M. (ed.) *Freshwater Fishes of South Eastern Australia. Second edition.* Reed Books, Sydney.

12. Gehrke PC and Harris J (2004) Fish in the Darling River system. Pp 260 – 276 in: T Breckwoldt, R Boden, and J Andrew (eds.) *The Darling (*Murray-Darling Basin Commission: Canberra).

13. Baumgartner LJ (2003) *Fish Passage through a Deelder Lock on the Murrumbidgee River, Australia.* NSW Fisheries Final Report Series No. 57. NSW Fisheries: Narrandera.

14. Harris J and Gehrke PC (eds.) (1997) *Fish and Rivers in Stress: The NSW Rivers Survey.* New South Wales Fisheries and the Cooperative Research Centre for Freshwater Ecology.

15. Ellis I (2005) *Ecology and Breeding Seasonality of the Murray hardyhead* Craterocephalus fluviatilis (*McCulloch*), *Family Atherinidae, in two lakes near Mildura, Victoria.* MDFRC LBL Report 5/2005. Murray Darling Freshwater Research Centre, Lower Basin Laboratory, Mildura.

16. Cadwallader P and Backhouse G (1983) *A guide to the Freshwater Fish of Victoria*. The Victorian Government Printing Office, Melbourne.

17. Backhouse G, Lyon J and Cant B (2004). Draft Recovery Plan for Murray Hardyhead *Craterocephalus fluviatilis* (McCullock, 1913) 2005 - 2009. Department of Sustainability and Environment.

18. Ebner B and Raadik T (2001) Murray Hardyhead - Craterocephalus fluviatilis. In

Threatened Fish Profile - In Newsletter 31, December 2001. Australian Society for Fish Biology.

19. Ebner, B, Raadik, T, and Ivantsoff, W (2003) Threatened fishes of the world: *Craterocephalus fluviatilis* McCulloch, 1913 (Atherindae). *Environmental Biology of Fishes.* **68**, 390.

20. Hardie SA (2000). Examination of fish and invertebrate fauna in seven lakes in the Swan Hill – Kerang region, Northern Victoria. Natural Resources and Environment.

21. Ivantsoff W, Crowley L and Allen G (1987). Description of three new species and one subspecies of freshwater Hardyhead (Pisces: Atherinidae: *Craterocephalus*) from Australia. *Records of the Western Australian Museum.* **13**, 171-188.

22. Llewellyn L (1979). Some observations on the spawning and development of the Mitchellian Freshwater Hardyhead *Craterocephalus fluviatilis* McCulloch from inland waters in New South Wales. *Australian Zoology* **20**, 269-288.

22. Sharpe C, Conallin A, Meredith S and Roennfeldt B (2003). Status of the Cardross Lakes Fish Community, April 2003. Murray-Darling Freshwater Research Centre.

23. Molsher RL, Geddes MC and Paton DC (1994) Population and reproductive ecology of the small-mouthed hardyhead *Atherinosoma mocrostoma* (Gunther) (Pices: Atherinidae) along a salinity gradient in the Coorong, South Australia. *Transactions of the Royal Society of South Australia* **118**, 207 – 216.

24. Potter IC., Ivantsoff W, Cameron R and Minnard J (1986) Life cycles and distribution of atherinids in the marine and estuarine waters of southern Australia. *Hydrobiologia* **139**, 23 – 40

25. Stuart I, Ye Q, Higham J and O'Brien T (2005) *Fish Migration at Tauwitchere Barrage: New Options for Fish Passage.* Murray-Darling Basin commission, Canberra. 33pp.

26. Puckridge JT and Walker KF (1990) Reproduction biology and larval development of a Gizzard Shad, *Nematolosa erebi* (Gunther) (Dorasomatinae: Teleosti), in the River Murray, South Australia. *Australian Journal of Marine and Freshwater Research* **41**, 695 – 712.

27. Medeiros ESF and Arthington AH (2008). Diel variation in food intake and diet composition of three native fish species in floodplain lagoons of the Macintyre River. *Australia Journal of Fish Biology*. **73**, 1024–1032.

28. Pusey BJ, Kennard MJ and Arthington AH (2004) *Freshwater Fishes of North-Eastern Australia*. (CSIRO Publishing: Collingwood, Australia).

29. Glover CJM (1982) Adaptations of fishes in arid Australia. In: Evolution of the Flora and Fauna of Arid Australia. Baker, WR and Greenslade, PJM . (Eds). pp. 241 – 246. (Peacock Publications; South Australia).

30. Lake JS (1971) *Freshwater Fishes and Rivers of Australia.* Thomas Nelson (Australia) Ltd. Melbourne.

31. Ruello NV (1976) Observations on some massive fish kills in Lake Eyre. *Australian Journal of Marine and Freshwater Research* **27**, 667 – 672.

32. Atkins B (1984) Feeding ecology of *Nematolosa erebi* in the lower River Murray. Honours Thesis, University of Adelaide, Adelaide.

33. Jackson PD, Koehn JD, Lintermans, M and Sanger, AC (1996) Family Gadopsidae: Freshwater blackfishes. pp. 186–190 in: McDowall, RM (ed) *Freshwater Fishes of South Eastern Australia.* Second Edition. (Reed Books, Sydney).

34. Koehn JD (1990) Distribution and conservation status of the two-spinned blackfish, *Gadopsis bispinosis*, in Victoria. *Proceedings of the Royal Society of Victoria* **102**, 97 – 103.

35. Lintermans M (1998) *The ecology of the two-spined blackfish* (Gadopsis bispinosis) (*Pices: Gadopsidae*). Unpublished M Sc Thesis, Division of Botany and Zoology, Australian National University, Canberra.

36. Lintermans M (2002) Fish in the Upper Murrumbidgee Catchment: A review of current

knowledge. Environment ACT, Canberra. 92 pp.

37. Sanger AC (1990) Aspects of the life history of the two spined blackfish, *Gadopsis bispinosis*, in King Parrot Creek, Victoria. *Proceedings of the Royal Society of Victoria* **102**, 89 – 96.

38. Hammer M (2004) *The Eastern Mount Lofty Ranges Fish Inventory: Distribution and Conservation of Freshwater Fishes of Tributaries to the Lower Murray River, South Australia.* Native Fish Australia (SA) Inc, Adelaide. 53 pp.

39. Jackson PD (1978a) Spawning and early development of the river blackfish, *Gadopsis marmoratus* Richardson (Gadopsiformes: Gadopsidae), in the McKenzie River, Victoria. *Australian Journal of Marine and Freshwater Research* **29**, 239 – 298.

40. Jackson PD (1978b) Benthic invertebrate fauna and feeding relationships of brown trout, *Salmo trutta* Linnaeus, and river blackfish, *Gadopsis marmoratus* Richardson, in the Aberfeldy River, Victoria. *Australian Journal of Marine and Freshwater Research* **29**, 725 – 742.

41. Kahn MT (2003) *Ecology and Habitat use of river blackfish* (Gadopsis marmoratus R) *in Victorian streams.* Unpublished PhD Thesis, University of Ballarat.

42. Kahn MT, Kahn, TA and Wilson, ME (2004) Habitat use and movement of river blackfish *Gadopsis marmoratus* Richardson) in a highly modified Victorian stream. *Ecology of Freshwater Fish* **13**, 285 – 293.

43. Berra TM and Weatherly, AH (1972) A systematic study of the Australian freshwater serranid fish genus *Maccullochella. Copeia* **1972**, 53 – 64.

44. Douglas JW, Gooley GJ and Ingram FA (1994) *Trout cod*, Maccullochella macquariensis (*Culver*) (*Pices: Percichthyidae*), *Resource handbook and Research and Recovery Plan*. Department of conservation and Natural Resources, Victoria.

45. Ebner B, Theim J, Lintermans M and Gilligan D (2006) *An Ecological Approach to Reestablishing Australian Freshwater cod populations: An Application to Trout Cod in the Murrumbidgee Catchment.* Final Report to the Fisheries Research and Development Corporation for Project 2003/034. Environment ACT, Canberra.

46. Harris JH and Rowland SJ (1996). Family Percichthyidae: Australian freshwater cods and basses. pp 150 – 163 in: McDowall, R.M (ed) *Freshwater Fishes of South Eastern Australia*. Second Edition. (Reed Books, Sydney).

47. Ingram, BA and Rimmer, MA (1992) Induced breeding and larval rearing of the endangered Australian freshwater fish trout cod, *Maccullochella macquariensis* (Cuvier) (Percichthyidae). *Aquaculture and Fisheries Management* **24**, 7 - 17.

48. Koehn JD and Harrington DJ (2006) Environmental conditions and timing of the spawning of Murray cod (*Maccullochella peelii peelii*) and the endangered trout cod (*Maccullochella macquariensis*) in south eastern Australian rivers. *River Research and Applications* **22**, 327 – 342.

49. Rowland SJ (1992) Diet and feeding of Murray cod (*Maccullochella peelii peelii*) larvae. *Proceedings of the Linnaean Society of New South Wales* **113**, 193 – 201.

50. Rowland SJ (1998a) Aspects of the reproductive biology of Murray cod, *Maccullochella peelii peelii. Proceedings of the Linnean Society of New South Wales* **120**, 147 – 162.

51. Rowland SJ (1998b) Age and growth of the Australian freshwater fish Murray cod, *Maccullochella peelii peelii. Proceedings of the Linnean Society of New South Wales* **120**, 163 – 180.

52. Koehn JD (2006) *The ecology and conservation management of Murray cod* Maccullochella peelii peelii. Unpublished PhD Thesis. University of Melbourne, Australia.

53. Lintermans M and Phillips B (eds) (2005) *Management of Murray cod in the Murray-Darling Basin: Recommendations and Supporting Papers.* Proceedings of a workshop held in Canberra, 3 – 4 June 2004. Murray-Darling Basin Commission, Canberra. 128 pp.

54. Ebner B (2006) Murray cod and apex predator in the Murray River, Australia. Ecology of

Freshwater Fish **15**, 510 – 520.

55. Koehn JD, McKenzie JA, O'Mahony DJ, Nicol SJ, O'Connor JP, O'Connor WG (2009) Movements of Murray cod (*Maccullochella peelii peelii*) in a large Australian lowland river. *Ecology of Freshwater Fish*, **18**, 594–602.

56. Koehn JD (2009). Multi-scale habitat selection by Murray cod *Maccullochella peelii peelii* in two lowland rivers. *Journal of Fish Biology*. **75**, 113–129.

57. Sharpe C, Wallace T, Rehwinkel R and Bindokas J (2010) Fish-Habitat Relationships in the lower Darling River. A technical report prepared for the Lower Murray Darling Catchment Management Authority by The Murray-Darling Freshwater Research Centre.

58. Crook DA (2004) Is the home range concept compatible with the movements of two species of lowland river fish? *Journal of Animal Ecology* **73**, 353 – 366.

59. Crook DA, Robertson AI, King AJ and Humphries P (2001) The influence of spatial scale and habitat arrangement of diel patterns of habitat use by two lowland river fishes. *Oceologia* **120**, 525 – 533.

60. Stuart I (2006) Validation of otoliths for determining age of golden perch, a long-lived freshwater fish of Australia. *North American Journal of Fisheries Management* **26**, 52–55.

61. Anderson JR, Morison AK and Ray DJ (1992) Validation of the use of thin-sectioned otoliths for determining the age and growth of golden perch, *Macquaria ambigua* (Perciformes: Percichthyidae), in the lower Murray Darling basin, Australia. *Australian Journal of Marine and Freshwater Research.* **43**, 1103–1128.

62. Lake, JS (1967) Rearing experiments with five species of Australian freshwater fishes, I. Inducement to spawning. *Australian Journal of Marine and Freshwater Research* **18**, 155–173.

63. Mallen-Cooper M, and Stuart IG (2003) Age, growth, and nonflood recruitment of two potamodromous fishes in a large semiarid/temperate river system. *River Research and Applications* **19**, 697–719.

64. Battaglene SC (1991) *The golden perch,* Macquaria ambigua (*Pisces: Percichthyidae*) of *Lake Keepit,* NSW. MSc Thesis, University of NSW, Sydney.

65. Gehrke PC (1990) Spatial and temporal dispersion patterns of golden perch *Macquaria ambigua* larvae in an artificial floodplain environment. *Journal of Fish Biology* **37**: 225–236.

66. Humphries P and Lake PS (2000) Fish larvae and the management of regulated rivers. *Regulated Rivers: Research and Management* **16**, 421–432.

67. Arumugam RT and Geddes MC (1987) Feeding and Growth of Golden perch larvae and fry (*Macquaria ambigua* Richardson). *Transactions of the Royal Society of South Australia* **111**, 59 – 65.

68. Reynolds LF (1983) Migration patterns of five fish species in the Murray-Darling River system. *Australian Journal of Marine and Freshwater Research* **34**, 857–871.

69. Pritchard JC (2004) Linking fish growth and climate across modern space and through evolutionary time: otolith chronologies of the Australian freshwater fish, golden perch (Macquaria, ambigua, *Percichthyidae*). Unpublished PhD Thesis, Australian National University, Canberra.

70. Baumgartner MF and Reynoldson N (2007) Fish communities of the Nepean River in the vicinity of Pheasants Nest Weir. *NSW Department of Primary Industries Fisheries Research Report Series 15.*

71. Appleford P, Anderson TA and Gooley GF (1998). Reproductive cycle and gonadal development of Macquarie Perch, Cuvier (Percichthyidae), in L. Dartmouth and tributaries of the Murray-Darling Basin, Victoria, Australia. *Marine and Freshwater Research*. **49**, 163-169.

72. Cadwallader PL (1981) Past and present distributions and translocations of Macquarie Perch *Macquaria australasica* (Pisces: Percichthyidae), with particular reference to Victoria. *Proceedings of the Royal Society of Victoria.* **93**, 23-30.

73. Cadwallader PL and Eden AK (1979) Observations of the food of the Macquarie Perch *Macquaria australasica* (Pisces: Percichthyidae), in Victoria. *Australian Journal of Marine and Freshwater Research*. **30**, 401-409.

74. Cadwallader PL and Rogan PL (1977) The Macquarie Perch, *Macquaria australasica* (Pisces: Percichthyidae) of Lake Eildon, Victoria. *Australian Journal of Ecology*. **2**, 409-418.

75. Trueman WT (2007) Some Recollections of Native Fish in the Murray-Darling system with special reference to the Trout Cod *Maccullochella macquariensis*. Prepared as an interim report for Native Fish Australia (Victoria) Incorporated.

76. Howell T, Laurenson LJ, Myers JH and Jones P (2004) Spatial, temporal and size class variation in the diet of estuary perch (*Macquaria colonorum*) in the Hopkins River, Victoria, Australia. *Hydrobiologia* **515**, 29-37.

77. Kohen JD and O'Connor WG (1990) *Biological Information for the Management of Native Freshwater Fish in Victoria.* Department of Conservation and Environment, Victoria.

78. Merrick JR (1996) Family Terapontidae: Freshwater grunters or perches. Pp 164-167 in: McDowall, R.M (ed) *Freshwater Fishes of South Eastern Australia.* Second Edition. (Reed Books, Sydney).

79. Mallen-Cooper M, Stuart IG, Hides-Pearson F and Harris JH (1995) *Fish Migration in the Murray River and Assessment of the Torrumbarry Fishway.* Final Report to the Murray-Darling Basin Commission, Natural Resource Management Strategy project N002, NSW Fisheries.

80. King AJ, Ward KA, O'Connor PO, Green D, Tonkin Z, and Mahoney J (2009) Adaptive management of an environmental watering event to enhance native fish spawning and recruitment. *Freshwater Biology* **55**, 17-31.

81. King AJ, Tonkin Z & Mahoney J (2009) Environmental flows enhance native fish spawning and recruitment in the Murray River, Australia. *River Research and Applications*, **25**, 1205-1218.

82. Beumer JP (1979a) Temperature and salinity tolerance of the spangled perch *Therapon unicolor* Günther, 1859 and the east Queensland rainbowfish *Nemacocentris splendida* Peters, 1866. *Proceedings of the Royal Society of Queensland* **90**, 85–91.

83. Beumer JP (1979b) Reproductive cycles of two Australian freshwater fishes: the spangled perch *Therapon unicolor* Günther, 1859 and the east Queensland rainbowfish *Nemacocentris splendida* Peters, 1866. *Journal of Fish Biology* **15**, 111–134.

84. Milton DA and Arthington AH (1985) Reproductive strategy and growth of the Australian smelt, *Retropinna semoni* (Weber) (Pisces: Retropinnidae), and the olive perchlet, *Ambassis nigripinnis* (De Vis) (Pisces: Ambassidae), in Brisbane, south-eastern Queensland. *Australian Journal of Marine and Freshwater Research* **36**, 329–341.

85. Andrews P (1996) Family Bovichtidae, Congolli. Pp. 198–199 in: McDowall, R.M. (ed.) *Freshwater Fishes of South-eastern Australia*. Second edition. (Reed Books, Sydney).

86. Hortle ME and White RWG (1980) Diet of *Pseudaphritis urvillii* (Cuvier & Valenciennes) (Pisces: Bovichthyidae) from south-east Tasmania. *Australian Journal of Marine and Freshwater Research* **31**, 533–539.

87. Brown P (1992) Occurrence of a neosilurid catfish (*Neosilurus* sp.) in the Paroo River, Murray-Darling Basin. *Proceedings of the Linnean Society of New South Wales* **113**, 341–343.

88. Gehrke PC, Schiller CB and Brown PB (1999) Native fish and river flows: the Paroo perspective. Pp. 201–222 in: Kingsford, R.T. (ed.) *A Free-flowing River: The Ecology of the Paroo River*. National Parks and Wildlife Service, Sydney.

89. Pollard DA, Davis TLO and Llewellyn LC (1996) Family Plotosidae: Eel-tailed catfishes. Pp. 109–113 in: McDowall, R.M. (ed.) *Freshwater Fishes of South-eastern Australia. Second edition.* (Reed Books, Sydney).

90. Clunie P and Koehn J (2001a). Freshwater Catfish: A Recovery Plan. Final report to the

Murray-Darling Basin Commission, Canberra.

91. Clunie P and Koehn J (2001b). *Freshwater Catfish: A Resource Document*. Final report to the Murray-Darling Basin Commission, Canberra.

92. Rehwinkel R and Sharpe C (2010) *Status of freshwater catfish populations in Gunbower Creek, 2009.* A Report prepared for the North Central Catchment Management Authority by the Murray Darling Freshwater Research Centre, 36pp.

93. Larson HK and Hoese DF (1996a) Family Gobiidae, subfamilies Gobiinae and Gobiinellinae: Gobies. Pp. 220–228 in: McDowall, R.M. (ed.) *Freshwater Fishes of Southeastern Australia. Second edition*. (Reed Books, Sydney).

94. Humphries P and Potter IC (1993) Relationship between the habitat and diet of three species of atherinids and three species of gobies in a temperate Australian estuary. *Marine Biology* **116**, 193–204.

95. McDowall RM and Fulton W (1996a) Family Galaxiidae. pp. 52–77 in: McDowall, R.M. (ed.) *Freshwater Fishes of South-eastern Australia*. Second edition. (Reed Books, Sydney).

96. Morison AK and Anderson JR (1991) *Galaxias brevipinnis* Gunther (Pisces: Galaxiidae) in north-eastern Victoria: first records for the Murray-Darling drainage basin. *Proceedings of the Royal Society of Victoria* **103**, 17–28.

97. Waters JM, Shirley M and Closs GP (2002) Hydroelectric development and translocation of *Galaxias brevipinnis*: a cloud at the end of the tunnel? *Canadian Journal of Fisheries and Aquatic Sciences* **59**, 49–56.

98. Raadik TA (2000) *Barred Galaxias Recovery Project – Final Report.* Endangered Species Program Project Number 6092. Report to Environment Australia, Canberra. Freshwater Ecology, Arthur Rylah Institute, Victoria. 34 pp.

99. Raadik TA (1995). A research recovery plan for the barred galaxias in south-eastern Australia. Flora and Fauna Technical Report No. 141. Department of Conservation and Natural Resources, Victoria.

100. Raadik TA, Saddlier SR and Koehn JD (1996) Threatened fishes of the world: *Galaxias fuscus* Mack, 1936 (Galaxiidae). *Environmental Biology of Fishes* **47**, 108.

101. Shirley MJ and Raadik TA (1997) Aspects of the ecology and breeding biology of *Galaxias fuscus* Mack, in the Goulburn River system, Victoria. *Proceedings of the Royal Society of Victoria* **109**, 157–166.

102. Becker A, Laurenson LHB, Jones PL and Newman DM (2005) Competitive interactions between the Australian native fish *Galaxias maculatus* and the exotic mosquitofish *Gambusia holbrooki*, in a series of laboratory experiments. *Hydrobiologia* **549**, 187–196.

103. Pollard DA (1971) The biology of a landlocked form of the normally catadromous salmoniform fish Galaxias maculatus (Jenyns). I. Life cycle and origin. Australian Journal of Marine and Freshwater Research **22**, 91–123.

104. Pollard DA (1972) The biology of a landlocked form of the normally catadromous salmoniform fish *Galaxias maculatus* (Jenyns). II. Structure of the gonads. *Australian Journal of Marine and Freshwater Research* **23**, 17–38.

105. Pollard DA (1973) The biology of a landlocked form of the normally catadromous salmoniform fish Galaxias maculatus (Jenyns).V. Composition of the diet. Australian Journal of Marine and Freshwater Research **24**, 281–295.

106. Bond NR (2004) Observations on the effects of the introduced parasite *Lernaea cyprinacea* on a lowland population of a small native Australian fish, Mountain Galaxias Galaxias olidus. Victorian Naturalist **121**, 194-198.

107. Lintermans M (2002) Fish in the Upper Murrumbidgee Catchment: A Review of Current Knowledge. Environment ACT, Canberra. 92 pp.

108. Lintermans M (2000) Recolonisation by the mountain galaxias *Galaxias olidus* of a montane stream after the eradication of rainbow trout Oncorhynchus mykiss. *Marine and Freshwater Research* **51**, 799–804.

109. Llewellyn LC (2005) Breeding biology, and egg and larval development of *Galaxias rostratus* Klunzinger, the Murray jollytail from inland New South Wales. *Australian Zoologist* **33**, 141–165.

110. Humphries P (1989) Variation in the life history of diadromous and landlocked populations of the spotted galaxias, *Galaxias truttaceus* Valenciennes, in Tasmania. *Australian Journal of Marine and Freshwater Research* **40**, 501–518.

111. Humphries P (1990) Morphological variation in diadromous and landlocked populations of the spotted galaxias, *Galaxias truttaceus*, in Tasmania, south-eastern Australia. *Environmental Biology of Fishes* **27**, 97–105.

112. Morgan DL (2003) Distribution and biology of *Galaxias truttaceus* (Galaxiidae) in southwestern Australia, including first evidence of parasitism of fishes in Western Australia by *Ligula intestinalis* (Cestoda). *Environmental Biology of Fishes* **66**, 155–167.

113. Balcombe SR and Closs GP (2000) Variation in carp gudgeon (*Hypseleotris* spp.) catch rate in dense macrophytes. *Journal of Freshwater Ecology* **15**, 389–395.

114. Balcombe SR and Closs GP (2004) Spatial relationships and temporal variability in a littoral macrophyte fish assemblage. *Marine and Freshwater Research* **55**, 609–617.

115. Stoffels RJ and Humphries P (2003) Ontogenetic variation in the diurnal food and habitat associations of an endemic and an exotic fish in floodplain ponds: consequences for niche partitioning. *Environmental Biology of Fishes* **66**, 293–305.

116. Thacker C and Unmack PJ (2005) Phylogeny and biogeography of the Eleotrid genus *Hypseleotris* (Teleostei: Gobioidei: Eleotridae), with redescription of *H. cyprinoides*. Records of the Australian Museum **57**, 1–13.

117. Larson HK and Hoese DF (1996b) Family Gobiidae, subfamilies Electridinae and Butinae: Gudgeons. Pp. 200–219 in: McDowall, R.M. (ed.) *Freshwater Fishes of Southeastern Australia. Second edition.* (Reed Books, Sydney).

118. Bertozzi T, Adams M and Walker KF (2000) Species boundaries in carp gudgeons (Eleotridae: *Hypseleotris*) from the River Murray, South Australia: evidence for multiple species and extensive hybridization. *Marine and Freshwater Research* **51**, 805–815.

119. Sharpe CP (2002) The effect of habitat on the growth rate of gudgeons (*Hypseleotris* spp.) in the Lindsay River. Unpublished Honours Thesis. LaTrobe University, Melbourne.

120. Raadik TA and Harrington DJ (1996) An Assessment of the Significance of the Fish and Decapod Crustacea of Cardross Lakes (Main Lakes), Mildura, with Special Reference to the Southern Purple-spotted Gudgeon. Consultancy report to the Freshwater Ecology Section and North-west Area, Department of Conservation and Natural Resources, Victoria. Arthur Rylah Institute, Victoria. 22 pp.

121. Boxall GD, Sandberg JJ and Kroon FJ (2002) Population structure, movement and habitat preferences of the purple-spotted gudgeon, *Mogurnda adspersa*. *Marine and Freshwater Research* **53**, 909–917.

122. Humphries P, Serafini LF and King AJ (2002) River regulation and fish larvae: variation through space and time. *Freshwater Biology* **47**, 1307–1331.

123. Humphries P and Lake PS (2000) Fish larvae and the management of regulated rivers. *Regulated Rivers: Research and Management* **16**, 421–432.

124. Leigh SJ (2002) Aspects of the Life-History and Population Biology of the Australian Smelt, *Retropinna semoni* (Weber 1895) (Salmoniformes: Retropinnidae) for a Lower Murray River Population. Unpublished Honours Thesis, University of Adelaide.

125. McDowall RM (1996a) Family Retropinnidae: Southern Smelts. Pp. 92–95 in: McDowall, R.M. (ed.) *Freshwater Fishes of South-eastern Australia*. Second edition. (Reed Books, Sydney).

126. Milton DA and Arthington AH (1984) Reproductive strategy and growth of the crimsonspotted rainbowfish, *Melanotaenia splendida fluviatilis* (Castelnau) (Pisces: Melanotaeniidae) in south-eastern Queensland. *Australian Journal of Marine and Freshwater Research* **35**, 75– 83.

127. McGuigan K, Zhu D, Allen GR and Moritz C (2000) Phylogenetic relationships and historical biogeography of melanotaeniid fishes in Australia and New Guinea. *Marine and Freshwater Research* **51**, 713–723.

128. Sloane RD (1984a) Invasion and upstream migration by glass-eels of *Anguilla australis* Richardson and *A. reinhardtii* Steindachner in Tasmanian streams. *Australian Journal of Marine and Freshwater Research* **35**, 47–59.

129. Sloane RD (1984b). Distribution, abundance, growth and food of freshwater eels (*Anguilla* spp.) in the Douglas River, Tasmania. *Australian Journal of Marine and Freshwater Research* **35**, 325–329.

130. Hardisty MW, Potter IC and Hilliard RW (1986) Gonadogenesis and sex differentiation in the Southern Hemisphere lamprey, *Geotria australis* (Gray). *Journal of Zoology* (London) **209**, 477–499.

131. Jackson JE, Raadik TA, Lintermans M and Hammer M (2004) Alien salmonids in Australia: Impediments to effective impact management, and future directions. *New Zealand Journal of Marine and Freshwater Research* **38**, 447–455.

132. Lintermans M (2000) Recolonisation by the mountain galaxias *Galaxias olidus* of a montane stream after the eradication of rainbow trout *Oncorhynchus mykiss*. *Marine and Freshwater Research* **51**, 799–804.

133. Davies PE and McDowall RM (1996) Family Salmonidae: salmons, trouts and chars. Pp. 81–91 in: McDowall, R.M. (ed.) Freshwater Fishes of South-eastern Australia. Second edition. (Reed Books, Sydney).

134. Behnke RJ (1992) *Native trout of western North America*. American Fisheries Society, Seattle.

135. Klemetsen A, Amundsen PA, DempsonJB, Jonsson B, Jonsson N, O'Connell MF and Mortensen E (2003) Atlantic salmon *Salmo salar* L., brown trout *Salmo trutta* L. and Arctic charr *Salvelinus alpinus* (L.): a review of aspects of their life histories. *Ecology of Freshwater Fish* **12**, 1-59.

136. Balon EK (2004) About the oldest domesticates among fishes. *Journal of Fish Biology*, **65 (Supplement A)**, 1-27.

137. Brumley AR (1996) Family Cyprinidae: carps, minnows, etc. pp. 99–106 in: McDowall, R.M. (ed.) *Freshwater Fishes of South-eastern Australia*. Second edition. (Reed Books. Sydney).

138. Brown P, Sivakumaran KP, Stoessel D and Giles A (2005) Population biology of carp (*Cyprinus carpio* L.) in the mid-Murray River and Barmah Forest Wetland, Australia. *Marine and Freshwater Research* **56**, 1151–1164.

139. Driver PD, Harris JH, Closs GP and Kohen JD (2005) Effects of flow regulation on carp (*Cyprinus carpio* L.) recruitment in the Murray-Darling Basin, Australia. *River Research and Applications* **21**, 327–335.

140. Stuart I and Jones M. (2002) Ecology and Management of Common Carp in the Barmah-Millewa Forest. Final report to Agriculture, Fisheries and Forestry Australia. Arthur Rylah Institute for Environmental Research, Victoria.

141. Stuart IG and Jones M. (2006) Large, regulated forest floodplain is an ideal recruitment zone for non-native common carp (*Cyprinus carpio* L.). *Marine and Freshwater Research* **57**, 333–347.

142. Koehn JD (2004) Carp (*Cyprinus carpio*) as a powerful invader in Australian waterways. *Freshwater Biology* **49**, 882–894.

143. Moyle PB and Light T (1996) Fish invasions in California: Do abiotic factors determine success? *Ecology*, **77**, 1666-1670.

144. Arthington AH and Marshall CJ (1999) Diet of the exotic mosquitofish, *Gambusia holbrooki*, in an Australian lake and potential for competition with indigenous fish species.

Asian Fisheries Science 12, 1–16.

145. Milton DA and Arthington AH (2006) Reproductive biology of *Gambusia affinis holbrooki* Baird and Girard, *Xiphophorus helleri* (Gunther) and *X. maculatus* (Heckel) (Pisces; Poeciliidae) in Queensland, Australia. *Journal of Fish Biology* **23**, 23 – 41.

146. McDowall RM (1996b) Family Poecilidae: Livebearers. Pp. 116–122 in: McDowall, R.M. (ed.) *Freshwater Fishes of South-eastern Australia*. Second edition. (Reed Books, Sydney).

147. Koster WM, Raadik TA and Clunie P (2002) *Scoping Study of the Potential Spread and Impact of the Exotic Fish Oriental Weatherloach in the Murray-Darling Basin, Australia: A Resource Document.* Report to Agriculture, Fisheries, Forestry, Australia under Murray-Darling 2001 FishRehab Program. Victoria, Freshwater Ecology, Arthur Rylah Institute for Environmental Research.

148. Lintermans M and Burchmore J (1996) Family Cobitidae: Loaches. Pp. 114–115 in: McDowall, R.M. (ed.) *Freshwater Fishes of South-eastern Australia*. Second edition. (Reed Books. Sydney).

149. Langdon JS and Humphrey JD (2006) Epizootic haematopoietic necrosis, a new viral disease in redfin perch, *Perca fluviatilis* L., in Australia. *Journal of Fish Diseases*. **10**, 289 – 297.

150. Morgan DL, Hambleton SJ, Gill HS and Beatty SJ (2002) Distribution, biology and likely impacts of the introduced redfin perch (*Perca fluviatilis*) (Percidae) in Western Australia. *Marine and Freshwater Research* **53**, 1211–1221.

151. Thorpe JE (1977) Morphology, physiology, behaviour, and ecology of *Perca fluviatilis* L. and *Perca flavescens* Mitchill. *Journal of Fisheries Research Board of Canada*. **34**, 1504 - 514.

152. McDowall RM (1996c) Family Percidae: Freshwater perches. Pp. 183–185 in: McDowall, R.M. (ed.) Freshwater Fishes of South-eastern Australia. Second edition. (Reed Books, Sydney).

153. Lintermans M (2007). *Fishes of the Murray-Darling Basin: An Introductory Guide* (Murray-Darling Basin Commission: Canberra).

10.0 Appendices

Appendix 1. Regression analysis outputs – Total Resistance and Resilience scores

Regressi	on Statist	tics			
Multiple R		0.740619			
R Square Adjusted R Square		0.548517 0.532392			
Standard Error		6.755239			
Observations		30			
ANOVA					
	df	SS	MS	F	Significance F
Regression	1	1552.344	1552.344	34.01782	0.000
Residual	28	1277.731	45.63325		
Total	29	2830.075			

Appendix 2. PERMANOVA analysis outputs

PERMANOVA						
Source	df	SS	MS	Pseudo-F	P (perm)	Unique perms.
CI	2	196.96	98.478	11.17	0.001	998
Res	27	238.04	8.8164			
Total	29	435				

Appendix 3. Principal Components analysis outputs

Eigenvalu	es	% Variation	Cum. %Variation
PCA 1	6.27	41.8	41.8
PCA 2	3.46	23.1	64.9

Eigenvectors	PCA 1	PCA 2
Abundance	-0.234	-0.021
Distribution	-0.321	0.167
Patchiness	-0.335	0.182
Low Flow Tolerance	-0.302	-0.064
Temperature Tolerance	-0.339	0.001
DO Tolerance	-0.312	-0.111
Salinity tolerance	-0.294	-0.149
Predator Susceptibility	0.014	0.362
Feeding specificity	-0.115	0.357
Longevity	0.013	0.484
Age to maturity	0.138	0.358
No flow spawning	-0.236	-0.308
Dispersal Ability	-0.302	0.16
Fecundity	-0.22	0.369
Spawning constraints	-0.335	-0.146

Appendix 4. SIMPER analysis outputs

Average squared distance = 102.06	Group 1	Group 2				
Variable	Av.Value	Av.Value	Av.Sq.Dist	Sq.Dist/SD	Contrib%	Cum.%
Patchiness	1.32	5	15.1	1.68	14.8	14.8
Distribution	1.71	4.6	11.2	1.17	10.95	25.75
Dispersal Ability	1.76	4.5	10.3	1.28	10.07	35.82
Predator Susceptibility	2.56	4.2	9.39	1.02	9.2	45.02
Age to maturity	2.03	3.5	7.95	0.94	7.79	52.81
Fecundity	2.24	4.8	7.82	1.3	7.66	60.47
Longevity	2.65	5	7.65	1.07	7.5	67.97
No flow spawning	3	1.6	6.48	0.75	6.35	74.32
Temperature Tolerance	3.18	5.2	6.28	0.87	6.16	80.48
Low Flow Tolerance	3.56	4.9	4.93	0.74	4.83	85.31
Abundance	3.29	4	3.99	0.77	3.91	89.22
Feeding specificity	4.29	5.8	3.93	0.67	3.85	93.07

Average squared distance = 130.07	Group 1	Group 3				
Variable	Av.Value	Av.Value	Av.Sq.Dist	Sq.Dist/SD	Contrib%	Cum.%
Patchiness	1.32	5.63	19.8	2.25	15.21	15.21
Distribution	1.71	5.5	16.3	1.75	12.49	27.7
Dispersal Ability	1.76	5.19	14.3	1.43	10.96	38.66
Spawning constraints	2.06	5.38	11.9	1.85	9.13	47.79
No flow spawning	3	5.56	10.8	1.2	8.29	56.09
Low Flow Tolerance	3.56	5.69	7.76	0.86	5.96	62.05
DO Tolerance	3.18	5.19	7.53	0.97	5.79	67.84
Temperature Tolerance	3.18	5.38	7.35	0.9	5.65	73.49
Abundance	3.29	5.38	7.11	0.97	5.47	78.95
Salinity tolerance	3.41	5.56	6.97	1.15	5.36	84.31
Predator Susceptibility	2.56	2.81	5.87	0.85	4.52	88.83
Fecundity	2.24	3.69	4.85	1.06	3.73	92.55

Average squared distance = 85.14	Group 2	Group 3				
Variable	Av.Value	Av.Value	Av.Sq.Dist	Sq.Dist/SD	Contrib%	Cum.%
No flow spawning	1.6	5.56	16.7	2.24	19.59	19.59
Spawning constraints	2	5.38	12	2.16	14.12	33.72
Age to maturity	3.5	1.13	9.74	1	11.44	45.15
Predator Susceptibility	4.2	2.81	8.56	0.95	10.05	55.2
Longevity	5	2.63	7.49	1.25	8.79	64
Salinity tolerance	3.4	5.56	5.66	1.59	6.64	70.64
DO Tolerance	3.9	5.19	4.77	0.94	5.6	76.24
Dispersal Ability	4.5	5.19	4.22	0.73	4.96	81.2
Fecundity	4.8	3.69	3.86	0.67	4.53	85.73
Abundance	4	5.38	3.58	1.13	4.2	89.93
Distribution	4.6	5.5	2.75	0.94	3.23	93.16

11.0 References

Achtnich C, Schuhmann A, Wind T, Conrad R (1995) Role of interspecies H_2 transfer to sulfate and ferric iron-reducing bacteria in acetate consumption in anoxic paddy soil. *FEMS Microbiology Ecology* **16**, 61-70.

Anjos MB, de Oliveira RR, Zuanon J (2008) Hypoxic environments as refuge against predatory fish in the Amazonian floodplains. *Brazilian Journal of Biology* **68**, 45-50.

Arthington AH, Rall JL, Kennard MJ and Pusey BJ (2003) Environmental flow requirements of fish in Lesotho rivers using the DRIFT methodology. *River Research and Applications* **19**, 1 - 19.

Arthington AH, Balcombe SR, Wilson GA, Thoms MC, Marshall J (2005) Spatial and temporal variation in fish-assemblage structure in isolated waterholes during the 2001 dry season of an arid-zone floodplain river, Cooper Creek, Australia. *Marine and Freshwater Research* **56**, 25-35.

Bacher GJ, Garnham JS (1992) 'The effect of salinity on several freshwater aquatic species of southern Victoria.' Freshwater Ecology Station, Flora and Fauna Division, Department of Conservation and Environment, EPA Report: SRS 92/003.

Bailey SA, Duggan IC, Van Overdijk CDA, Johengen TH, Reid DF, Macisaac HJ (2004) Salinity tolerance of diapausing eggs of freshwater zooplankton. *Freshwater Biology* **49**, 286-295.

Baker KD, Devine JA, Haedrich RL (2009) Deep-sea fishes in Canada's Atlantic: population declines and predicted recovery times. *Environmental Biology of Fish* **85**, 79-88.

Balcombe SR and Arthington AH (2009) Temporal changes in fish abundance in response to hydrological variability in a dryland floodplain river. *Marine and Freshwater Research*. 60, 146-159.

Balcombe SR, Bunn SE, Arthington AH, Fawcett JH, McKenzie-Smith FJ and Wright A (2007) Fish larvae, growth and biomass relationships in an Australian arid zone river: links between floodplains and waterholes. *Freshwater Biology* 52, 2385-2398.

Balcombe ER, Arthington AH, Foster ND, Thoms MC, Wilson GG, Bunn SE (2006) Fish assemblages of an Australian dryland river: abundance, assemblage structure and recruitment patterns in the Warrego River, Murray–Darling Basin. *Marine and Freshwater Research* **57**, 619 - 633.

Balcombe SR and Closs GP (2004) Spatial relationships and temporal variability in a littoral macrophyte fish assemblage. *Marine and freshwater research* **55**, 609-617.

Barlocher F and Graca MSA (2002) Exotic riparian vegetation lowers fungal diversity but not leaf decomposition in Portuguese streams. *Freshwater Biology* **47**, 1123-1135.

Barrett J (2008) The Sea to Hume Dam: Restoring Fish Passage in the Murray River. Murray-Darling Basin Commission. MDBC Publication no. 32/08.

Beamish FWH and Mookherjii PS (1964) Respiration of fishes with special emphasis on standard oxygen consumption. 1. Influence of Weight and Temperature on Respiration of Goldfish, (*Carassius auratus* L). *Canadian Journal of Zoology* **42**, 161-175.

Beietinger TL, Bennett WA and McCauley RW (2000) Temperature tolerances of North American freshwater fishes exposed to dynamic changes in temperature. *Environmental Biology of Fishes.* **58**, 237-275.

Berra TM and Allen GR (1989) Burrowing, Emergence, Behavior, and Functional Morphology of the Australian Salamanderfish, *Lepidogalaxias salamandroides*. *Fisheries* **14**, 2-10.

Bice, CM, Wilson, P, Ye, Q (2008) Threatened fish populations in the Lower Lakes of the River Murray in spring 2007 and summer 2008. Report to the South Australian Murray-Darling Basin Natural Resources Management Board. SARDI Aquatic Sciences Publication No F2008/000801-1. SARDI Research Report Series No 301. September 2008.

Bice C, Hammer M, Leigh S and Zampatti B (2010). Fish monitoring for the 'Drought Action Plan for South Australian Murray-Darling Basin threatened freshwater fish populations': Summary for 2009/10. South Australian Research and Development Institute (Aquatic Sciences), Adelaide. SARDI Publication No. F2010/000647-1. SARDI Research Report Series No. 484. 156 pp

Bice CM and Ye Q (2009) 'Risk assessment of proposed management scenarios for Lake Alexandrina on the resident fish community. Draft report to the SA Department of Environment and Heritage.' SARDI (Aquatic Sciences) Report Series, Adelaide

Bice CM (2008) 'Literature review of the ecology of fishes of the Lower lakes and Coorong and development of conceptual models for the risk assessment of proposed management options for the Lower lakes. In: Bice C.M. and Ye, Q. (2009). Risk assessment for proposed management scenarios for Lake Alexandrina on the resident fish community. Draft report to the SA Department of Environment and Heritage, Adelaide.

Bishop KA, Pidgeon RWJ and Walden DJ (1995) Studies on fish movement dynamics in a tropical floodplain river - prerequisites for a procedure to monitor the impacts of mining. *Australian Journal of Ecology* **20**, 81-107.

Blazka P (1958) The anaerobic metabolism of fish. *Physiological Zoology* **31**, 117-128.

Bond NR, Lake PS, Arthington AH (2008) The impacts of drought on freshwater ecosystems: an Australian perspective. *Hydrobiologia* **600**, 3-16.

Bond NR (2007) 'Identifying, mapping and managing drought refuges: a brief summary of issues and approaches.' eWater Cooperative Research Centre, Canberra.

Bond NR, Lake PS (2005) Ecological Restoration and Large-Scale Ecological Disturbance: The Effects of Drought on the Response by Fish to a Habitat Restoration Experiment. *Restoration Ecology* **13**, 39 - 48.

Bormans M, Maier HR, Burch MD, Baker PD (1997) Temperature stratification in the lower River Murray, Australia: implication for cyanobacterial bloom development. *Marine and Freshwater Research* **48**, 647-654.

Bormans M, Webster IT (1997) A mixing criterion for turbid rivers *Environmental Modelling and Software* **12**, 329-333.

Botsford LW, White JW, Coffroth MA, Paris CB, Planes S, Shearer TL, Thorrold SR, Jones GP (2009) Connectivity and resilience of coral reef metapopulations in marine protected areas: matching empirical efforts to predictive needs. *Coral Reefs* **28**, 327-337.

Boulton AJ (2003) Parallels and contrasts in the effects of drought on stream macroinvertebrate assemblages. *Freshwater Biology* **48**, 1173–1185.

Boulton AJ, Lake PS (1992) Benthic organic matter and detritivorous macroinvertebrates in two intermittent streams in south-eastern Australia.

Hydrobiologia **241**, 107-118.

Boulton AJ (1991) Eucalypt leaf decomposition in an intermittent stream in southeastern Australia. *Hyrdobiologia* **211**, 123-136.

Boxall GD, Sandberg JJ, Kroon FJ (2002) Population structure, movement and habitat preferences of the purple-spotted gudgeon *Mogurnda adspersa*. *Marine and Freshwater Research* **53**, 909-917.

Bradstock R, Kenny BJ (2003) An application of plant functional types to fire management in a conservation reserve in southeastern Australia. *Journal of Vegetation Science* **14**, 345-354.

Brainwood M, Burgin S, Bryne M (2006) Is the decline of freshwater mussel populations in a regulated coastal river in south-eastern Australia linked with human modification of habitat? *Aquatic Conservation: Marine and Freshwater Ecosystems* **16**, 501-516.

Brazner JC, Tanner DK, Detenbeck NE, Batterman SL, Stark SL, Jagger LA, Snarski VM (2005) Regional, watershed, and site-specific environmental influences on fish assemblage structure and function in western Lake Superior tributaries. *Canadian Journal of Fish Aquatic Sciences* **62**, 1254-1270.

Brock MA, Nielsen DL, Shiel RJ, Green JD, Langley JD (2003) Drought and aquatic community resilience: the role of eggs and seeds in sediments of temporary wetlands. *Freshwater Biology* **48**, 1207-1218.

Bunn, SE, Thoms, MC, Hamilton, SK, Capon, SJ (2006) Flow variability in dryland rivers: boom, bust and thebits in between. . *River Research and Applications* **22**, 179-186.

Bureau of Meteorology. (http://www.bom.gov.au/watl/about-weather-andclimate/risk/risk-enso.shtml) (2010) 'Risk Management and El Niño and La Niña.' [Accessed 15th October 2010].

Burchmore JJ (1990) Implications of the greenhouse effect for native freshwater fishes in New South Wales. *Wetlands (Australia) 10*, pp30-34.

Burggen WW, Johansen K (1986) Circulation and respiration in lungfishes (Dipnoi). *Journal of Morphology* **Supplement 1**, 217-236.

Burks RL, Lodge DM (2002) Cued in: advances and opportunities in freshwater chemical ecology *Journal of Chemical Ecology* 1901-1917.

Burton T, Sephar AM (1972) A re-evaluation of the anaerobic endproducts of freshwater fish exposed to environmental hypoxia. *Comparative Biochemistry and Physiology* **40A**, 945-954.

Caruso BS 2002. Temporal and spatial patterns of extreme low flows and effects on Stream Ecosystems in Otago, New Zealand. *Journal of Hydrology* **257**, 115-133.

Cech Jr JJ, Castleberry DT, Hopkins TE, Petersen JH (1994) Northern Squawfish, *Ptychocheilus oregonensis*, O2 consumption rate and respiration model: effects of temperature and body size. *Canadian Journal of Fish Aquatic Sciences* **51**, 8-12.

Chapman CA, Morgan DL, Beatty SJ, Gill HS (2006) Variation in life history of landlocked lacustrine and riverine populations of *Galaxias maculatus* (Jenyns 1842) in Western Australia. *Environmental Biology of Fishes* **77**, 21-37.

Chapman LJ, Chapman CA, Nordlie FG, Rosenberger AE (2002) Physiological refugia: swamps, hypoxia tolerance and maintenance of biodiversity in the Lake Victoria Region. *Comparative Biochemistry and Physiology* **133**, 421-437.

Chapman LJ, Chapman CA (1998) Hypoxia tolerance of the Mormyrid *Petrocephalus*

catostoma: Implications for persistence in swamp refugia. Copeia 1998, 762-768.

Chessman BC, Williams WD (1975) Salinity tolerance and osmoregulatory ability of *Galaxias maculatus* (Jenyns) (Pisces, Salmoniformes, Galaxiidae). *Freshwater Biology* **5**, 135-140.

Christian K, Green B, Kennett R (1996) Some physiological consequences of aestivation by freshwater crocodiles, *Crocodylus johnstoni Journal of Herpetology* **30**, 1-9.

Clarke, KR, Gorley, RN (2006) PRIMER version 6.1.12 (PRIMER-E Ltd: Plymouth).

Closs GP, Balcombe SR, Driver P, McNeil DG, Shirley MJ (2006) The importance of floodplain wetlands to Murray-Darling fish: What's there? What do we know? What do we need to know? In 'Native fish and wetlands in the Murray-Darling Basin '. Canberra Workshop 7-8 June

Closs GP, Lake PS (1995) Drought, differential mortality and the coexistence of a native and an introduced fish species in a south east Australian intermittent stream. *Environmental Biology of Fishes* **47**, 17-26.

Clunie P, Ryan T, James K, Cant B (2002) 'Implications for Rivers from Salinity Hazards: Scoping Study. Report produced for Murray-Darling Basin Commission, Strategic Investigations and Riverine Program – Project R2003.' Department of Natural Resources and Environment, Arthur Rylah Institute, Heidelberg, Victoria

Collares-Pereira J, Cowx IG, Ribeiro F, Rodrigues JA, Rogado L (2000) Threats imposed by water development schemes on the conservation of endangered species in the Guadiana River, Portugal. *Fish Management and Ecology* **7**, 167-178.

Collins, AL, Anderson, TA (1999) The role of food availability in regulating reproductive development in female Golden Perch. *Journal of Fish Biology* **55**, 94-104.

Copp GH (1992) Comparative microhabitat use of cyprinid larvae and juveniles in a lotic floodplain channel. *Environmental Biology of Fish* **33**, 181-193.

Coutant CC (1987) Thermal preference: when does an asset become a liability. . *Environmental Biology of Fish* **18**, 161-172.

Cowx IG, de Jong M (2004) Rehabilitation of freshwater fisheries: tales of the unexpected? *Fisheries Management and Ecology* **11**, 243-249.

Crabb P (1997) Murray-Darling Basin Resources. Canberra: Murray-Darling Basin Commission.

Crook DA, Reich P, Bond NR, McMaster D, Koehn JD and Lake, PS (2010) Using biological information to support proactive strategies for managing freshwater fish during drought. Marine and Freshwater Research **61**, 379-387.

CSIRO (2010) Climate variability and change in south-eastern Australia: A synthesis of findings from Phase 1 of the South Eastern Australian Climate Initiative (SEACI)

Currie RJ, Bennett WA, Beitinger TL, Cherry DS (2004) Upper and lower temperature tolerances of juvenile freshwater game-fish species exposed to 32 days of cycling temperatures. *Hydrobiologia* **532**, 127-136.

Dahm CN, Baker MA, Moore DI, Thibault JR (2003) Coupled biogeochemical and hydrological responses of streams and rivers to drought. *Freshwater Biology* **48**, 1219-1231.

Danilowicz B (1995) The role of temperature in spawning of the damselfish Dascyllus albisella. Bulletin of Marine Science **57**, 624-636.

Davey AJH, Kellly DJ, Biggs BJF (2006) Refuge-use strategies of stream fishes in response to extreme low flows. *Journal of Fish Biology* **69**, 1047-1059.

Davey AJH and Kelly DJ (2007) Fish community responses to drying disturbances in an intermittent stream: a landscape perspective. *Freshwater Biology* **52**, 1719-1733.

Davis JC (1975) Minimal dissolved oxygen requirements of aquatic life with emphasis on Canadian species: a review. *Journal of the Fisheries Research Board of Canada* **32**, 2295-2332.

Dean TL and Richardson J (1999) Responses of seven species of native freshwater fish and shrimp to low levels of dissolved oxygen. *New Zealand Journal of Marine and Freshwater Research* **33**, 99-106.

Dodds WK, Hutson RE, Eichem AC, Evans ME, Gudder DA, Fritz KM, Gary L (1996) The relationship of floods, drying, flow and light to primary production and periphyton biomass in a prairie stream. *Hydrobiologia* **133**, 151-159.

Donovan TM and Thompson FR (2001) Modeling the ecological trap hypothesis: a habitat and demographic analysis for migrant songbirds. *Ecological Applications* **11**, 871-882.

Douglas MR, Brunner PC, Douglas ME (2003) Drought in an evolutionary context: molecular variability in Flannelmouth Sucker (*Catostomus latipinnis*) from the Colorado River Basin of western North America. *Freshwater Biology* **48**, 1254-1273.

Dove ADM, Cribb TH, Mockler SP, Lintermans M (1997) The asian tapeworm *Bothriocephalus acheilgnatho*, in Australian freshwater fishes. *Marine and Freshwater Research* **48**, 181-183.

Dove ADM and Fletcher AS (2000) The distribution of the introduced tapeworm *Bothriocephalus acheilognathi* in Australian freshwater fishes. *Journal of Helminthology* **74**, 121-127.

DWLBC (2006) 'River Murray Monitoring Report – Below Lock 1 2002 to 2004.' Department of Water, Land and Biodiversity Conservation Adelaide.

Elliot M, Whitfield AK, Potter IC, Blaber SJM, Cyrus DP, Nordlie FG, Harrison TD (2007) The guild approach to categorizing estuarine fish assemblages: a global review. *Fish and Fisheries* **8**, 241-268.

Encyclopedia of Climate and Weather (1996). SH, Scheider (Ed) 1st Edition. Oxford University Press, Inc., Oxford, NY.

Escudero A, Mediavilla S, Heilmeier H (2008) Leaf longevity and drought: avoidance of the costs and risks of early leaf abscission as inferred from the leaf carbon isotopic composition. *Functional Plant Biology* **35**, 705-713.

Faulks LK, Gilligan DM, Beheregaray LB (2008) Phylogeography of a threatened freshwater fish (*Mogurnda adspersa*) in eastern Australia: conservation implications. *Marine and Freshwater Research* **59**, 89-96.

Fordham DA, Georges A and Brook BW (2008) Indigenous harvest, exotic pig predation and local persistence of a long-lived vertebrate: managing a tropical freshwater turtle for sustainability and conservation *Journal of Applied Ecology* **45**, 52-62.

Franco A, Franzoi P and Torricelli P (2008) Structure and functioning of Mediterranean lagoon fish assemblages: A key for the identification of water body types. *Estuarine, Coastal and Shelf Science* **79**, 549-558.

Galis F and Barel CDN (1980) Comparative functional morphology of the gills of African lacustrine Cichlidae (Pisces, Teleostei). An Eco-Morphological Approach.

Netherlands Journal of Zoology 30, 392-430.

Gamito S and Furtado R (2009) Feeding diversity in macroinvertebrate communities: A contribution to estimate the ecological status in shallow waters. *Ecological Indicators* **9**, 1009-1019.

Gasith A and Resh VH (1999) Streams in Mediterranean Climate Regions: Abiotic influences and biotic responses to predictable seasonal events. *Annual Review of Ecologial Systems* **30**, 51-81.

Gawne B and Gigney H (2008) 'The Effects of Drought on Aquatic Ecosystems of the Murray-Darling Basin.' Murray-Darling Freshwater Research Centre, Wodonga

Gee JH (1986) Buoyancy control of four species of eleotrid fishes during aquatic surface respiration. *Environmental Biology of Fish* **16**, 269-278.

Gee JJ and Gee PA (1991) Reactions of gobioid fishes to hypoxia: buoyancy control and aquatic surface respiration. *Copeia* **1**, 17-28.

Gehrke PC, Brown P, Schiller CB, Moffatt DB, and Bruce AM (1995) River regulation and fish communities in the Murray-Darling River system, Australia. *Regulated Rivers: Research and Management* **11**, 363-375.

Gehrke PC (1991) Avoidance of inundated floodplain habitat by larvae of golden perch (*Macquaria ambigua* Richardson): influence of water quality or food distribution? *Australian Journal of Marine and Freshwater Research* **42**, 707-719.

Gehrke PC (1988) Response to surface analysis of teleost cardio-respiratory responses to temperature and dissolved oxygen. *Comparative Biochemistry and Physiology* **89A**, 587-592.

Gehrke PC and Fielder DR (1988) Effects of temperature and dissolved oxygen on heart rate, ventilation rate and oxygen consumption of spangled perch, *Leiopotherapon unicolor* (Günther 1859), (Percoidei, Teraponidae). *Journal of Comparative Physiology* **157**, 771-782.

Gehrke PC and Harris JH (2001) Regional-scale effects of flow regulation on lowland riverine fish communities in New South Wales, Australia. *Regulated Rivers: Research and Management* **17**, 369-391.

Gehrke PC, Revell MB, Philbey AW (1993) Effects of river red gum, *Eucalyptus camaldulensis*, litter on golden perch, *Macquaria ambigua*. *Journal of Fish Biology* **43**, 265-279.

Geissler, K, Gzik, A (2008) The impact of flooding and drought on seeds of *Cnidium dubium*, *Gratiola officinalis*, and *Juncus atratus*, three endangered perennial river corridor plants of Central European lowlands. *Aquatic Botany* **89**, 283-291.

Gillanders BM, Payne AJ, Skinner DS, Wedderburn SD and Brookes JD (2010). Limestone toxicity trials in relation to hardyhead species. Report to the SA MDB NRM Board. The University of Adelaide, Adelaide. 30 pages.

Gilligan D, Vey A and Asmus M. (2009) Identifying drought refuges in the Wakool system and assessing status of fish populations and water quality before, during and after the provision of environmental, stock and domestic flows. Final Report - Murray-Darling Basin Authority Project No. MD1046. NSW Department of Primary Industries Fisheries Final Report Series No. 110. 35 pp.

Golladay SW, Gagnon P, Kearns M, Battle JM, Hicks DW (2004) Response of freshwater mussel assemblages (Bivalvia: Unionidae) to a record drought in the Gulf Coastal Plain of southwestern Georgia. *Journal of the North American Benthological Society* **23**, 494-506.

Gomez A, Lunt DH (2006) Refugia within refugia: patterns of phylogeographic concordance in the Iberian Peninsula. In 'Phylogeography of Southern European Refugia'. (Eds S Weiss and N Ferrand) pp. 155-188. (Springer: Netherlands)

Gordo O (2007) Why are bird migration dates shifting? A review of climate effects on avian migratory phenology. *Climate Research* **35**, 37-53.

Graham R, Harris JH (2005) 'Floodplain inundation and fish dynamics in the Murray Darling Basin. Current concepts and future research: a scoping study.' Co-operative Research Centre for Freshwater Ecology, Canberra. ISBN 0-9751642-09.

Griffiths D (2006) Pattern and process in the ecological biogeography of European freshwater fish. *Journal of Animal Ecology* **75**, 734–751.

Growns I (2004) A numerical classification of reproductive guilds of the freshwater fishes of southeastern Australia and their application to river management. *Fisheries Management and Ecology* **11**, 369-377.

Hall KC, Baldwin DS, Rees GN and Richardson AJ (2006) Distribution of inland wetlands with sulfidic sediments in the Murray–Darling Basin, Australia. Science of the Total Environment **370**, 235–244.

Hammer M (2007a.) 'Report on the urgent conservation measures and monitoring of southern purple spotted gudgeon on the River Murray, South Australia. Report to the South Australian Murray Darling natural Resources Management Board.' Aquasave Consultants, Adelaide

Hammer M (2007b) 'Status report on South Australian threatened fish populations during 2007 drought conditions. Report to Department of Environment and Heritage, South Australian Government.' Aquasave Consultants, Adelaide.

Hanski IA, Gilpin ME (1997) 'Metapopulation Biology: Ecology, Genetics, and Evolution' (Academic Press)

Hart BT, Bailey P, Edwards R, Hortle K, James K, McMahon A, Meredith C, Swadling K (1991) A review of the salt sensitivity of the Australian freshwater biota. *Hydrobiologia* **210**, 1-2.

Heneker TM (2003) Surface water assessment of the Upper River Torrens catchment South Australian Department of Water, land and Biodiversity Conservation. Report DWLBC 2003/24, Government of South Australia. 56 pp.

Hochachka PW (1980) 'Living Without Oxygen. Closed and Open Systems in Hypoxia Tolerance.' (Harvard University Press: Cambridge, USA.)

Holling CS (1994) Simplifying the complex: The paradigms of ecological function and structure. *Futures* **26**, 598-609.

Humphries P and Baldwin DS (2003) Drought in Aquatic Environments. *Freshwater Biology* **48**, 1141-1283.

Humphries, P, Lake, PS (2000) Fish larvae and the management of regulated rivers. *Regulated Rivers: Research and Management* **16**, 421-432.

Humphries P, Serafini LG, King AJ (2002) River regulation and fish larvae: variation through space and time. *Freshwater Biology* **47**, 1307-1331.

Humphries P, King AJ, Koehn JD (1999) Fish, flows and flood plains: links between freshwater fishes and their environment in the Murray-Darling River system, Australia. *Environmental Biology of Fishes* **56**, 129-151.

Hutchings JA (2000) Collapse and recovery of marine fishes. *Nature* **406**, 882-885.

Hutchings JA, Reynolds JD (2004) Marine fish population collapses: consequences

for recovery and extinction rates. *Bioscience* 54, 297-309.

Ingram BA (2009) Culture of juvenile Murray cod, trout cod and Macquarie perch (Percichthyidae) infertilised earthen ponds. *Aquaculture* **287**, 98-106.

Jackson DA, Peres-Neto PR, Olden JD (2001) What controls who is where in freshwater fish communities-the roles of biotic, abiotic, and spatial factors. *Canadian Journal of Aquatic Sciences* **58**, 157-170.

Jackson G, Pierce B (1992) Salinity tolerance of selected adult Murray-Darling Basin fishes *Newsletter of the Australian Society for Fish Biology* **22**, 35.

Jenkins KM, Boulton AJ (2007) Detecting impacts and setting restoration targets in aridzone rivers: aquatic micro-invertebrate responses to reduced floodplain inundation *Journal of Applied Ecology* **44**, 823-832.

Jennings PR, Zampatti BP, Bice CM (2008) 'Fish movement and recruitment in the Coorong and Lower Lakes: 2007/08 Progress Report ' South Australian Research and Development Institute (Aquatic Sciences) Adelaide SARDI publication No. F2007/000555-2, research report series No. 302

Jobling M, Fettersen GW, Henderson RJ (1995) Effect of Temperature on reproductive development in Artic Charr Salvelinus alpinus (L.). Journal of Thermal Biology **20**, 157-165.

Jolly ID, Williamson DR, Gilfedder M, Walker GR, Morton R, Robinson G, Jones H, Zhang L, Dowling TI, Dyce P, Nathan RJ, Nandakumar N, Clarke R and McNeill V (2001) Historical stream salinity trends and catchment salt balances in the Murray-Darling Basin, Australia. *Marine and Freshwater Research* **52**, 53-63.

Jones MJ and Stuart IG (2007). Movements and habitat use of common carp (Cyprinus carpio) and Murray cod (Maccullochella peelii peelii) juveniles in a large lowland Australian river. *Ecology of Freshwater Fish* **16**, 210 - 220.

Jones RT, Marhsall JD, Crowley SF, Bedford A, Richardson N, Bloemendal J, Oldfield F (2002) A high resolution, multiproxy Late-glacial record of climate change and intrasystem responses in northwest England. *Journal of Quaternary Science* **17**, 329–340.

Junk WJ, Bayley PB, Sparks RE (1989) The flood pulse concept in river-floodplain systems In 'Proceedings of the International Large River Symposium. *Canadian Special Publication of Fisheries and Aquatic Sciences*. **106'**. (Ed. DP Dodge)

Kefford BJ, Papas PJ, Metzeling L, Nugegoda D (2004) Do laboratory salinity tolerances of freshwater animals correspond with their field salinity? *Environmental Pollution* **129**, 355-362.

Kennard MJ, Pusey BJ, Harch BD, Dore E, Arthington AH (2006) Estimating local stream fish assemblage attributes: sampling effort and efficiency at two spatial scales. *Marine and Freshwater Research* **57**, 635-653.

King AJ (2004) Ontogenetic patterns of habitat use by fishes within the main channel of an Australian floodplain river. *Journal of Fish Biology* **65**, 1582-1603.

King, AJ, Tonkin, Z, Mahoney, J (2009) Environmental flow enhances native fish spawning and recruitment in the Murray River, Australia *River Research and Applications* **25**, 1205-1218.

King AJ, Crook DA, Koster WM, Mahoney J, Tonkin ZD (2005) Comparison of larval fish drift in the Lower Goulburn and mid-Murray Rivers. *Ecological Management and Restoration* **6**, 136-138.

King AJ, Humphries P, Lake PS (2003) Fish recruitment on floodplains: the roles of

patterns of flooding and life history characteristics. *Canadian Journal of Aquatic sciences* **60**, 773-786.

Kingsford RT (2006). Changing desert rivers. In 'Ecology of Desert Rivers'. (Ed. RT Kingsford.) pp. 336–345. (Cambridge University Press: Melbourne.)

Knight JT, Nock CJ, Elphinstone MS, Baverstock PR (2009) Conservation implications of distinct genetic structuring in the endangered freshwater fish *Nannoperca oxleyana* (Percichthyidae). *Marine and Freshwater Research* **60**, 34-44.

Kodric-Brown A, Brown JH (1993) Highly structured fish communities in Australian desert springs. *Ecology* **74**, 1847-1855.

Koehn JD, Harrington DJ (2005) Collection and distribution of the early life stages of the Murray cod (*Maccullochella peelii peelii*) in a regulate river. *Australian Journal of Zoology* **53**, 137-144.

Koehn JD, O'Connor JP (1990) 'Biological Information for Management of Native Freshwater Fish in Victoria. .' Department of Conservation and Environment Fresh Water Management Branch, Arthur Rylah Institute, Victoria

Koster W, Clunie P, Raadik TA (2001) 'Potential spread and impact of the alien fish Oriental Weatherloach (*Misgurnus anguillicaudatus*) in the Murray-Darling Basin, Australia.' Victorian Department of Natural Resources and Environment. Murray-Darling fish rehabilitation program report. Arthur Rylah Institute, Victoria

Kramer DL (1987) Dissolved oxygen and fish behaviour. Environmental Biology of Fishes *Environmental Biology of Fishes* **18**, 81-92.

Lake PS (2000) Disturbance, patchiness, and diversity in streams. *Journal of North American Benthological Society* **19**, 573-592.

Lake PS (2003) Ecological effects of perturbation by drought in flowing waters. *Freshwater Biology* **48**, 1161-1172.

Lake PS, Bond NR, Reich P (2008) An appraisal of studies on the impacts of drought on aquatic ecosystems: knowledge gaps and future directions. *Verhandlungen Internationale Vereinigung für Theoretische und Angewandte Limnologie* **30**, 506-508.

Lappalainen J and Lehtonen H (1997) Temperature habitats for freshwater fishes in a warming climate. *Boreal Environmental Research* **2**, 69-82.

Lappalainen J and Soininen J (2006) Latitudinal gradients in niche breadth and position—regional patterns in freshwater fish. *Naturwissenschaften* **93**, 246-250.

Larimore WR, Childers WF and Heckrottle C (1959) Destruction and reestablishment of stream fish and invertebrates affected by drought. Transactions of the American Fisheries Society **88**, 261 - 285.

Larkin DJ, West JM, Zedlar JB (2009) Created pools and food availability for fishes in a restored salt marsh. *Ecological Engineering* **35**, 65-74.

Lieschke J, Closs GP (1999) Regulation of zooplankton composition and distribution by a zooplanktivorous fish in a shallow, eutrophic floodplain lake in south east Australia. *Archiv fur Hydrobiologie* **146** 397-412.

Lintermans M (2007) 'Fishes of the Murray-Darling Basin: An Introductory Guide. MDBC Publication No. 10/07.' (Murray-Darling Basin Commission: Canberra)

Lintermans M, Cottingham P (2007) 'Fish out of water – lessons for managing native fish during drought.' Murray-Darling Basin Commission, Canberra.

Liu X-Z, Zhang L-M, Prosser JI, He J-Z (2009) Abundance and community structure

of sulfate reducing prokaryotes in a paddy soil of southern China under different fertilization regimes. *Soil Biology & Biochemistry* **41**, 687-694.

Lobon-Cervia J (2009) Why, when and how do fish populations decline, collapse and recover? The example of brown trout (*Salmo trutta*) in Rio Chaballos (northwestern Spain). *Freshwater Biology* **54**, 1149-1162.

Loehle C (2007) Effect of ephemeral stepping stones on metapopulations in fragmented landscapes. *Ecological Complexity* **4**, 42-47.

Love JW, Taylor CM, Warren MPJ (2008) Effects of Summer Drought on Fish and Macroinvertebrate Assemblage Properties in Upland Ouachita Mountain Streams, USA. *The American Midland Naturalist* **160**, 265-277.

Lowe-McConnell RH (1987) 'Ecological studies in tropical fish communities. 'Cambridge Tropical Biology Series' (Cambridge University Press: New York)

Lucas MC, Bubb DH, Jang MH, Ha K, Masters JEG (2009) Availability of and access to critical habitats in regulated rivers: effects of low-head barriers on threatened lampreys. *Freshwater Biology* **54**, 621-634.

Lytle DA and Poff NL (2004) Adaptation to natural flow regimes. *Trends in Ecology and Evolution* **19**, 94-99.

MacArthur RH and Wilson EO (2001) 'The theory of Island Biogeography.' (Princeton University Press)

Mackay SJ (2007) Drivers of Macrophyte Assemblage Structure in Southeast Queensland Streams. PhD Thesis, Griffith University, Brisbane, Qld.

Magalhaes, MF, Batalha, Dc, Collares-Pereira, MJ (2002) Gradients in stream fish assemblages across a Mediterranean landscape: contributions of environmental factors and spatial structure. Freshwater Biology 47:1015–1031. *Freshwater Biology* **47**, 1015-1031.

Magalhaes MF, Beja P, Schlossers IJ, Collares-Pereira J (2007) Effects of multi-year droughts on fish assemblages of seasonally drying Mediterranean streams. *Freshwater Biology* **52**, 1494-1510.

Magnuson JJ, Crowder LB, Medvick PA (1979) Temperature as an ecological resource. *American Zoologist* **19**, 331-343.

Magoulick DD, Kobza RM (2003) The role of refugia for fishes during drought: a review and synthesis. *Freshwater Biology* **48**, 1186–1198.

Maheshwari, B.L., Walker, K.F. and McMahon, T.A. (1995). Effects of rivers regulation on the flow regime of the River Murray, Australia. *Regulated Rivers: Research and Management* 10, 15-38.

Maier HR, Burch MD, Bormans M (2001) Flow management strategies to control blooms of the cyanobacterium *Anabaena circinalis*, in the River Murray at Morgan, South Australia. *Regulated Rivers: Research and Management* **17**, 637-650.

Main MB, Ceilly DW, Stansly P (2007) Freshwater Fish Assemblages in Isolated South Florida Wetlands. *Southeastern Naturalist* **6**, 343-350.

Mallen-Cooper M (1999) Taking the mystery out of migration. In 'Fish movements and migration. Proceedings of the ASFB symposium. Bendigo - 28-29th September, 1999.' (Eds DA Hancock, DC Smith and JD Koehn)

Mallen-Cooper M, Stuart IG (2003) Age, growth and non-flood recruitment of two potomodromous fishes in a large semi-arid/temperate river system. *River Research and Applications* **19**, 697-719.

Malmqvist B (2006) The spawning migration of the brook lamprey, *Lampetra planeri* Bloch, in a South Swedish stream. *Journal of Fish Biology* **16**, 105-114.

Martinho F, Leitao R, Viegas I, Dolbeth M, Neto JM, Cabral HN, Pardal MA (2007) The influence of an extreme drought event in the fish community of a southern Europe temperate estuary. *Estuarine, Coastal and Shelf Science* **75**, 537-546.

Matthews TG (1998) 'Patterns in Freshwater Fish Ecology' (Chapman & Hall: New York).

Matthews WJ, Marsh-Matthews E (2003) Effects of drought on fish across axes of space, time and ecological complexity. *Freshwater Biology* **48**, 1232-1253.

McAnally WH, Pritchard DW (1997) Salinity Control in Mississippi River under drought flows. *Journal of Waterway, Port, coastal, and Ocean Engineering* **123**, 34-40.

McCarthy B, Conallin A, D'Santos P, Baldwin DS (2006) Acidification, salinisation and fish kills at an inlet wetland during partial drying. *Ecological Management and Restoration* **7**, 218-223.

McDowall RME (1996) 'Freshwater fishes of South-Eastern Australia.' (Reed: Sydney)

McGlashan DJ, Hughes JM (2000) Reconciling patterns of genetic variation with stream structure, earth history and biology in the Australian freshwater fish *Craterocephalus stercusmuscarum* (Atherinidae). *Molecular Ecology* **9**, 1737-1752.

McGlashan DJ, Hughes JM (2001) Low levels of genetic differentiation among populations of the freshwater fish *Hypseleotris compressa* (Gobiidae:

Eleotridinae): implications for its biology, population connectivity and history. *Heredity* **86**, 222-233.

McMahon RF (2002) Evolutionary and physiological adaptations of aquatic invasive animals: r selection versus resistance. *Canadian Journal of Fish Aquatic Sciences* **59**, 1235-1244.

McMahon TA and Finlayson, BL (2003) Droughts and anti-drought: the low flow hydrology of Australian rivers. *Freshwater Biology* **48** 1147-1160.

McMaster D, Bond NR (2008) A field and experimental study on the tolerances of fish to *Eucalyptus camaldulensis* leachate and low dissolved oxygen concentrations. *Marine and Freshwater Research* **59**, 177-185.

McNeil DG (2004) Ecophysiology and Behaviour of Ovens River Floodplain Fish: Hypoxia Tolerance and the Role of the Physicochemical Environment in Structuring Australian Billabong Fish Communities. LaTrobe University.

McNeil DG, Closs GP (2007) Behavioural responses of a south-east Australian floodplain fish community to gradual hypoxia. *Freshwater Biology* **52**, 412–420.

McNeil DG, Hammer M (2007a.) 'Biological review of the freshwater fishes of the Mount Lofty Ranges.' South Australian Research and Development Institute (Aquatic Sciences), Publication number: F2006/000335, Adelaide

McNeil DG, Wilson PJ, Hartwell D, Pellizzari M (2008a) 'Olive Perchlet (*Ambassis agassizii*) in the Lachlan River: Population Status and Sustainability in the Lake Brewster Region ' South Australian Research and Development Institute (Aquatic Sciences), SARDI Research Report Series No. 309; F2008/000846-1, Adelaide

McNeil DG, Reid DJ, Schmarr DW, Westergaard S (2008b) 'Preliminary Fish Surveys for the Lake Eyre Basin Rivers Assessment: Testing the Fish Trajectory Model in South Australia. SARDI Report Series No. 351.' South Australian Research and Development Institute (Aquatic Sciences), Adelaide

McNeil DG, Alton LA, Westergaard S, and Ye Q (2009a) Larval Salinity tolerance of nine native fish species from the lower River Murray, South Australia. SARDI report Series. South Australian Research and Development Institute, Adelaide.

McNeil DG, Westergaard S, and Ye Q (2009b) The impact of salinity on egg development for four species of native fish from the lower River Murray, South Australia. SARDI report Series. South Australian Research and Development Institute, Adelaide

McNeil DG, Westergaard S, and Ye Q (2009c) Juvenile salinity tolerance of eight native fish species from the lower River Murray, South Australia. SARDI report Series. South Australian Research and Development Institute, Adelaide

McNeil DG, Westergaard S, and Ye Q (2009d) Chronic effects of salinity on fishes of the lower River Murray, South Australia. SARDI report Series. South Australian Research and Development Institute, Adelaide

McNeil DG and Schmarr DW (2010) Recovery of Lake Eyre Basin Fishes following drought: 2008/09 fish survey report. Report to the South Australian Aridlands Natural Resources Management Board. SARDI report Series No. 411. South Australian Research and Development Institute (Aquatic Sciences), Adelaide, 61pp.

McNeil DG, Hartwell D, Conallin AJ and Stuart IG (2011a). Baseline trials of carp control technologies in wetlands of the lower Lachlan River. A Report to the Lachlan Catchment Management Authority and the Invasive Animals Co-operative Research Centre. South Australian Research and Development Institute (Aquatic Sciences), Adelaide. SARDI Publication No. F2010/000615-1. SARDI Research Report Series No. 516. 54pp.

McNeil DG, Gehrig SL and Cheshire KC (In prep) The protection of drought refugia for native fishes in the Murray Darling Basin. Report to the Murray-Darling Basin Authority; Native Fish Strategy. SARDI Report Series No. 553. South Australian Research and Development Institute (Aquatic Sciences), Adelaide.

McNeil DG, Wilson PJ, Reid D and Schmarr D (2011c) Fish community and flow ecology in the Western Mount Lofty Ranges Environmental Water Provision Reaches. Final report to the Adeliade and Mount Lofty Ranges Natural Resources Management Board. SARDI report Series No. 581. South Australian Research and Development Institute, Adelaide.

MDBC (2003) Native Fish Strategy for the Murray-Darling Basin 2003-2013. Murray Darling Basin Commission. May 2003.

MDBC (1999) 'The Salinity Audit. Report from the Murray-Darling Basin Ministerial Council ' Murray-Darling Basin Commission, Canberra.

Metzling L, Doeg T, O'Connor WG (1995). The impact of salinisation and sedimentation on aquatic biota. . In 'Conservation Biology: Threats and Solutions '. (Eds RA Bradstock, TD Auld, DA Keith, RT Kingsford, D Lunny and DP Silerston) pp. 126-136. (Surrey, Beatty and Sons: London)

Miller SW, Wooster D, Li J (2007) Resistance and resilience of macroinvertebrates to irrigation water withdrawals. *Freshwater Biology* **52**, 2494-2510.

Milton DA, Arthington AH (1983) Reproduction and growth of *Craterocephalus marjoriae* and *C. stercusmuscarum* (Pisces: Atherinidae) in south-eastern Queensland, Australia. *Freshwater Biology* **13**, 589-597.

Milton DA, Arthington AH (1984) Reproductive strategy and growth of the crimsonspotted rainbowfish *Melanotaenia splendida fluviatilis* (Castelnau) (Pisces: Melanotaeniidae) in southeastern Queensland. Australian Journal of Marine and Freshwater Research **35**, 75-84.

Milton DA, Arthington AH (1985) Reproductive Strategy and Growth of the Australian Smelt, *Retropinna semoni* (Weber) (Pisces: Retropinnidae), and the Olive Perchlet, *Ambassis nigripinnis* (De Vis) (Pisces: Ambassidae), in Brisbane, South-eastern Queensland. *Australian Journal of Marine and Freshwater Research* **36**, 329-341.

Murphy BF, Timbal B (2008) A review of recent climate variability and climate change in southeastern Australia. *International Journal of Climatology* **7**, 859-879.

Nielson DL, Brock MA, Rees GN, Baldwin DS (2003) Effects of increasing salinity on freshwater ecosystems in Australia. *Australian Journal of Botany* **5**, 655-665.

Noble IR, Slatyer RO (1980) The use of vital attributes to predict successional changes in plant communities subject to recurrent disturbances. *Vegetation* **43**, 5-21.

Norris, RH, Liston, P, Davies, N, Coysh, J, Dyer, F, Linke, S, Prosser, I, Young, B (2001) Snapshot of the Murray-Darling Basin River Condition. CSIRO Land and Water. Report to the Murray Darling Basin Commission. Canberra.

O'Connor JP, O'Mahony DJ, O'Mahony JM (2005) Movements of *Macquaria ambigua*, in the Murray River, south-eastern Australia. *Journal of Fish Biology* **66**, 392-403.

Ostrand KG, Wilde GR (2001) Temperature, dissolved oxygen, and salinity tolerances of five prairie stream fishes and their role in explaining fish assemblage patterns. *Transactions of the American Fisheries Society* **130**, 742-749.

Pablo F, Hyne RV (2009) Endosulfan Application to a Stream Mesocosm: Studies on Fate, Uptake into Passive Samplers and Caged Toxicity Test with the Fish *M. ambigua. Archives of Environmental Contamination and Toxicology* **56**, 525-535.

Paller MH, Fletcher DE, Standora MM, Grabowski TB, Jones TA, Dyer SA, Isely JJ (2006) Emigration of fish from two South Carolina cooling reservoirs. *North American Journal of Fisheries Management* **26** 976-982.

Paltridge RM, Dostine PL, Humphrey CL, Boulton AJ (1997) Macroinvertebrate recolonization after re-wetting of a tropical seasonally-flowing stream (Magela creek, Northern Territory, Australia) *Marine and Freshwater Research* **48**, 633-645.

Patra RW, Chapman JC, Lim RP, Gehrke PC (2007) The effects of three organic chemicals on the upper thermal tolerances of four freshwater fishes. *Environmental Toxicology and Chemistry* **26**, 1454-1459.

Pausus G (1999) Response of plant functional types to changes in the fire regime in Mediterranean ecosystems: A simulation approach. *Journal of Vegetation Science* **10**, 717-722.

Perry GL, Bond NR (2009) Spatially explicit modelling of habitat dynamics and fish population persistence in an intermittent lowland stream. *Ecological Applications* **19**, 731-746.

Poff NL (1997) Landscape filters and species traits: towards mechanistic understanding and prediction in stream ecology *Journal of North American Benthological Society* **16**, 391-409.

Potter NJ and Chiew FHS (2009) Statistical characterisation and attribution of recent rainfall and runoff in the Murray-Darling Basin in *18th World IMACS / MODSIM Congress, Cairns, Australia 13-17 July 2009*.

Potter NJ, Chiew FHS, Frost AJ, Srikanthan R, McMahon TA, Peel MC and Austin JM (2008) Characterisation of recent rainfall and runoff in the Murray-Darling Basin.

A report to the Australian Government from the CSIRO Murray-Darling Basin Sustainable Yields Project. CSIRO, Australia. 40pp.

Pritchard, J, Hammer, M, Hall, A, Lugg, A, Pearce, L, Kearns, J, Hames, F and Lyon, J. (2010) Drought and Threatened Species. Proceedings of the Murray-Darling Basin Authority Native Fish Forum, Albury, 2009. p63-73.

Puckridge JT, Sheldon F, Walker KF, Boulton AJ (1998) Flow variability and the ecology of large rivers. *Marine and Freshwater Research* **49**, 55-72.

Puckridge JT, Walker KF, Costelloe JF (2000) Hydrological persistence and the ecology of dryland rivers. *Regulated Rivers: Research and Management* **16**, 385-402.

Pusey BJ (1990) Seasonality, aestivation and the life history of the salamanderfish *Lepidogalaxias salamandroides* (Pisces: Lepidogalaxiidae). *Environmental Biology of Fishes* **29**, 15-26.

Pyron M, Lauer TE (2004) Hydrological variation and fish assemblage structure in the middle Wabash River. *Hydrobiologia* **525**, 203-213.

Rahel JF, Nutzman JW (1994) Foraging in a lethal environment: fish predation in hypoxic waters of a stratified lake. *Ecology* **75**, 1246-1253.

Reynolds L (1983) Migration patterns of 5 fish species in the Murray-Darling River system. *Australian Journal of Marine and Freshwater Research* **34**, 857-871.

Roach KA, Thorp JH, Delong MD (2009) Influence of lateral gradients of hydrologic connectivity on trophic positions of fishes in the Upper Mississippi River. *Freshwater Biology* **54**, 607-620.

Robinson CLK, Tonn WM (1989) Influence of environmental factors and piscivory in structuring fish assemblages of small Alberta lakes. *Canadian Journal of Aquatic Sciences* **46**, 81-89.

Robson BJ, Chester ET, Mitchell BD, Matthews TG (2008) 'Identification and management of refuges for aquatic organisms: Waterlines report.' National Water Commission, Canberra.

Rodrigues RV, Schwarz MH, Delbos BC, Sampaio LA (2007) Acute toxicity and sublethal effects of ammonia and nitrite for juvenile cobia *Rachycentron canadum*. *Aquaculture* **271**, 553-557.

Roe JH, Georges A (2007) Heterogeneous wetland complexes, buffer zones and travel corridors: landscape management for freshwater reptiles. *Biological Conservation* **135**, 67-76.

Rohr JR, Madison DM (2003) Dryness increases predation risk in efts: support for an amphibian decline hypothesis. *Oecologia* **135**, 657-664.

Root RB (1967) The niche exploitation pattern of the blue-grey gnatcatcher. *Ecological Monographs* **37**, 317-350.

Rosenberger AE, Chapman LJ (2000) Respiratory characters of three species of haplochromine cichlids: implications for the use of swampland refugia. *Journal of Fish Biology* **57**, 483-501.

Ross ST, Matthews WJ, Echelle AA (1985) Persistence of stream fish assemblages: effects of environmental change. *American Naturalist* **126**, 21-40.

Rummer JL, Fangue NA, Jordan HL, Tiffany, BN, Blansit, KJ, Galleher, S, Kirkpatrick A, Kizlauskas, AA, Pomory, CM and Bennett WA (2009) Physiological tolerance to hyperthermia and hypoxia and effects on species richness and distribution of rockpool fishes of Loggerhead Key, Dry Tortugas National Park. *Journal of*

Experimental Marine Biology and Ecology 371, 155-162.

Saint-Paul U, Soares GM (1987) Diurnal distribution and behavioural responses of fishes to extreme hypoxia in an Amazon floodplain lake. *Environmental Biology of Fishes* **20**, 91-104.

Sankaran M, McNaughton SJ (1999) Determinants of biodiversity regulate compositional stability of communities. *Nature* **401**, 691-193.

Schiller CB, Harris JH (2001b) Native and alien fish. In 'Rivers as ecological systems - The Murray-Darling Basin'. (Ed. WJ Young). (Murray-Darling Basin Commission: Canberra)

Secor DH, Niklitschek EJ (2001) 'Hypoxia and Sturgeons.' Chesapeake Biological Laboratory, University of Maryland Centre for Environmental Science, Solomons.

Sedell JR, Reeves GH, Hauer FR, Stanford JA, Hawkins CP (1990) Role of refugia in recovery from disturbances: modern fragmented and disconnected river systems. *Environmental Management* **14**, 711-724.

Sharpe C, Bindokas J, Fraser P, Rehwinkel R (2009a) 'Fish distribution patterns in the Darling River relative to habitat quality and proximity to drought refugia. A technical report prepared for the Lower Murray-Darling Catchment Management Authority.'

Sharpe C, Vilizzi L, Wallace T, Fraser P (2009b) The impact of drought on the distribution of fish communities in the Mullaroo-Creek – Lindsay River complex. A technical report prepared for the Murray-Darling Basin Authority by The Murray-Darling Freshwater Research Centre. Draft Report.

Sheldon F, Thoms MC (2006a) Relationships between flow variability and macroinvertebrate assemblage composition: data from four Australian dryland rivers. *River Research and Applications* **22**, 219-238.

SKM (2003) 'Review of Habitat Associations of Native Fish in the Murray Darling Basin. Murray-Darling Basin Commission Project R2105.' Sinclair Knight Merz, Armadale, Victoria.

Smale MA, Rabeni CF (1995) Influences of hypoxia and hyperthermia on fish species composition in headwater streams. *Transactions of the American Fisheries Society* **124**, 711-725.

Smakthin VU (2001) Low flow hydrology: a review. *Journal of Hydrology.* **240**, 147-186.

Smith BB and Fleer D (2007) Final report on the 'fish' and 'water quality' components of the 2006 River Murray Wetlands Baseline Survey. SARDI Publication No. 189. South Australian Research and Development Institute (Aquatic Sciences), Adelaide. 44 pp.

Smith BB and Thwaites L (2007) Carp spawning migrations and sensory attractants: a scoping report for the Invasive Animals Co-operative Research Centre. SARDI Publication No. 226. South Australian Research and Development Institute (Aquatic Sciences), Adelaide. 25 pp.

Smith B, Villizi L, Conallin A (2007) 'Analysis of the combined fish data set from the 2004-07 South Australian River Murray Wetlands baseline Surveys.' Primary Industries and Resources South Australia, SARDI Aquatic Sciences, SARDI Publication No. F2007/000526-1. SARDI Research Report Series No. 228.

Snellen RK, Stewart KW (1979) The lifecycle and drumming behaviour of *Zealuctra classeni* (Frison) and *Zealuctra hitei* Ricker and Ross (Plecoptra: Leuctridae) in Texas, USA. *Aquatic Insects* **1**, 65-89.

Sparks RE, Bayley PB, Kohler SL, Osborne LL (1990) Disturbance and recovery of large floodplain rivers. *Environmental Management* **14**, 699-709.

Steneck RS, Paris CB, Arnold SN, Ablan-Lagman MC, Alcala AC, Butler MJ, McCook LJ, Russ GR, Sale PF (2009) Thinking and managing outside the box: coalescing connectivity networks to build region-wide resilience in coral reef ecosystems. *Coral Reefs* **28**, 367-378.

Stoffels RJ, Humphries P (2003) Ontogenetic variation in the diurnal food and habitat associations of an endemic and an exotic fish in floodplain ponds: consequences for niche partitioning. *Environmental Biology of Fishes* **66**, 293-305.

Suthers IM, Gee JH (1986) Role of hypoxia in limiting diel spring and summer distribution of juvenile yellow perch (*Perca flavescens*) in a Prairie Marsh. *Canadian Journa of Fish Aquatic sciences* **43**, 1562-1570.

Syktus JI, Deo RC, McAlpine CA, McGowan HA, Phinn SR (2007) *Impact of land cover change on regional climate and El Niño in Australia*. International Congress on Modelling and Simulation (MODSIM 07), 10–13 December 2007, The University of Canterbury, Christchurch, New Zealand.

Tales E, Keith P, Oberdorff T (2004) Density-range size relationships in French riverine fishes. *Oecologia* **138**, 360-370.

Taylor CM (1997) Fish species richness and incidence patterns in isolated and connected stream pools: effects of pool volume and spatial position. *Oecologia* **110**, 560-566.

Taylor CM, Holder TL, Fiorillo RA, Williams LR, Thomas RB, Warren Jr ML (2006) Distribution, abundance, and diversity of stream fishes under variable environmental conditions. *Canadian Journal of Aquatic Sciences* **63**, 43-54.

Taylor CM, Warren Jr ML (2001) Dynamics in species composition of stream fish assemblages: environmental variability and nested subsets. *Ecology* **82**, 2320-2330.

Teoh KS (2002) Estimating the impact of current farm dams development on surface water resources in the Onkaparinga River Catchment. South Australian Department of Water, land and Biodiversity Conservation. Report, DWR 2002/22. 153 pp.

Thome-Souza MJF, Chao NL (2004) Spatial and temporal variation of benthic fish assemblages during the extreme drought of 1997-98 (El Niño) in the middle Rio Negro, Amazonia, Brazil. *Neotropical Ichthyology* **2**, 127-136.

Thompson GG, Withers PC (1999) The metabolic response to hypoxia and emersion of aestivating fishes (*Lepidogalaxias salamandroides* and *Galaxiella nigrostriata*) and a non-aestivating fish (*Bostockia porosa*) from south-western Australia. *Australian Journal of Zoology* **47**, 295-305.

Thoms MC, Ogden RW, Reid MA (1999) Establishing the condition of lowland floodplain rivers: a palaeo-ecological approach. *Freshwater Biology* **41**, 407–423.

Tilman, D, Wedin, D, Knops, J (1996) Productivity and sustainability influenced by biodiversity in grassland ecosystems. *Nature* **379**, 718-720.

Timbal B, Jones DA (2008) Future projections of winter rainfall in southeast Australia using a statistical downscaling technique. *Climate Change* **86**, 165-187.

Tonkin Z, Madonald J, Ramsay D, Kaus A, Hames F, Crook D and King A (2011) Assessing the recovery of fish communities following the removal of the introduced eastern gambusia *Gambusia holbrook*i. Final report submitted to the Murray-Darling Basin Authority. Arthur Rylah Institute for Environmental Research. Department of Sustainability and Environment, Heidelberg, Victoria.

Towns DR (1985) Limnological characteristics of a South Australian intermittent stream brown-hill creek. *Australian Journal of Marine and Freshwater Research* **36**, 821-838.

Townsend SA, Edwards CA (2003) A fish kill event, hypoxia and other limnological impacts associated with early wet season flow into a lake on the Mary River floodplain, tropical northern Australia. *Lakes and Reservoirs: Research Management* **8**, 169-176.

Tramer D (1977) Catastrophic mortality of stream fishes trapped in shrinking pools. . *American Midland Naturalist* **97**, 468-478.

Turner TF, Trexler JC, Miller GL, Toyer KE (1994) Temporal and spatial dynamics of larval and juvenile fish abundance in a temperate floodplain river. *Copeia* **1**, 174-183.

Ummenhofer CC, England MH, McIntosh PC, Meyers GA, Pook MJ, Risbey JS, Gupta AS and Taschetto AS (2009) What causes southeast Australia's worst droughts? *Geophysical Research Letters*, 36, 5pp.

van de Nieuwegiessen PG, Zhao H, Verreth JAJ, Schrama JW (2009) Chemical alarm cues in juvenile African catfish, *Clarias gariepinus* Burchell: A potential stressor in aquaculture? *Aquaculture* **286**, 95-99.

van der Valk AG (1981) Succession in wetlands: a Gleasonian approach. *Ecology* **62**, 688-696.

van der Valk AG, Davis CB (1980) The impact of a natural drawdown on the growth of four emergent species in a prairie glacial marsh. *Aquatic Botany* **9**, 301-322.

Van Lanen HAJ, Peters E (2000) Definition, effects and assessment of groundwater droughts. . In 'Drought and Drought Management in Europe. ' (Eds JV Vogt and F Somma) pp. 49–61. (Kluwer: Dordrecht)

Vannote RL, Minshall GM, Cummins KW, Sedell JR, Cushing CE (1980) The river continuum concept. *Canadian Journal of Aquatic sciences* **37**, 130-137.

Verheyen E, Blust R, Decleir W (1994) Metabolic rate, hypoxia tolerance and aquatic surface respiration of some lacustrine and riverine African cichlid fishes (Pisces: Cichlidae). *Comparative Biochemistry and Physiology* **107**, 403-411.

Vrijenjoek RC, Pfeiler E, Wetherington JD (1992) Balancing selection in a desert stream-dwelling fish, *Poeciliopsis monacha. Evolution* **46**, 1642-1657.

Walker KF, Sheldon F, Puckridge JT (1995) A perspective on dryland river ecosystems. *Regulated Rivers: Research and Management* **11**, 85-104.

Wallace T, Sharpe C, Vilizzi L, Rehwinkel R (2008) 'The impact of drought on water quality and fish communities within refuge pools on the lower Darling River.' Murray-Darling Freshwater Research Centre Lower Basin Laboratory, Mildura.

Wedderburn SD, Walker KF (2008) Osmoregulation in populations of an endangered hardyhead (Atherinidae: *Craterocephalus fluviatilis* McCulloch, 1912) from different salinity regimes. *Ecology of Freshwater Fish* **17**, 653-658.

Wedderburn SD, Walker KF, Zampatti BP (2007) Habitat separation of *Craterocephalus* (Atherinidae) species and populations in off-channel areas of the lower River Murray, Australia. *Ecology of Freshwater Fish* **16**, 442-449.

Wedderburn SD, Walker KF, Zampatti BP (2008) Salinity may cause fragmentation of hardyhead (Teleostei: Atherinidae) populations in the River Murray, Australia. *Marine and Freshwater Research* **59**, 254–258.

Welcomme RL (1979) 'Fisheries Ecology of Floodplain Rivers.' (Longman: London)

Welcomme RL, Winemiller KO, Cowx IG (2006) Fish environmental guilds as a tool for assessment of ecological condition of rivers *River Research and Applications* **22**, 377-396.

Welling CH, Pederson RL, van der Valk AG (1988) Temporal patterns in recruitment from the seed bank during drawdowns in a prairie wetland. *Journal of Applied Ecology* **25**, 999-1007.

Western D, Lindsay WK (2008) Seasonal herd dynamics of a savannah elephant population. *African Journal of Ecology* **22**, 229-244.

Westwood KJ, Ganf GG (2004) Effect of cell flotation on growth of *Anabaena circinalis* under diurnally stratified conditions. *Journal of Plankton Research* **26**, 1183-1197.

Wiens JA (1977) On competition and variable environments. *American Scientist* **65**, 590-597.

Williams DG, Ehleringer JR (2000) Intra- and interspecific variation for summer precipitation use in Pinyon Juniper woodlands. *Ecological Monographs* **70**, 517-537.

Williams LR, Taylor CM, Warren MLJ (2003) Influence of fish predation on assemblage structure of macroinvertebrates in an intermittent stream. *Transactions of the American Fisheries Society* **132**, 120-130.

Williams MD, Williams WD (1991) Salinity tolerances of four species of fish from the Murray-Darling River system. *Hydrobiologia* **210**, 145-160.

Winemiller KO, Tarim S, Shormann D, Cotner JB (2000) Fish assemblage structure in relation to environmental variation among Brazos River oxbow lakes. *Transactions of the American Fisheries Society* **129**, 451-468.

Wood R, Pfitzer DW (1960) Some effects of water-level fluctuations on the fisheries of large impoundments. In 'International Union for conservation of nature & naturalresources, soil and water conservation'. Brussels pp. 118–138. (IUCN)

Zampatti BP, Leigh SJ and Nicol JM (2011) Fish and aquatic macrophyte communities in the Chowilla Anabranch system, South Australia. A report on investigations from 2004-2007. South Australian Research and Development Institute (Aquatic Sciences), Adelaide. SARDI Publication Number F2010/000719-1. SARDI Report Series No. 525. 180 pp.

Zampatti, BP, Leigh, SJ, Nicol, JM (2008) Chowilla Icon Site - Fish Assemblage Condition Monitoring 2005-2008. South Australian Research and Development Institute (Aquatic Sciences), Adelaide. SARDI Publication No. F2008/000907-1. SARDI Research Report Series No. 319